

Contents lists available at ScienceDirect

# Nurse Education Today

journal homepage: www.elsevier.com/locate/nedt



## Review

*Keywords:* Simulation Clinical competence Quality improvement

Nurses Knowledge Skills Systematic review

# Simulation-based training for nurses: Systematic review and meta-analysis



# Pål A. Hegland<sup>\*</sup>, Hege Aarlie<sup>1</sup>, Hilde Strømme<sup>2</sup>, Gro Jamtvedt<sup>3</sup>

Western Norway University of Applied Sciences, Department of Health Studies, Norway – and – Centre of Evidence-Based Practice, Western Norway University of Applied Sciences, Norway

## ARTICLE INFO

# ABSTRACT

Background: Simulation-based training is a widespread strategy to improve health-care quality. However, its
effect on registered nurses has previously not been established in systematic reviews. The aim of this systematic
review is to evaluate effect of simulation-based training on nurses' skills and knowledge.
Methods: We searched CDSR, DARE, HTA, CENTRAL, CINAHL, MEDLINE, Embase, ERIC, and SveMed + for
randomised controlled trials (RCT) evaluating effect of simulation-based training among nurses. Searches were
completed in December 2016. Two reviewers independently screened abstracts and full-text, extracted data, and
assessed risk of bias. We compared simulation-based training to other learning strategies, high-fidelity
simulation to other simulation strategies, and different organisation of simulation training. Data were analysed
through meta-analysis and narrative syntheses. GRADE was used to assess the quality of evidence.
Results: Fifteen RCTs met the inclusion criteria. For the comparison of simulation-based training to other
learning strategies on nurses' skills, six studies in the meta-analysis showed a significant, but small effect in
favour of simulation (SMD $-1.09$ , CI $-1.72$ to $-0.47$ ). There was large heterogeneity (I <sup>2</sup> 85%). For the other
comparisons, there was large between-study variation in results. The quality of evidence for all comparisons was
graded as low.
Conclusion: The effect of simulation-based training varies substantially between studies. Our meta-analysis
showed a significant effect of simulation training compared to other learning strategies, but the quality of
evidence was low indicating uncertainty. Other comparisons showed inconsistency in results. Based on our
findings simulation training appears to be an effective strategy to improve nurses' skills, but further good-quality
RCTs with adequate sample sizes are needed.

## 1. Introduction

Healthcare services offer complex, and advanced treatment for patients. Therefore highly competent and skilled healthcare providers are needed to secure patient safety (Grol et al., 2008). Studies show that errors in healthcare are a risk for patient safety that in many cases can be prevented (Patel et al., 2015). Patient safety, and quality improvement are therefore important issues in today's society (Institute for Healthcare Improvement, 2015). There are several tools for quality improvement such as evidence-based guidelines, or clinical audits (Ivers et al., 2012; NICE, 2014). Another strategy used to improve performance among healthcare workers, and students, is simulationbased training.

Simulation-based training is practising realistic scenarios using a specialized manikin, computer software, or humans playing the role as

\* Corresponding author.

http://dx.doi.org/10.1016/j.nedt.2017.04.004

patient (Society for Simulation in Healthcare, 2014; The International Nursing Association for Clinical Simulation and Learning, 2013). The setting can be high-fidelity, where manikins and equipment are advanced, also called technology-enhanced simulation. It can also be low-fidelity where the equipment is less advanced (Healthy Simulation, 2014; Salas et al., 2013). The most specialized manikins today simulate the physiology of humans with pulse, blood pressure, and secretion of sweat and tears. The facilitator has the ability to regulate the parameters according to the actions initiated by the health workers, using specialized computer software (Healthy Simulation, 2014).

Previously published systematic reviews on simulation-based training for students in health-profession education, showed large effects on students' knowledge and skills, and moderate effects on patient-related outcomes (Cant and Cooper, 2010; Cook et al., 2011). Simulation-based training for critical care nurses in continuing education programmes,

E-mail address: pal.a.hegland@hotmail.com (P.A. Hegland).

<sup>&</sup>lt;sup>1</sup> Second reviewer. Western Norway University of Applied Sciences, Bergen, Norway.

<sup>&</sup>lt;sup>2</sup> Librarian, Norwegian Institute of Public Health, Oslo, Norway.

<sup>&</sup>lt;sup>3</sup> Oslo and Akershus University College of Applied Sciences, Norway.

Received 14 June 2016; Received in revised form 28 February 2017; Accepted 7 April 2017 0260-6917/ @ 2017 Elsevier Ltd. All rights reserved.

can improve adherence to recommendations about safe medication (Jansson et al., 2012). Further technology-enhanced simulation in emergency medicine seems to have effect on several outcomes (Ilgen et al., 2013). In addition, a qualitative study among midwifery students showed that simulation created links between theory and practice, and provided a safe learning environment (Lendahls and Oscarsson, 2017).

One systematic review that summarized evidence for graduated nurses separately found only one cohort study. Since this learning strategy is widely used for nurses, it is relevant to evaluate its effect. The aim of this systematic review is therefore to summarize the effect of simulation-based training on nurses' knowledge and skills.

# 2. Methods

#### 2.1. Inclusion Criteria

To be considered relevant for inclusion in the systematic review, the studies had to be randomised controlled trials (RCT) evaluating the effect of simulation-based training for graduated nurses, or graduated nurses in continuing education. Skills and/or knowledge had to be the primary outcomes in the trials. The studies were eligible for inclusion if they were written in English, German, Norwegian, Swedish, or Danish.

## 2.2. Comparisons

Relevant comparisons for the systematic review were simulationbased training to other learning strategies, different simulation strategies compared to each other, or different organisation of the simulation training.

#### 2.3. Identification of Studies

Systematic searches were performed in The Cochrane Database of Systematic Reviews (Wiley), Database of Abstracts of Reviews of Effects (CRD), Health Technology Assessment Database (CRD), Cochrane Central Register of Controlled Trials (Wiley), CINAHL (EBSCO), MEDLINE (OVID), Embase (OVID), ERIC (EBSCO), and SveMed+. Searches were performed 5 September 2014, with an update search 15 December 2016. Search strategies were reviewed by an experienced research librarian (Sampson et al., 2009). Search terms included 'simulation', 'technology-enhanced simulation', 'computer-based simulation', 'nurs\*', 'skills', 'knowledge' among others (complete list in Appendix E). No limitations pertaining to language, publication year, or study design were applied. An example of a complete search strategy is presented in Appendix A, and complete search strategies are available upon request. Hand searches were performed in the journals Clinical Simulation in Nursing, and Simulation in Healthcare for the years 2013 to December 2016 as they were indexed in MEDLINE until January 2013 at the time of the primary search. Previously identified systematic reviews and primary studies were screened for relevant references. Experts in the field were contacted for additional published or unpublished research. Finally Clinical Trials (ClinicalTrails.gov, 2014) were searched with the text word 'simulation', to identify unpublished or ongoing studies.

## 2.4. Screening and Selection of Studies

Two review authors screened all titles and abstracts independently. The selection process was piloted by reading the first 50 titles and abstracts to calibrate understanding of inclusion and exclusion criteria (Higgins and Deeks, 2011, Ch. 7). We obtained full-text articles of all studies that did not clearly meet the exclusion criteria. The same two reviewers read all full-text articles for final inclusion. Disagreements in all stages were solved by discussion until consensus was reached (Higgins and Deeks, 2011, Ch. 7).

#### 2.5. Data Extraction

A pre-defined data-extraction form was developed. Data from the included studies were extracted by one person, and quality checked by a second person. We extracted the following data: author name, publication year, number of participants, interventions and comparisons, outcomes, country, and effect measures.

# 2.6. Assessing Risk of Bias and Grading the Evidence

The Cochrane Collaboration's Risk of Bias Tool (Higgins et al., 2011, Ch. 8.5), was used to evaluate risk of bias in included studies. We used the Guideline Development Tool (GRADE Working Group, 2012; Guyatt et al., 2011) to assess quality of the evidence for the following comparisons: Simulation-based training versus other learning strategies, high-fidelity simulation versus other simulation strategy, and different organisation of simulation training. The grading was made per comparison for each outcome, and was assessed as high, moderate, low, or very low quality (Guyatt et al., 2008).

#### 2.7. Data Synthesis

We planned to do a quantitative synthesis, by conducting metaanalyses when there was low clinical diversity in the studies (Deeks et al., 2011, Ch. 9). We also planned narrative syntheses, if metaanalyses were not possible to conduct. The statistical data were entered to Review Manager 5.3 (The Nordic Cochrane Centre, 2014).

For continuous measures we calculated Standardized Mean Difference (Inverse Variance, random effects model), and 95% confidence interval (CI), and for dichotomous measures we calculated Risk Ratio with 95% CI (Mantel-Haenszel, random effects model) (Deeks et al., 2011, Ch. 9).

In the meta-analysis, between-study consistency (heterogeneity) was calculated with  $I^2$  statistics, which estimates the percentage of the variability not due to chance. An  $I^2$  value > 50% indicates substantial heterogeneity. A *p*-value was also calculated, and p <sup><</sup> 0.05 indicates significant between-study heterogeneity (Deeks et al., 2011, Ch. 9).

#### 3. Results

#### 3.1. Identification of Studies and Study Selection

Fourteen-hundred and seventy-five potentially relevant studies were identified through the database searches, hand searching, and screening of reference lists. After screening by two reviewers independently as described in the methods section, fifty-eight articles were selected for full-text review. Fifteen studies met the inclusion criteria, and were included in this systematic review, see Fig. A screening and selection process. Excluded studies are presented in Appendix B.

# 3.2. Study Characteristics

The fifteen included studies were published between 2005 and 2016, three of which before 2010. Nine studies were conducted in the USA (Arnold et al., 2013; Corbridge et al., 2010; Hebbar et al., 2015; Johnson et al., 2012; Keleekai et al., 2016; Maneval et al., 2012; Rutherford-Hemming et al., 2016; Schneider et al., 2006; Weiner et al., 2011), one in Australia (Cioffi et al., 2005), two in Belgium (De Regge et al., 2008; Monsieurs et al., 2012), one in Finland (Jansson et al., 2016), one in Singapore (Liaw et al., 2015), and one in Norway (Simonsen et al., 2014). The studies had enrolled a total of 852 registered nurses. Twelve studies were conducted in hospitals (Arnold et al., 2013; De Regge et al., 2008; Hebbar et al., 2015; Jansson et al., 2016; Keleekai et al., 2016; Liaw et al., 2015; Maneval et al., 2012; Monsieurs et al., 2012; Rutherford-Hemming et al., 2016; Schneider

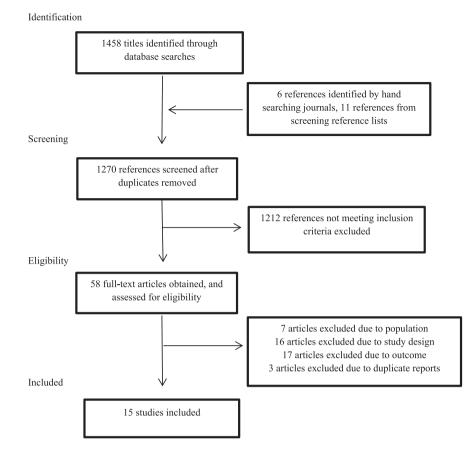


Fig. A. Flow-chart screening and inclusion of studies.

et al., 2006; Simonsen et al., 2014; Weiner et al., 2011), whereas one study was in a military training programme (Johnson et al., 2012). Five studies had enrolled nurses in specialized wards (Arnold et al., 2013; Hebbar et al., 2015; Jansson et al., 2016; Rutherford-Hemming et al., 2016; Weiner et al., 2011), and three had enrolled anaesthesia-, midwifery, or advanced practice nursing students (Cioffi et al., 2005; Corbridge et al., 2010; Johnson et al., 2012). The final seven had enrolled regular nurses (De Regge et al., 2008; Keleekai et al., 2016; Liaw et al., 2015; Maneval et al., 2012; Monsieurs et al., 2012; Schneider et al., 2006; Simonsen et al., 2014). Nine trials compared simulation-based training to other learning strategies (Cioffi et al., 2005; Corbridge et al., 2010; Hebbar et al., 2015; Johnson et al., 2012; Keleekai et al., 2016; Liaw et al., 2015; Maneval et al., 2012; Rutherford-Hemming et al., 2016; Weiner et al., 2011), and two studies compared high-fidelity simulation to other simulation strategies like computer-based, or low-fidelity (Arnold et al., 2013; Johnson et al., 2012). Two studies compared interactive e-learning simulation to other learning strategies (Schneider et al., 2006; Simonsen et al., 2014). Finally, three studies compared alternative organisation of simulationbased training (De Regge et al., 2008; Jansson et al., 2016; Monsieurs et al., 2012). Manikins were used for training in eleven studies (Arnold et al., 2013; Corbridge et al., 2010; De Regge et al., 2008; Hebbar et al., 2015; Jansson et al., 2016; Johnson et al., 2012; Keleekai et al., 2016; Liaw et al., 2015; Maneval et al., 2012; Monsieurs et al., 2012; Weiner et al., 2011). Two studies used a fellow participant playing the role as patient (Cioffi et al., 2005; Rutherford-Hemming et al., 2016). Skills were evaluated in twelve trials (Arnold et al., 2013; Cioffi et al., 2005; De Regge et al., 2008; Hebbar et al., 2015; Jansson et al., 2016; Johnson et al., 2012; Keleekai et al., 2016; Liaw et al., 2015; Monsieurs et al., 2012; Rutherford-Hemming et al., 2016; Schneider et al., 2006; Weiner et al., 2011), whereas nine trials evaluated knowledge (Arnold et al., 2013; Cioffi et al., 2005; Corbridge et al., 2010; Jansson et al., 2016;

Keleekai et al., 2016; Maneval et al., 2012; Rutherford-Hemming et al., 2016; Simonsen et al., 2014; Weiner et al., 2011). Characteristics of the included studies are presented in Table A.

## 3.3. Risk of Bias (RoB) in Included Studies

Risk of bias assessment is presented in Fig. B. The risk of bias in the included studies was overall unclear to high due to issues with allocation concealment, blinding, and incomplete outcome data. Three studies (Arnold et al., 2013; Hebbar et al., 2015; Monsieurs et al., 2012) were assessed to have an overall high risk of bias, eight studies (Cioffi et al., 2005; Corbridge et al., 2010; De Regge et al., 2008; Jansson et al., 2016; Johnson et al., 2012; Keleekai et al., 2016; Rutherford-Hemming et al., 2016; Liaw et al., 2015) were assessed to have an unclear risk, and only four studies (Maneval et al., 2012; Simonsen et al., 2014; Schneider et al., 2006; Weiner et al., 2011) to have an overall low risk of bias.

The quality of evidence for simulation-based training versus other learning strategies, high-fidelity simulation versus other simulation strategy, and different organisation of simulation-based training was assessed as low for both outcomes. The grading of documentation is presented in Appendices C.1–C.3 GRADE Evidence profiles or Summary of findings tables.

#### 3.4. Simulation-based Training versus Other Learning Strategies

Six studies were eligible for meta-analysis on this comparison for nurses' skills (Cioffi et al., 2005; Hebbar et al., 2015; Johnson et al., 2012; Keleekai et al., 2016; Rutherford-Hemming et al., 2016; Weiner et al., 2011), see Fig. C. Summary of findings are presented in Table B. All six studies measured effect with predefined scoring-sheets, unique to the individual study. Cioffi et al. (2005) found a 7-point difference on

Author; year, country	Participants, setting, design	Intervention	Comparison	Outcome measures
Arnold et al. (2013) USA	28 Graduated nurses. A critical care orientation programme in a large hospital. RCT	Didactic instructions for emergency response followed by a 3.5 h full-scale (high-fidelity) simulation in a simulation centre designed as an intensive care unit, with a specialized manikin.	Low fidelity emergency response training 3.5 h session for one group, and a 3.5 h computer-based simulation training for the second control group.	Skills assessed in a simulation centre using a 12 item tool called ERPT two weeks post intervention. Knowledge measured with a 12 item written exam one week after the simulation session.
Cioffi et al. (2005) Australia	36 midwifery students. In a midwifery education at university level. RCT	Two low-fidelity simulation sessions using fellow student playing role as patient, followed by a critical reflection of the decision-making process.	Lectures as usual.	Skills and knowledge measured by a self-developed master sheet assessing the participants' performance.
Corbridge et al. (2010) USA	20 advanced practice nursing students	High-fidelity simulation participating in intubation, and adjusting ventilator settings.	Online Power-Point presentation.	Knowledge measured by a 12-iten multiple-choice test.
De Regge et al. (2008) Belgium	103 registered nurses from non- critical care hospital wards. RCT	Basic life support training with one instructor to one trainee (IT), session lasting 30 min.	Basic life support training with one instructor to six trainees (GT), session lasting 30 min.	Skills measured by data from the manikin immediately after and ten months after simulation training.
Hebbar et al. (2015) USA	76 registered nurses in a Paediatric Intensive-care Unit.	Low-fidelity simulation using a simple manikin to train procedures with a central venous line every three, six and	No simulation strategy, didactic training followed by test and observation of dressing-change	Skills measured by a 17-point CVL dressing change checklist utilized locally. Measured before and at three, six
Jansson et al., 2016	RCT 17 critical care nurses in an	twelve months with an instructor. High-fidelity simulation with a 20 min instruction, followed	annually. Attended the same high-fidelity simulation	and twelve months post intervention. Measurement at baseline and after three months in a
Finland	intensive care ward. RCT	by a 10 min simulation session locuising on admenting to a ventilator- bundle in intubated patients. Experimental group received verbal feedback and participated in a 60 min structured debriefing.	tranning, without the Verbai reedback and structured debriefing.	simulated setting, and 24 montus post-intervention in a real clinical setting. Skills measured by an 86-item Ventilator Bundle Observation Schedule with a scale ranging 0–60 points. Knowledge measured with a 49 item Ventilator Bundle Ouestionnaire, ransfing from 0 to 37 points.
Johnson et al., 2012 USA	49 anaesthesia students in a military nursing simulation centre. RCT	Group one trained high-fidelity simulation with an advanced manikin. Three scenarios, 30 min of lengths. The other group watched a CD-ROM containing a Power- Point presentation covering three types of combat injuries.	Control group receiving no simulation strategy, but lectures as usual.	Skills measured by a 120 criteria CP instrument relative to the care of patients with battlefield injuries. Tested pre- and 1 month post-intervention.
Keleekai et al., 2016 USA	59 registered nurses at surgical units in a non-university teaching hospital. RCT	Online learning course followed by 8 h simulation-based live course teaching peripheral intravenous catheter insertion (PIVC)	Standard teaching of PIVC. After completion of test at time 2, control group attended intervention	Skills and knowledge measured pre- and post-intervention, and after group-crossover. Skills measured with PIVC insertion skills checklist, a 28 item checklist, Knowledge measured with PIVC insertion knowledge checklist, a 14 item. 22-boint tool.
Liaw et al., 2015 Singapore	67 registered nurses with less than five years' experience working in different hospital wards. RCT	High-fidelity simulation scenario as a pre-test where the participant should assess and manage a deteriorating patient. Simulation session lasted for 15 min. Immediately after, they independently undertook a 3 h web-based simulation.	Attended the same high-fidelity scenario pre-test, without the web-based simulation.	Skills measured pre- and one week post-intervention in the simulation laboratory. The session was video-recorded and the researchers evaluated using a Rescuing a Patient in Deterioration Situations tool, an 18-item tool, ranging from 0 to 45 points.
Maneval et al., 2012 USA	26 new graduate nurses, in a hospital setting in non-specialized wards. RCT	Standard orientation programme plus six high-fidelity patient simulation experiences with the Laerdal Sim-Man <sup><math>\bullet</math></sup> .	Standard orientation programme.	Knowledge measured with The health sciences reasoning test, a 33-item multiple-choice test.
Monsieurs et al., 2012 Belgium	90 registered nurses, in a hospital setting. RCT	Self-learning training (SL) watching a short video and training with Resusci Anne Skills Station (Laerdal, Norway) installed in a small room and available 24/7.	Instructor lead training (II) traditional basic life- support course with a certified BLS instructor. Group of six participants, and duration of session 120 min.	Skills measured with data gathered from the manikin.
Rutherford-Hemming et al., 2016 USA	64 registered nurses in post-partum or birthing center in hospital. RCT	Low-fidelity simulation with actors trained as standardized patients.	Online self-study module with Power-Pint slides containing pictures	Skills measured with The Performance Observation Measurement Tool, a 14-item instrument. Knowledge measured with Neurologic Knowledge Assessment, a 12- item tool
Schneider et al., 2006 USA	30 registered nurses in medical or surgical hospital units. RCT	Interactive CD-room titled "basic medication administration"	No additional training	Skills observed trough observation of medication errors in the ward
Simonsen et al., 2014	141 nurses from hospitals and	2-day self-directed interactive internet-based e-learning	1-day conventional classroom, and 1-day self-study	Knowledge measured with MCQ test in drug-dose

9

1-day conventional classroom, and 1-day self-study Knowledge measured with MCQ test in drug-dose *(continued on next page)* 

~
~
÷
÷
0
0
5
_
-
<.
<b>d</b> )
-
<u></u>
E C

Outcome measures	calculation, 14 questions	Skills measured by data from manikin and knowledge measured by written tests.
Comparison		Traditional classroom training, 6 h of lectures and instructor-directed skill stations.
Intervention	course on medication administration	Self-directed with textbook and access to simulation room before a 90 min. Simulation session with instructor.
uthor; year, country Participants, setting, design	primary care. RCT	46 registered nurses, working in a postpartum ward RCT
Author; year, country	Norway	Weiner et al., 2011 USA

an ungraded scale on skills for data collection segments. Hebbar et al. (2015) found a 2.6-point difference on a 7-point scale. Johnson et al. (2012) had a 47.77-point difference on a 107-point scale, Keleekai et al. (2016) found a 9.7-point difference, Rutherford-Hemming et al. (2016) found 18.6-point difference on a scale 0–100, and Weiner et al. (2011) found no difference between the groups, with only one point in difference. We pooled the results in a random effects meta-analysis, and found a standardized mean difference (SMD) – 1.09 (CI – 1.72 to – 0.47). The pooled effect size for these studies shows a significant, but possibly small effect in favour of simulation. Further, the heterogeneity between the studies is high with I<sup>2</sup> 85%, and p < 0.00001, indicating uncertainty with the results.

Further, the meta-analysis on computer-based simulation to other learning strategies (Fig. C) showed SMD -1.06 (CI -1.50 to -0.62), which is a significant effect in favour computer-based simulation. Johnson et al. (2012) found a 7.33 point difference, Liaw et al. (2015) found an 8.25-point difference on a 45-point scale, and Schneider et al. (2006) found a 6.45-point difference, all in favour of intervention group.

Our analysis shows a positive effect of simulation-based training compared to other learning strategies on nurses' skills, with a *p*-value < 0.0007 in the meta-analysis. On the other hand, the grading of the evidence showed low quality on this comparison, and our confidence in these finding is therefore limited.

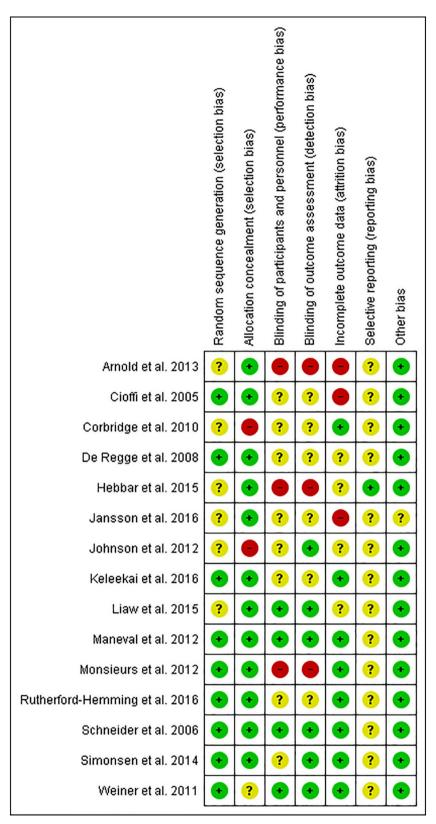
Six studies evaluated effect of simulation on nurses' knowledge, all measured by tests, see Appendix D Forest Plot 1, and summary of findings Table B. The population varied from newly educated nurses, to specialized nurses. Because of that, we assessed clinical diversity between the studies to be too significant to pool the total effect sizes. Cioffi et al. (2005) found a 2-point difference on an ungraded scale in favour of simulation training. Corbridge et al. (2010) found a 0.1-point difference in a 5-point scale in favour of simulation. Keleekai et al. (2016) found a 3.5-point difference on a 22-point scale in favour of simulation. Rutherford-Hemming et al. (2016) found a 1.3-point difference in favour of simulation. Weiner et al. (2011) found a 1.8point difference on a 55-point scale in favour of intervention, and finally Maneval et al. (2012) found a 0.39-point difference on a 33point scale. Only Keleekai et al. (2016) found a significant difference in favour of intervention (SMD - 1.68 (CI - 2.28 to - 1.08)). None of the remaining studies showed a significant difference between groups as they have broad confidence interval that cross over the line of no effect. The grading of evidence shows low quality, which makes our confidence in the results of this analysis low.

One study compared computer-based simulation to classroom teaching on outcome knowledge. Simonsen et al. (2014) found a non-significant difference in knowledge scores between groups. These findings are therefore not conclusive.

#### 3.5. High-Fidelity Simulation versus Other Simulation Strategies

Two studies compared high-fidelity simulation to other simulation strategies on nurses' skills. However Arnold et al. (2013) did not report results due to missing data from one group. The analysis is therefore based on one study (Johnson et al., 2012) comparing high-fidelity simulation to CD-ROM. Johnson et al. (2012) found a 40.44-point difference on a 107-point scale in favour the high-fidelity group. These results are statistically significant with p < 0.0001 and SMD - 2.42 (CI - 3.35 to - 1.49). However, the evidence was graded low quality on this comparison, and we cannot draw any conclusions from this one study with relatively few participants. Summary of findings are presented in Table C.

One study had made this comparison on nurses' knowledge. Arnold et al. (2013) made three comparisons. For the comparison high-fidelity simulation versus low-fidelity simulation, they found a SMD - 1.01 (CI - 1.98 to - 0.04). The results are statistically significant in favour of high-fidelity simulation. However, the results are uncertain due to a



Nurse Education Today 54 (2017) 6–20

Fig. B. Risk of Bias in included studies.

broad CI close up to the zero-effect line. The comparison high-fidelity simulation versus computer-based simulation shows a SMD 0.45 (-0.46 to 1.37). The results are in favour of the computer-based group, however not statistically significant. Finally low-fidelity simulation versus computer-based simulation found a SMD 1.38 (CI 0.32 to 2.43), and results statistically in favour of computer-based simulation.

See Appendix D Forest Plot 2.

The results indicate that computer-based simulation might be more effective for improving nurses' knowledge when compared to both high-, and low-fidelity simulation. Further, high-fidelity simulation might be superior to low-fidelity simulation. However, the quality of evidence is low, and our confidence in these results is therefore sparse,

	Simula	tion train	ning	Other learning strategies		Std. Mean Difference		Std. Mean Difference			
Study or Subgroup	Mean	SD	Total	Mean	SD	Total	Weight	IV, Random, 95% CI	IV, Random, 95% CI		
1.1.1 Realistic simulation training	1										
Cioffi et al. 2005	-69	9	18	-62	14	18	16.4%	-0.58 [-1.25, 0.09]			
Hebbar et al. 2015	-15.8	1.1	39	-13.2	2.1	40	17.8%	-1.53 [-2.03, -1.03]			
Johnson et al. 2012	-89.84	18.7	19	-42.02	9.1	16	13.2%	-3.09 [-4.11, -2.08]			
Keleekai et al. 2016	-77	21	30	-67.3	16.4	29	17.7%	-0.51 [-1.03, 0.01]			
Rutherford-Hemming et al. 2016	-46.1	17.6	35	-27.5	15.9	29	17.6%	-1.09 [-1.62, -0.56]			
Weiner et al. 2011	-24.5	3.6	23	-23.8	3.1	23	17.2%	-0.20 [-0.78, 0.37]			
Subtotal (95% CI)			164			155	100.0%	-1.09 [-1.72, -0.47]	•		
Heterogeneity: Tau <sup>2</sup> = 0.51; Chi <sup>2</sup> = 32.71, df = 5 (P < 0.00001); I <sup>2</sup> = 85%											
Test for overall effect: Z = 3.41 (P =	Test for overall effect: Z = 3.41 (P = 0.0007)										
4.4.2 Computer based simulation											
1.1.2 Computer-based simulation											
Johnson et al. 2012	-49.4	12.2	14	-42.07	9.1	16	28.2%	-0.67 [-1.41, 0.07]			
Liaw et al. 2015	-38.66	6.35	35	-30.41	5.31	32	45.4%	-1.39 [-1.92, -0.85]			
Schneider et al. 2006	10.4	7.98	15	16.85	5.27	14	26.4%	-0.92 [-1.69, -0.15]			
Subtotal (95% CI)			64			62	100.0%	-1.06 [-1.50, -0.62]	<b>•</b>		
Heterogeneity: Tau <sup>2</sup> = 0.04; Chi <sup>2</sup> =			27); l² =	23%							
Test for overall effect: Z = 4.73 (P <	0.00001)										
									-4 -2 0 2 4		
-									Favours [Simulation] Favours [Other strategy]		
Test for subgroup differences: Chi	*= 0.01, d	t= 1 (P =	0.93), I	*= 0%							

Fig. C. Meta-analysis simulation-based training versus other learning strategies, outcome skills.

## see Table C.

# 3.6. Comparing Different Organisation of Simulation

Three studies compared different organisation of simulation training on nurses' skills (De Regge et al., 2008; Jansson et al., 2016; Monsieurs et al., 2012), whereas one had made this comparison on knowledge (Jansson et al., 2016). Summary of findings for this comparison are presented in Table D. De Regge et al. (2008) compared basic life-support training with one participant to one instructor in the intervention group, and six participants to one instructor in the control. For number of ventilations with correct volume, De Regge et al. (2008) found Median 4 with an inter-quartile range 0–7 in the intervention group, and Median 5 and an inter-quartile range 1–7 in the control group. For number of compressions with correct depth they found Median 59 with inter-quartile range 9–89 for the intervention group, and Median 33 and inter-quartile range 8–82 in the control group. The effect estimates in this study are highly imprecise with results in favour of the intervention in one skill measure, and in favour of control in the other skill measure.

#### Table B

Summary of findings effect of simulation-based training compared to other learning strategies.

Outcome	Results		Effect sizes (95% CI)	Number of studies (participants)	Quality of evidence (GRADE)		
	Intervention (I) Control (C)						
Skills	Mean 69 (SD 9)	Mean 62 (SD 14)	Realistic simulation	6 (319)	$\oplus \oplus \bigcirc \bigcirc$		
	Mean 15.8 (SD 1.1)	Mean 13.2 (SD 2.1)	SMD - 1.09		LOW <sup>1,2,3,4</sup>		
	Mean 89.84 (SD 18.7)	Mean 42.02 (SD 9.1)	(-1.72 to -0.47)				
	Mean 77 (SD 21)	Mean 67.3 (SD 16.4)					
	Mean 46.1 (SD 17.6)	Mean 27.5 (SD 15.9)					
	Mean 24.5 (SD 3.6)	Mean 23.8 (SD 3.1)					
	Mean 49.4 (SD 12.2)	Mean 42.07 (SD 9.1)	Computer-based	3 (126)	$\bigoplus \bigcirc \bigcirc$ LOW <sup>3,5</sup>		
	Mean 38.66 (SD 6.35)	Mean 30.41 (SD 5.31)	SMD - 1.06				
	Mean 10.4 (SD 7.98)	Mean 16.85 (SD 5.27)	(-1.50  to  -0.62)				
Knowledge	Mean 12 (SD 9)	Mean 14 (SD 12)	SMD - 0.18	6 (251)	$\oplus \oplus \bigcirc \bigcirc$		
Ū			(CI – 0.84 to 0.47)		LOW <sup>5,6,7</sup>		
	Mean 9.2 (SD 1.3)	Mean 9.1 (SD 1.7)	SMD - 0.06				
			(CI – 0.94 to 0.81)				
	Mean 17.4 (SD 1.9)	Mean 13.9 (SD 2.2)	SMD - 1.68				
			(CI - 2.28  to  -1.08)				
	Mean 51.5 (SD 4)	Mean 49.8 (SD 3.1)	SMD - 0.46				
			(CI - 1.24  to  0.32)				
	Mean 67.7 (SD 15.9)	Mean 66.4 (SD 16)	SMD = 0.08				
			(CI - 0.57  to  0.41)				
	Mean 22.08 (SD 2.84)	Mean 21.69 (2.25)	SMD = 0.15				
			(CI - 0.73  to  0.43)				

SD = Standard deviation, CI = Confidence Interval, SMD = Standardized Mean Difference.

GRADE Working Group grades of evidence

High quality: We are very confident that the true effect lies close to that of the estimate of the effect

Moderate quality: We are moderately confident in the effect estimate: The true effect is likely to be close to the estimate of the effect, but there is a possibility that it is substantially different

Low quality: Our confidence in the effect estimate is limited: The true effect may be substantially different from the estimate of the effect

Very low quality: We have very little confidence in the effect estimate: The true effect is likely to be substantially different from the estimate of effect.

<sup>1</sup> One of the included studies had unclear risk of bias on randomisation.

<sup>3</sup> One of the included studies had high risk of bias, and two had unclear risk regarding incomplete outcome data.

<sup>4</sup> The results differ from significant to not significant.

<sup>5</sup> One of the studies had unclear risk of bias on allocation concealment.

<sup>6</sup> Four of the studies had unclear risk of bias on blinding

<sup>7</sup> One of the studies had high risk of bias due to no reported baseline characteristics.

 $<sup>^{2}</sup>$  Two of the included studies had high risk of bias, and one study had unclear risk regarding blinding.

#### Table C

Summary of findings effect of high-fidelity simulation compared to other simulation strategy.

Outcome	Results		Effect measure (95% CI)	Number of studies (Participants)	Quality of evidence (GRADE)
	Intervention (I)	Control (C)			
Skills	Mean 89.84 (SD 18.7)	Mean 89.84 (SD 18.7) Mean 49.4 (SD 12.2)		1 (46)	$\bigoplus \bigcirc \bigcirc LOW^{1,2,3,5}$
Knowledge	High-fidelity versus low Mean 76 (SD 8) High-fidelity versus com	Mean 67 (SD 9)	SMD - 1.01 (-1.98 to - 0.04) SMD 0.45	1 (26)	$\oplus \oplus \bigcirc \bigcirc$ LOW <sup>4,5</sup>
	High-fidelity versus computer-based Mean 76 (SD 8) Mean 80 (SD 9) Low-fidelity versus computer-based Mean 67 (SD 9) Mean 80 (SD 9)		(-0.46 to 1.37) SMD 1.38 (0.32 to 2.43)		

SD = Standard deviation, CI = Confidence Interval, SMD = Standardized Mean Difference.

GRADE Working Group grades of evidence

High quality: We are very confident that the true effect lies close to that of the estimate of the effect

Moderate quality: We are moderately confident in the effect estimate: The true effect is likely to be close to the estimate of the effect, but there is a possibility that it is substantially different

Low quality: Our confidence in the effect estimate is limited: The true effect may be substantially different from the estimate of the effect

Very low quality: We have very little confidence in the effect estimate: The true effect is likely to be substantially different from the estimate of effect.

<sup>1</sup> The study has high risk of bias on allocation concealment.

<sup>2</sup> The study has unclear risk of bias on blinding.

<sup>3</sup> One study has unclear risk of bias on incomplete outcome data.

<sup>4</sup> The study has high risk of bias on blinding and incomplete outcome data, and unclear risk of bias on allocation concealment.

<sup>5</sup> The study has unclear risk of bias on random sequence generation.

Monsieurs et al. (2012) have compared a self-learning station versus traditional basic life-support training. They have presented results for five skills, and reported the results as dichotomous outcomes. We present these results in Appendix D Forest Plot 3. The Risk Ratio varies from 0.52 in one skills-measure to 1.14 in another. Also for this study, the results are highly inconsistent with results in favour of both intervention, and control group.

Jansson et al. (2016) compared feedback and debriefing, versus no

feedback or debriefing in high-fidelity simulation. They found no differences between intervention and control group on neither skills nor knowledge, even though there is a small trend towards effect of feedback and debriefing. See Appendix D, Forest Plot 4.

Because of a high degree of inconsistency in the results, we cannot draw any overall clear conclusions based on the current studies. This is also due to low quality of the evidence.

#### Table D

Summary of findings effect of different organisation of simulation training.

Outcome	Results		Effect measure (95% CI)	Number of studies (Participants)	Quality of evidence (GRADE)
	Intervention (I)	Control (C)			
Skills	Ventilations with corre	ct volume		3 (210)	$\bigoplus \bigcirc \bigcirc LOW^{1,2,3,4}$
	Median 4 (0-7)	Median 5 (1–7)			
	Compressions with correct depthMedian 59 (9–86)Median 33 (8–82)Mean compression depth 38–51 mmEvents 13/45Events 25/45				
			RR 0.52		
			(0.31 to 0.88)		
	Mean compression dept	th over 38 mm	RR 0.63		
	Events 17/45	Events 27/45	(0.40 to 0.98)		
	Mean compression rate	80–120 pr. Min	RR 0.94		
	Events 29/45	Events 31/45	(0.70 to 1.25)		
	Ventilation volume 400	–1000 ml	RR 1.14		
	Events 24/45	Events 21/45	(0.75 to 1.73)		
	Any incomplete release	≥ 5mm	RR 1.10		
	Events 23/45	Events 21/45	(0.72 to 1.67)		
	Mean 35.27 (SD 14)	Mean 35,2 (SD 9)	SMD - 0.01		
			(-1.06 to 1.05)		
Knowledge	Mean 23.6 (SD 12)	Mean 21.2 (SD 12)	SMD - 0.19	1 (17)	$\bigoplus \bigcirc \bigcirc$ LOW <sup>1,3,5,6</sup>
U			(-1.26 to 0.89)		

SD = Standard deviation, CI = Confidence Interval, RR = Risk Ratio.

GRADE Working Group grades of evidence.

High quality: We are very confident that the true effect lies close to that of the estimate of the effect.

<sup>1</sup> The study has unclear risk of bias on blinding.

Moderate quality: We are moderately confident in the effect estimate: The true effect is likely to be close to the estimate of the effect, but there is a possibility that it is substantially different.

Low quality: Our confidence in the effect estimate is limited: The true effect may be substantially different from the estimate of the effect.

Very low quality: We have very little confidence in the effect estimate: The true effect is likely to be substantially different from the estimate of effect.

<sup>&</sup>lt;sup>2</sup> The study has unclear risk of bias on incomplete outcome data.

<sup>&</sup>lt;sup>3</sup> The study has unclear risk of bias on selective reporting.

<sup>&</sup>lt;sup>4</sup> The results of the study are not conclusive because they are in favour of both the experimental and control group. The results are not significant.

<sup>&</sup>lt;sup>5</sup> The study has unclear risk of bias on allocation concealment.

<sup>&</sup>lt;sup>6</sup> The study has unclear risk of bias due to high drop-out.

#### 4. Discussion

Based on our findings in this systematic review of fifteen included studies, simulation-based training seems to be effective in improving nurses' skills when compared to other learning strategies. However, there is uncertainty to these results due to weak documentation. For the other comparisons, we cannot draw any conclusions for registered nurses. The meta-analysis did show a significant but possibly small effect of simulationbased training compared to other learning strategies. This small effect could be due to only six eligible studies with small sample-sizes in the analysis. Further, the grading of evidence showed low quality, which means that we have limited confidence in these findings. In the sub-group analysis on computer-based simulation versus other learning strategies on outcome knowledge, we also found a significant effect in favour of simulation, and less statistical heterogeneity (I<sup>2</sup> 23%). However, this analysis was also graded as low quality of evidence. For the other comparisons, several of the included studies present results in favour of simulation, but there is inconsistency in results between studies. Only three studies (Hebbar et al., 2015; Johnson et al., 2012; Rutherford-Hemming et al., 2016) showed a significant effect of high-fidelity simulation compared to other learning strategies on nurses' skills. Further, there seems to be a trend towards computer-based simulation as the most effective strategy on nurses' knowledge when compared to other simulation strategies, but the results are uncertain and not definitive. The quality of evidence is graded low on these comparisons as well. In our opinion, the lack of conclusive results in, and between the studies may be a result of small sample-sizes in most of the studies, as well as weakness in design for several of the trials.

In our first meta-analysis, there was large statistical heterogeneity with  $I^2$  85%. We could not find any clinical diversity between the studies, nor any major differences in the risk of bias of the studies that could explain the differences in results. The total number of participants is also approximately the same. The study of Johnson et al. (2012) showed a larger effect on nurses' skills than the other studies. We chose to do two sub-group analyses due to differences in simulation strategy.

One reason the results of Johnson et al. (2012) differs from the other studies, could be the motivation of the participants for this learning strategy. The nurses who are about to work in a war setting might to a greater extent acknowledge the need of training on realistic situations. The situations they are about to face is substantially different from what they have met in their previous practice, and of a kind they will not meet in a secure hospital setting in the USA. This could make them more motivated to train with simulation, to be prepared for the situations they are faced with in a war. However this is only our assumption, and there could be other reasons for the results.

Simulation-based training is one of the strategies used to improve quality in healthcare. However, simulation-based training may not be the best strategy for implementing a new guideline, or government directives. Then workshops or clinical audits are frequently used strategies to increase health-workers adherence to the guidelines. These strategies have shown small to moderate effect when used alone (Forsetlund et al., 2009; Ivers et al., 2012). However, evidence show that the strategies used in quality improvement should be tailored to the context where they are implemented (Baker et al., 2015). In our opinion quality improvement in healthcare need several approaches to be successful, depending on what area to be improved. Simulationbased training is in our view most feasible for practical issues, whereas implementation of, for example, guidelines should use other approaches. However, simulation-based training could be a part of a tailored implementation strategy, for example in combination with printed educational material (Giguère et al., 2012).

The inclusion criteria in this systematic review were relatively narrow, which may have contributed to our findings of non-conclusive results. If a broader range of study-designs and a wider population had been considered eligible, we would have included more studies to synthesize. On the other hand, we chose the narrow criteria to make a highly focused review. This systematic review has a thorough literature search, reviewed by an experienced librarian. In phases of the process that are critical, we have been two review authors screening, and selecting independently. We are therefore confident that all relevant studies have been identified, and included in the review. We have not contacted any of the authors of the primary studies for additional information. Our analyses were based solely on information found in the articles. This might have influenced the risk of bias assessment and grading of evidence, since the authors could have contributed additional information. However, we made his choice, because all studies then were considered equally in terms of available information. Further, we only have two outcomes in this review. It could have been relevant to evaluate patient outcomes, and economic implications of simulation-based training as well.

The other systematic reviews we identified included the same comparisons and outcomes as our review. The sources searched in the other reviews were to a great extent the same as the ones we searched. The other reviews identified more references than we did from their searches, but this could be due to our relatively restricted population of registered nurses. Some of the reviews had searched for unpublished literature in databases designed for such studies. We only searched for protocols of unpublished studies in Clinical Trials. Further, we have assessed risk of bias using Cochrane's RoB-tool, whereas the other reviews have used different tools. However, we find that the tools are comparable. We have not found that the other reviews have graded the quality of evidence using GRADE.

Further, the results from the other systematic reviews we identified differ from ours, in the sense that they have found a large significant effect of simulation training (Cook et al., 2011; Ilgen et al., 2013), whereas we found a possibly small effect. This difference could be due to the fact that we only included RCTs. Finally, we have identified, and included RCTs not included in the other reviews.

Simulation-based training is rather resource demanding, and the equipment needed for high-fidelity simulation is expensive. Therefore, an evaluation of the use and effectiveness of this intervention is important. Based on the trends in this review, and the positive effect of simulation-based training for students shown in other systematic reviews, we assume that further RCTs of good quality might conclude that simulation-based training is an effective learning-strategy for nurses. Based on our experience with simulation this is the case. However, our findings in this review are not conclusive, and we cannot claim that simulation-based training is effective on nurses' skills and knowledge.

Further studies should use RCT-designs, and they should aim to include larger sample sizes of registered nurses. The researchers should also strictly follow the rules of the RCT-design when conducting the trial, in particular when it comes to allocation concealment, and blinding of the personnel analysing the results. The purpose of these studies should be to establish whether simulation-based training for nurses is an effective learning strategy on nurses' skills and knowledge. When this is established, different simulation strategies should be compared to each other to establish which strategy or organisation is the most effective.

# 5. Conclusion

Based on the findings in this systematic review no clear conclusions can be drawn. The methodical quality of the included studies varies too much, and the inconsistencies in results are significant. For the comparison simulation-based training versus other learning strategies, effect measure is statistically significant, but the results are uncertain due to heterogeneity. For the other comparisons, the results are not conclusive. The quality of the evidence was also graded low for all comparisons. In our opinion, the effect of simulation-based training for nurses seems to be positive on skills, whereas for knowledge effect has not been established. There is a need for new, good quality RCTs of reasonable size to establish a confidence in the effect-measures. However, we believe this systematic review is an important contribution to the knowledge in this topic. Key points:

- Quality improvement in healthcare is important to increase patient safety
- Simulation-based training is one of several quality-improvement strategies used in healthcare
- Effect of simulation-based training on nurses' skills and knowledge is still uncertain due to lack of robust evidence

# Appendix A. Search Strategy MEDLINE (OVID)

# Search date: 15.12.16

Ovid MEDLINE® In-Process & Other Non-Indexed Citations and Ovid MEDLINE 1946 to present.

<ul> <li>Search H</li> </ul>	listory (17)					View Sa
	# 🔺	Searches	Results	Туре	Actions	Annotations
	1	exp Nurses/	75741	Advanced	Display Results   More 💌	₽
	2	(nurse adj1 (clinician* or anesthetist* or anaesthetist* or practitioner)).tw.	5946	Advanced	Display Results   More 👻	₽
	3	((registered or acute or intensive or critical) adj3 nurse*).tw.	15197	Advanced	Display Results More 👻	$\Box$
	4	1 or 2 or 3	89790	Advanced	Display Results   More 💌	$\Box$
	5	Patient Simulation/	3741	Advanced	Display Results More 💌	$\Box$
	6	Computer Simulation/	155300	Advanced	Display Results More 💌	$\Box$
	7	Manikins/	3779	Advanced	Display Results More 💌	$\Box$
	8	(manikin* or mannequin*).tw.	3170	Advanced	Display Results More •	$\Box$
	9	((virtual or technology) adj3 simulation*).tw.	1495	Advanced	Display Results More 💌	$\Box$
	10	simulat".tw.	356083	Advanced	Display Results More *	$\Box$
	11	5 or 6 or 7 or 8 or 9 or 10	442300	Advanced	Display Results More *	$\Box$
	12	exp Professional Competence/	93525	Advanced	Display Results   More 💌	$\Box$
	13	skill*.tw.	138033	Advanced	Display Results   More 💌	$\Box$
	14	expertice.tw.	6	Advanced	Display Results More 💌	$\Box$
	15	((nursing or technical) adj2 competence*).tw.	891	Advanced	Display Results More 💌	$\Box$
	16	12 or 13 or 14 or 15	211561	Advanced	Display Results   More 💌	$\Box$
	17	4 and 11 and 16	330	Advanced	Display Results More 💌	$\Box$

# Appendix B. Excluded Studies

Study	Excluded due to
<ul> <li>Andrighetti, T. P., Knestrick, J. M., Marowitz, A., Martin, C. &amp; Engstrom, J.</li> <li>L. (2012) Shoulder dystocia and postpartum hemorrhage simulations: student confidence in managing these complications. Journal of midwifery &amp; women's health (1), s. 55–60.</li> </ul>	Excluded due to study design, not randomised.
De Regge, M., Monsieurs, K. G., Valcke, M. & Calle, P. A. (2012) Training nurses in a self-learning station for resuscitation: factors contributing to success or failure. Journal of Emergency Nursing, 38 (4), s. 386–91.	Duplicate report from the already included study of Monsieurs et al. (2012).
Drake, S. A., Langford, R., Young, A., & Ayers, C. (2015). Forensic nursing science knowledge and competency: the use of simulation. Critical Care Nursing Quarterly, 38(1), 81–88.	Excluded due to reporting of outcome measure not distinguished between nurse and student.
Ford, D.G., Seybert, A. L., Smithburger, P. L., Kobulinsky, L. R., Samosky, J. T. & Kane-Gill, S. L. (2010) Impact of simulation-based learning on medication error rates in critically ill patients. Intensive Care Medicine, 36, s. 1526–1531.	
Freeland, T. R., Pathak, S., Garrett, R. R., Anderson, J. A., & Daniels, S. K. (2016). Using Medical Mannequins to Train Nurses in Stroke Swallowing Screening. Dysphagia, 31(1), 104–110. doi:http://dx.doi.org/10.1007/ s00455-015-9666-6	
Gundrosen, S., Solligard, E., & Aadahl, P. (2014). Team competence among nurses in an intensive care unit: the feasibility of in situ simulation and assessing non-technical skills. Intensive & Critical Care Nursing, 30(6), 312–317.	
Harvey, E. M., Echols, S. R., Clark, R. & Lee, E. (2014) Comparison of Two TeamSTEPPS® Training Methods on Nurse Failure-to-Rescue Performance. Clinical Simulation In Nursing, 10 (2), s. e57–e64.	Excluded due to study design. A quasi-experimental design, not randomised.

# Acknowledgement

There are no conflicts of interest in this systematic review except from a genuine interest in the topic. The experts in the field have only contributed with references, and there have been no economic funding. This research did not receive any specific grant from funding agencies in the public, commercial, or not-for-profit sectors. Jansson, M. M., Ala-Kokko, T. I., Ohtonen, P. P., Merilainen, M. H., Syrjala, Duplicate report from the already included study of Jansson et al. H. P., & Kyngas, H. A. (2014). Human patient simulation education in the (2016). nursing management of patients requiring mechanical ventilation: a randomized, controlled trial. American Journal of Infection Control, 42(3), 271-276. Johnson, D. & Johnson, S. (2014) The Effects of Using a Human Patient

Simulator Compared to a CD-ROM in Teaching Critical Thinking and Performance. US Army Medical Department Journal, s. 59-64.

Pozner, C. N., Almozlino, A., Elmer, J., Poole, S., McNamara, D. A. & Barash, Excluded due to Outcome measure. Do not measure effect of D. (2011) Cardiopulmonary resuscitation feedback improves the quality simulation training. of chest compression provided by hospital health care professionals. American Journal of Emergency Medicine, 29 (6), s. 618–625.

Szlachta, J. (2013) Peer Instruction of First-Year Nurse Anesthetist students: Excluded due to outcome measure. Do measure feedback from a A Pilot Study of a Strategy to Use Limited Faculty Resources and Promote fellow student, rather than the effect of simulation training. Learning. Journal of Nurse Education, 52 (6), s. 355-359.

Duplicate Report from the already included study Johnson et al. (2012).

# Appendix C.1. GRADE Evidence Profile.

Ouestion: Simulation-based training compared to other learning strategies for Nurses.

Quality	assessment						№ of pati	ents	Effect		Quality	Importance
№ of studies	Study design	Risk of bias	Inconsist- ency	Indirectn- ess	Imprecisi- on	Other consid- eration	High- fidelity simula- tion	Other learning strategies	Relative (95% CI)	Absolute (95% CI)		
Skills (a	ssessed wit	h: Scoring i	nstruments	$)^1$								
6	Randomi- sed trials	Serious 2,3,4	Serious <sup>1</sup>	Not serious	Not serious	None	164	155	-	SMD 1.09 SD lower (-1.72 lower to 0.47 lower)	⊕⊕⊖- ○ LOW	CRITICAL
Knowlee	dge (assesse	d with: Qu	estionnaire	or written	test)							
6	Randomi- sed trials	Serious 5,6,7	Serious <sup>8</sup>	Not serious	Not serious	None	favour int significan		he other fi between g	<b>1</b> '	⊕⊕⊖- ○ LOW	CRITICAL

Bibliography (systematic reviews).

MD - mean difference, RR - relative risk.

CI: Confidence interval; SMD: Standardized mean difference.

The results differ from significant to not significant.

 $^{2}$  One of the included studies had unclear risk of bias on randomisation.

<sup>3</sup> Two of the included studies had high risk of bias, and one study had unclear risk regarding blinding.

<sup>4</sup> One of the included studies had high risk of bias, and two had unclear risk regarding incomplete outcome data.

 $^{\rm 5}$  One of the studies had unclear risk of bias on allocation concealment.

<sup>6</sup> One of the studies had unclear risk of bias on blinding.

<sup>7</sup> One of the studies had high risk of bias due to no reported baseline characteristics.

<sup>8</sup> The results are both in favour of the intervention and the control group.

#### Appendix C.2. GRADE Summary of findings table.

Summary of findings:

High fidelity simulation compared to other forms of simulation strategy for nurses

Patient or population: nurses Intervention: high fidelity simulation Comparison: other forms of simulation strategy Outcomes № of Quality of the Impact participants evidence GRADE) (Studies)

Skills	One study reports significant effect of High-fidelity Simulation, whereas one study	63	$\bigoplus \bigcirc \bigcirc LOW^{1,2,3,6}$
Assessed with:	lacks data from one of the comparison groups and therefore cannot report on the	(2 RCTs)	
scoring forms	outcome. <sup>4</sup>		
Knowledge	The study shows a better, but not significant result of high-fidelity simulation on	28	$\oplus \oplus \bigcirc \bigcirc LOW^5$
Assessed with:	knowledge.	(1 RCT)	
test			

\*The risk in the intervention group (and its 95% confidence interval) is based on the assumed risk in the comparison group and the relative effect of the intervention (and its 95% CI). CI: Confidence interval; RR: Risk ratio; OR: Odds ratio.

GRADE Working Group grades of evidence.

High quality: We are very confident that the true effect lies close to that of the estimate of the effect.

Moderate quality: We are moderately confident in the effect estimate: The true effect is likely to be close to the estimate of the effect, but there is a possibility that it is substantially different.

Low quality: Our confidence in the effect estimate is limited: The true effect may be substantially different from the estimate of the effect.

Very low quality: We have very little confidence in the effect estimate: The true effect is likely to be substantially different from the estimate of effect.

<sup>1</sup> One study has high risk of bias on allocation concealment.

<sup>2</sup> One study has high risk of bias on blinding, whereas one study has unclear risk.

<sup>3</sup> One study has high risk of bias on incomplete outcome data, whereas one has unclear risk.

<sup>4</sup> Two studies show significant effect, one shows better but not significant difference, and one study shows no difference between the groups.

<sup>5</sup> The study has high risk of bias on blinding and incomplete outcome data, and unclear risk of bias on allocation concealment.

<sup>6</sup> Two studies has unclear risk of bias on random sequence generation.

### Appendix C.3. GRADE Summary of findings table.

Summary of findings:

Different organisation of simulation training

Patient or population: basic life-support training for nurses

Setting:

Intervention: Individual Simulation Training or Voice feedback

Comparison: Group Training or No voice feedback

Outcomes	Impact	№ of participants (studies)	Quality of the evidence (GRADE)
Skills Assessed with: data collected from manikin, plus observation	The results are inconclusive. On some measurements, the intervention is in favour of the experimental group, whereas on other measurements the results are in favour of the control group.		$\bigoplus_{\text{LOW }1,2,3,4}$
Knowledge	The results are not significant, and have a Broad CI, which crosses the zero- effect line. There is a high dropout, and small sample size.	17 (1 RCT)	$\bigoplus_{\text{LOW}} \bigcirc_{1,3,5}$

\*The risk in the intervention group (and its 95% confidence interval) is based on the assumed risk in the comparison group and the relative effect of the intervention (and its 95% CI). CI: Confidence interval.

GRADE Working Group grades of evidence.

High quality: We are very confident that the true effect lies close to that of the estimate of the effect.

Moderate quality: We are moderately confident in the effect estimate: The true effect is likely to be close to the estimate of the effect, but there is a possibility that it is substantially different.

Low quality: Our confidence in the effect estimate is limited: The true effect may be substantially different from the estimate of the effect.

Very low quality: We have very little confidence in the effect estimate: The true effect is likely to be substantially different from the estimate of effect.

<sup>1</sup> The study has unclear risk of bias on blinding.

<sup>2</sup> The study has unclear risk of bias on incomplete outcome data.

<sup>3</sup> The study has unclear risk of bias on selective reporting.

<sup>4</sup> The results of the study are not conclusive because they are in favour of both the experimental and control group. The results are not significant.

<sup>5</sup> The results of the study are not conclusive with a broad CI.

# Appendix D. Forest Plots.

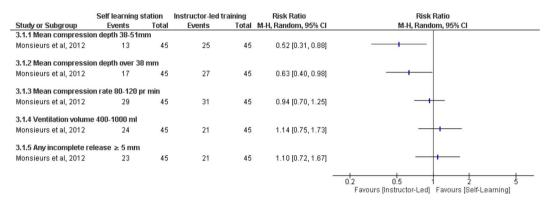
Forest Plot 1 simulation-based training versus other learning strategies, outcome knowledge.

	Simula	tion trai	ning	Other learning strategies Std.		Std. Mean Difference	Std. Mean Difference	
Study or Subgroup	Mean	SD	Total	Mean	SD	Total	IV, Random, 95% CI	IV, Random, 95% CI
Cioffi et al. 2005	12	9	18	14	12	18	-0.18 [-0.84, 0.47]	-+
Corbridge et al. 2010	-9.2	1.3	10	-9.1	1.7	10	-0.06 [-0.94, 0.81]	-+
Keleekai et al. 2016	-17.4	1.9	30	-13.9	2.2	29	-1.68 [-2.28, -1.08]	<del></del>
Maneval et al. 2012	-51.5	4	13	-49.8	3.1	13	-0.46 [-1.24, 0.32]	-++
Rutherford-Hemming et al. 2016	-67.7	15.9	35	-66.4	16	29	-0.08 [-0.57, 0.41]	
Weiner et al. 2011	-22.08	2.84	23	-21.69	2.25	23	-0.15 [-0.73, 0.43]	-+
								-4 -2 0 2 4
								Favours [Simulation] Favours [Other strategy]

Forest Plot 2 comparison different types of simulation-based strategies, outcome knowledge.

	Expe	Experimental Control			rol Std. Mean Difference		Std. Mean Difference	
Study or Subgroup	Mean	SD	Total	Mean	SD	Total	IV, Random, 95% Cl	IV, Random, 95% Cl
2.2.1 High fidelity sin	nultaion v	rersus	s low fi	delity				
Arnold et al, 2013	-76	8	10	-67	9	9	-1.01 [-1.98, -0.04]	<b>_</b>
				~				
2.2.2 High fidelity siu	lation ver	sus c	comput	er-base	ed			
Arnold et al, 2013	-76	8	10	-80	9	9	0.45 [-0.46, 1.37]	
2.2.3 Low fidelity sin	nulation v	ersus	s Comp	uter-ba	sed	siulation	n	
Arnold et al, 2013	-67	9	9	-80	9	9	1.38 [0.32, 2.43]	
								-4 -2 U 2 4
								Favours [experimental] Favours [control]

Forest Plot 3 self-learning versus instructor-led simulation training, outcome skills.



Forest Plot 4 feedback and debriefing versus no feedback and debriefing in high-fidelity simulation, outcomes skills and knowledge.

	Feedback a	and debri	iefng	No feedback or debriefing		efing St	td. Mean Difference	Std. Mean Difference	
Study or Subgroup	Mean	SD	Total	Mean	SD	Total	IV, Fixed, 95% Cl	IV, Fixed, 95% Cl	
3.9.1 Skills									
Jansson et.al., 2016	-35.27	14	11	-35.2	9	5	-0.01 [-1.06, 1.05]		
3.9.2 Knowledge									
Jansson et.al., 2016	-23.6	12	10	-21.2	12	5	-0.19 [-1.26, 0.89]		
								-4 -2 Ó 2 4	
								Favours Feedback Favours No feedback	

# Appendix E. Search-terms PIO.

Subject headings	Population	Intervention	Outcome
MeSH (MEDLINE, CDSR, DARE, HTA, CENTRAL,	Nurses	Computer simulation	Clinical competence
SveMed +)	Nurse anesthetists	Patient simulation	Professional
	Nurse clinicians	Problem-based learning	competence
	Nurse practitioners	teaching	
		manikins	
		Competency-based education.	
Emtree (Embase)	Nurse	Simulation	Competence
	Registered nurse	Simulator	Clinical competence
	Nurse anesthetists	Computer simulation	Nursing competence
	Nurse clinicians		Professional
	Nurse practitioner		competence
	Clinical nurse specialist		
	Acute nurse practitioner		
	Emergency nurse		
	practitioner		
CINAHL	Nurse practitioners	Simulations	Clinical competence
	Nurses	Computer simulation	Professional
	Nursing practice	Patient simulation	competence
	Clinical nurse specialists	Models, anatomic	Nursing skills
	Registered nurses	Teaching methods, clinical	
	Critical care nursing		
	Intensive care nursing		
ERIC	Nurses	Simulation	Competence

	Nursing	Computer simulation	Skill development
Text words – All databases (English)	• Nurse	• Simulation.	• Skill.
	<ul> <li>Nursing</li> </ul>	<ul> <li>Virtual reality simulation.</li> </ul>	<ul> <li>Learning.</li> </ul>
	<ul> <li>Acute care nurse</li> </ul>	<ul> <li>Mannequin – based simulation.</li> </ul>	<ul> <li>Clinical competence</li> </ul>
	<ul> <li>Intensive care nurse</li> </ul>	<ul> <li>Technology-enhanced simulation</li> </ul>	<ul> <li>Clinical skill</li> </ul>
	<ul> <li>Intensive care</li> </ul>	training.	<ul> <li>Professional</li> </ul>
	nursing	<ul> <li>Computer simulation.</li> </ul>	competence
	<ul> <li>Registered nurse</li> </ul>	<ul> <li>Training.</li> </ul>	<ul> <li>Technical expertise</li> </ul>
	<ul> <li>Nurse anesthetists</li> </ul>	<ul> <li>Mannequin.</li> </ul>	<ul> <li>Nursing skills</li> </ul>
	<ul> <li>Nurse clinicians</li> </ul>	<ul> <li>Manikin.</li> </ul>	
	<ul> <li>Nurse practitioners</li> </ul>	<ul> <li>Patient simulation</li> </ul>	
		<ul> <li>Problem-Based Learning</li> </ul>	
		<ul> <li>Teaching</li> </ul>	
		<ul> <li>Competency-based education.</li> </ul>	
		<ul> <li>Competency based education.</li> </ul>	
Text words SveMed + (Norwegian)	<ul> <li>Sykepleier</li> </ul>	<ul> <li>Simulering</li> </ul>	<ul> <li>Kunnskap</li> </ul>
		<ul> <li>Medisinsk simulering</li> </ul>	<ul> <li>Ferdighet</li> </ul>

#### References

- Arnold, J.J., Johnson, L.M., Tucker, S.J., Chesak, S.S., Dierkhising, R.A., 2013. Comparison of three simulation-based teaching methodologies for emergency response. Clin. Simul. Nurs. 9 (3), e85–e93. http://dx.doi.org/10.1016/j.ecns.2011. 09.004.
- Baker, R., Camosso-Stefinovic, J., Gillies, C., Shaw, E.J., Cheater, F., Flottorp, S., van Lieshout, J., J. C., 2015. Tailored interventions to address determinants of practice. Cochrane Database Syst. Rev. 2012 (4).
- Cant, R.P., Cooper, S.J., 2010. Simulation-based learning in nurse education: systematic review. J. Adv. Nurs. 66 (1), 3–15.
   Cioffi, J., Purcal, N., Arundell, F., 2005. A pilot study to investigate the effect of a
- Cioffi, J., Purcal, N., Arundell, F., 2005. A pilot study to investigate the effect of a simulation strategy on the clinical decision making of midwifery students. J. Nurs. Educ. 44 (3), 131–134.
- ClinicalTrails.gov, 2014. Retrieved from. https://clinicaltrials.gov.
- Cook, D.A., Hatala, R., Brydges, R., Zendejas, B., Szostek, J.H., Wang, A.T., Hamstra, S.J., 2011. Technology-enhanced simulation for health professions education: a systematic review and meta-analysis. JAMA 306 (9), 978–988.
- Corbridge, S.J., Robinson, F.P., Tiffen, J., Corbridge Thomas, C., 2010. Online learning versus simulation for teaching principles of mechanical ventilation to nurse practitioner students. Int. J. Nurs. Educ. Scholarsh. 7.
- De Regge, M., Calle, P.A., De Paepe, P., Monsieurs, K.G., 2008. Basic life support refresher training of nurses: individual training and group training are equally effective. Resuscitation 79 (2), 283–287. http://dx.doi.org/10.1016/j.resuscitation.2008.06. 015.
- Deeks, J.J., Higgins, J.P.T., Altman, D.G., 2011. Analysing data and undertaking metaanalyses. In: Higgins, J.P.T., Green, S. (Eds.), Cochrane Handbook for systematic reviews of interventions version 5.1.0: The Cochrane Collaboration 2011, .
- Forsetlund, L., Bjørndal, A., Rashidian, A., Jamtvedt, G., O'Brien, M.A., Wolf, F.M., Oxman, A.D., 2009. Continuing education meetings and workshops: effects on professional practice and health care outcomes. Cochrane Database Syst. Rev. 2.
- Giguère, A., Légaré, F., Grimshaw, J., Turcotte, S., Fiander, M., Grudniewicz, A., Gagnon, M.-P., 2012. Printed educational materials: effects on professional practice and healthcare outcomes. Cochrane Database Syst. Rev. 10.
- GRADE Working Group, 2012. Guideline development tool (GDT). Retrieved from. http://www.guidelinedevelopment.org/.
- Grol, R., Berwick, D.M., Wensing, M., 2008. On the trail of quality and safety in health care. BMJ 336 (7635), 74–76. http://dx.doi.org/10.1136/bmj.39413.486944.AD.
- Guyatt, G.H., Oxman, A.D., Vist, G.E., Kunz, R., Falck-Ytter, Y., Alonso-Coello, P., Schünemann, H.J., 2008. GRADE: an emerging consensus on rating quality of evidence and strength of recommendations. BMJ 336 (7650), 924–926. http://dx.doi. org/10.1136/bmj.39489.470347.AD.
- Guyatt, G.H., Oxman, A.D., Akl, E., Kunz, R., Vist, G., Brozek, J., 2011. GRADE guidelines 1. Introduction — GRADE evidence profiles and summary of findings tables. J. Clin. Epidemiol. 64, 383–394.
- Healthy Simulation, 2014. Medical Simulation. Retrieved from. http://healthysimulation.com/medical-simulation/.
- Hebbar, K.B., Cunningham, C., McCracken, C., Kamat, P., Fortenberry, J.D., 2015. Simulation-based paediatric intensive care unit central venous line maintenance bundle training. Intensive Crit. Care Nurs. 31 (1), 44–50. http://dx.doi.org/10.1016/ j.iccn.2014.10.003.
- Higgins, J.P.T., Deeks, J.J., 2011. Selecting studies and collecting data. In: Higgins, J.P.T., Green, S. (Eds.), Cochrane Handbook for systematic reviews of interventions version 5.1.0: The Cochrane Collaboration 2011, .
- Higgins, J.P.T., Altman, D.G., Sterne, J.A.C., 2011. The Cochrane collaboration's tool for

assessing risk of bias. In: Higgins, J.P.T., Green, S. (Eds.), Cochrane Handbook for systematic reviews of interventions version 5.1.0: The Cochrane Collaboration 2011, .

- Ilgen, J.S., Sherbino, J., Cook, D.A., 2013. Technology-enhanced simulation in emergency medicine: a systematic review and meta-analysis. Acad. Emerg. Med. 20 (2), 117–127. http://dx.doi.org/10.1111/acem.12076.
- Institute for Healthcare Improvement, 2015. Patient safety. Retrieved from. http://www. ihi.org/Topics/PatientSafety/Pages/default.aspx.
- Ivers, N., Jamtvedt, G., Flottorp, S., Young, J.M., Odgaard-Jensen, J., French, S.D., Oxman, A.D., 2012. Audit and feedback: effects on professional practice and healthcare outcomes. Cochrane Database Syst. Rev. 6. http://dx.doi.org/10.1002/ 14651858.CD000259.pub3.

Jansson, M., Kääriäinen, M., Kyngäs, H., 2012. Effectiveness of simulation-based education in critical care nurses' continuing education: a systematic review. Clin. Simul. Nurs. 9 (9), e355–e360. http://dx.doi.org/10.1016/j.ecns.2012.07.003.

- Jansson, M.M., Syrjälä, H.P., Ohtonen, P.P., Meriläinen, M.H., Kyngäs, H.A., Ala-Kokko, T.I., 2016. Randomized, controlled trial of the effectiveness of simulation education: a 24-month follow-up study in a clinical setting. Am. J. Infect. Control 44 (4), 387–393. http://dx.doi.org/10.1016/j.ajic.2015.10.035.
- Johnson, D., Corrigan, T., Gulickson, G., Holshouser, E., Johnson, S., 2012. The effects of a human patient simulator vs. a CD-ROM on performance. Mil. Med. (10), 1131–1135. (Retrieved from http://onlinelibrary.wiley.com/o/cochrane/clcentral/ articles/161/CN-00840161/frame.html).
- Keleekai, N.L., Schuster, C.A., Murray, C.L., King, M.A., Stahl, B.R., Labrozzi, L.J., ... Glover, K.R., 2016. Improving nurses' peripheral intravenous catheter insertion knowledge, confidence, and skills using a simulation-based blended learning program: a randomized trial. Simul. Healthc. 11 (6), 376–384. http://dx.doi.org/10. 1097/sih.00000000000186.
- Lendahls, L., Oscarsson, M.G., 2017. Midwifery students' experiences of simulation- and skills training. Nurse Educ. Today 50, 12–16. http://dx.doi.org/10.1016/j.nedt.2016. 12.005.
- Liaw, S.Y., Wong, L.F., Chan, S.W.-C., Ho, J.T.Y., Mordiffi, S.Z., Ang, S.B.L., ... Ang, E.N.K., 2015. Designing and evaluating an interactive multimedia web-based simulation for developing nurses' competencies in acute nursing care: randomized controlled trial. J. Med. Internet Res. 17 (1), e5. http://dx.doi.org/10.2196/jmir. 3853.
- Maneval, R., Fowler, K.A., Kays, J.A., Boyd, T.M., Shuey, J., Harne-Britner, S., Mastrine, C., 2012. The effect of high-fidelity patient simulation on the critical thinking and clinical decision-making skills of new graduate nurses. J. Contin. Educ. Nurs. 43 (3), 125–134. http://dx.doi.org/10.3928/00220124-20111101-02.

Monsieurs, K.G.A., De Regge, M.B., Schelfout, S.A., D'Hondt, F.A., Mpotos, N.A., Valcke, M.C., Calle, P.A.A., 2012. Efficacy of a self-learning station for basic life support refresher training in a hospital: a randomized controlled trial. Eur. J. Emerg. Med. 19 (4), 214–219.

NICE, 2014. What we do. Retrieved from. https://www.nice.org.uk/about/what-we-do. Patel, V.L., Kannampallil, T.G., Shortliffe, E.H., 2015. Role of cognition in generating and mitigating clinical errors. BMJ Qual. Saf. 1–7. http://dx.doi.org/10.1136/bmjqs-2014-003482.. (0, Retrieved from http://qualitysafety.bmj.com/content/early/ 2015/05/02/bmjqs-2014-003482.abstract).

- Rutherford-Hemming, T., Kelsey, N.C., Greinig, D.L., Feliciano, M., Simko, L., Henrich, C.M., 2016. Multisite single-blinded randomized control study of transfer and retention of knowledge and skill between nurses using simulation and online selfstudy module. Simul. Healthc. 11 (4), 264–270. http://dx.doi.org/10.1097/sih. 000000000000168.
- Salas, E., Paige, J.T., Rosen, M.A., 2013. Creating new realities in healthcare: the status of simulation-based training as a patient safety improvement strategy. BMJ Qual. Saf. 22, 449–452.

#### P.A. Hegland et al.

#### Nurse Education Today 54 (2017) 6-20

- Sampson, M., McGowan, J., Cogo, E., Grimshaw, J., Moher, D., Lefebvre, C., 2009. An evidence-based practice guideline for the peer review of electronic search strategies. J. Clin. Epidemiol. 62 (9), 944–952. http://dx.doi.org/10.1016/j.jclinepi.2008.10. 012.
- Schneider, P.J., Pedersen, C.A., Montanya, K.R., Curran, C.R., Harpe, S.E., Bohenek, W., ... Wellman, K.E., 2006. Improving the safety of medication administration using an interactive CD-ROM program. Am. J. Health Syst. Pharm. 63 (1), 59–64. http://dx. doi.org/10.2146/ajhp040609.
- Simonsen, B.O., Daehlin, G.K., Johansson, I., Farup, P.G., 2014. Improvement of drug dose calculations by classroom teaching or e-learning: a randomised controlled trial

in nurses. BMJ Open 4 (10). http://dx.doi.org/10.1136/bmjopen-2014-006025. Society for Simulation in Healthcare, 2014. Retrieved from. http://www.ssih.org/. The International Nursing Association for Clinical Simulation & Learning, 2013. Retrieved

- from. http://www.inacsl.org/i4a/pages/index.cfm?pageid=1.
   The Nordic Cochrane Centre, 2014. Review manager (RevMan) (version 5.3). In: The Cochrane Collaboration, . (Retrieved from http://tech.cochrane.org/revman).
   Weiner, G.M., Menghini, K., Zaichkin, J., Caid, A.E., Jacoby, C.J., Simon, W.M., 2011.
- Weiner, G.M., Menghini, K., Zaichkin, J., Caid, A.E., Jacoby, C.J., Simon, W.M., 2011. Self-directed versus traditional classroom training for neonatal resuscitation. Pediatrics 127 (4), 713–719. http://dx.doi.org/10.1542/pedS.2010-2829.