# Global, regional, and national age-sex specific mortality for 264 causes of death, 1980–2016: a systematic analysis for the Global Burden of Disease Study 2016



GBD 2016 Causes of Death Collaborators\*

## **Summary**

Background Monitoring levels and trends in premature mortality is crucial to understanding how societies can address prominent sources of early death. The Global Burden of Disease 2016 Study (GBD 2016) provides a comprehensive assessment of cause-specific mortality for 264 causes in 195 locations from 1980 to 2016. This assessment includes evaluation of the expected epidemiological transition with changes in development and where local patterns deviate from these trends.

Methods We estimated cause-specific deaths and years of life lost (YLLs) by age, sex, geography, and year. YLLs were calculated from the sum of each death multiplied by the standard life expectancy at each age. We used the GBD cause of death database composed of: vital registration (VR) data corrected for under-registration and garbage coding; national and subnational verbal autopsy (VA) studies corrected for garbage coding; and other sources including surveys and surveillance systems for specific causes such as maternal mortality. To facilitate assessment of quality, we reported on the fraction of deaths assigned to GBD Level 1 or Level 2 causes that cannot be underlying causes of death (major garbage codes) by location and year. Based on completeness, garbage coding, cause list detail, and time periods covered, we provided an overall data quality rating for each location with scores ranging from 0 stars (worst) to 5 stars (best). We used robust statistical methods including the Cause of Death Ensemble model (CODEm) to generate estimates for each location, year, age, and sex. We assessed observed and expected levels and trends of cause-specific deaths in relation to the Socio-demographic Index (SDI), a summary indicator derived from measures of average income per capita, educational attainment, and total fertility, with locations grouped into quintiles by SDI. Relative to GBD 2015, we expanded the GBD cause hierarchy by 18 causes of death for GBD 2016.

Findings The quality of available data varied by location. Data quality in 25 countries rated in the highest category (5 stars), while 48, 30, 21, and 44 countries were rated at each of the succeeding data quality levels. Vital registration or verbal autopsy data were not available in 27 countries, resulting in the assignment of a zero value for data quality. Deaths from non-communicable diseases (NCDs) represented 72.3% (95% uncertainty interval [UI] 71.2-73.2) of deaths in 2016 with 19.3% (18.5-20.4) of deaths in that year occurring from communicable, maternal, neonatal, and nutritional (CMNN) diseases and a further 8 · 43% (8 · 00-8 · 67) from injuries. Although age-standardised rates of death from NCDs decreased globally between 2006 and 2016, total numbers of these deaths increased; both numbers and age-standardised rates of death from CMNN causes decreased in the decade 2006-16-age-standardised rates of deaths from injuries decreased but total numbers varied little. In 2016, the three leading global causes of death in children under-5 were lower respiratory infections, neonatal preterm birth complications, and neonatal encephalopathy due to birth asphyxia and trauma, combined resulting in 1.80 million deaths (95% UI 1.59 million to 1.89 million). Between 1990 and 2016, a profound shift toward deaths at older ages occurred with a 178% (95% UI 176-181) increase in deaths in ages 90-94 years and a 210% (208-212) increase in deaths older than age 95 years. The ten leading causes by rates of age-standardised YLL significantly decreased from 2006 to 2016 (median annualised rate of change was a decrease of 2.89%); the median annualised rate of change for all other causes was lower (a decrease of 1.59%) during the same interval. Globally, the five leading causes of total YLLs in 2016 were cardiovascular diseases; diarrhoea, lower respiratory infections, and other common infectious diseases; neoplasms; neonatal disorders; and HIV/AIDS and tuberculosis. At a finer level of disaggregation within cause groupings, the ten leading causes of total YLLs in 2016 were ischaemic heart disease, cerebrovascular disease, lower respiratory infections, diarrhoeal diseases, road injuries, malaria, neonatal preterm birth complications, HIV/AIDS, chronic obstructive pulmonary disease, and neonatal encephalopathy due to birth asphyxia and trauma. Ischaemic heart disease was the leading cause of total YLLs in 113 countries for men and 97 countries for women. Comparisons of observed levels of YLLs by countries, relative to the level of YLLs expected on the basis of SDI alone, highlighted distinct regional patterns including the greater than expected level of YLLs from malaria and from HIV/AIDS across sub-Saharan Africa; diabetes mellitus, especially in Oceania; interpersonal violence, notably within Latin America and the Caribbean; and cardiomyopathy and myocarditis, particularly in eastern and central Europe. The level of YLLs from ischaemic heart disease was less than expected in 117 of 195 locations. Other leading causes of YLLs for which YLLs were notably lower than expected included neonatal preterm birth complications in many locations in both south Asia and southeast Asia, and cerebrovascular disease in western Europe.

# Lancet 2017: 390: 1151–210

\*Collaborators listed at the end of the Article

Correspondence to:
Prof Christopher J L Murray,
Institute for Health Metrics and
Evaluation, Seattle, WA 98121,
USA
cilm@uw.edu

Interpretation The past 37 years have featured declining rates of communicable, maternal, neonatal, and nutritional diseases across all quintiles of SDI, with faster than expected gains for many locations relative to their SDI. A global shift towards deaths at older ages suggests success in reducing many causes of early death. YLLs have increased globally for causes such as diabetes mellitus or some neoplasms, and in some locations for causes such as drug use disorders, and conflict and terrorism. Increasing levels of YLLs might reflect outcomes from conditions that required high levels of care but for which effective treatments remain elusive, potentially increasing costs to health systems.

Funding Bill & Melinda Gates Foundation.

Copyright © The Author(s). Published by Elsevier Ltd. This is an Open Access article under the CC BY 4.0 license.

## Introduction

Tracking age-sex-specific death rates by cause is an essential component of health surveillance. Recent health challenges such as the emergence of Zika and Ebola viruses, or the ongoing challenges of interpersonal violence, conflict, drug deaths, and natural disasters, affect

health-system decision making.<sup>1,2</sup> Rapid progress to reduce mortality is possible for some causes, as evidenced by previously documented declines in central Europe for cardiovascular disease death rates or decreasing mortality from malaria in eastern sub-Saharan Africa.<sup>3</sup> Trends in cause-specific mortality can inform decision makers about

#### Research in context

#### Evidence before this study

This paper builds on the Global Burden of Disease Study 2015 (GBD 2015). GBD 2015 provided estimates on 249 causes of death for 195 countries and territories, including subnational assessments for 11 countries from 1980 to 2015. GBD 2015 also provided analyses of causes of death in relation to the Socio-demographic Index (SDI)—a measure of per capita income, education, and total fertility. In addition, periodically updated estimates of causes of death are produced by WHO for a broad list of causes for all age groups, for cancers by the International Agency for Research on Cancer, and for child causes by the Maternal and Child Epidemiology Estimation group. Many groups also publish periodically on specific causes for a subset of locations. The GBD study remains the only peer-reviewed, comprehensive, and annual assessment of mortality by age, sex, cause, and location for a long time series that complies with the GATHER guidelines.

# Added value of this study

GBD 2016 both provides estimates for 2016 and updates the entire time series from 1980 produced for GBD 2015. This update advances the measurement of deaths and years of life lost (YLLs) in several ways. First, greater data availability or policy interest supported several causes being removed from broader residual categories and separately assessed in the GBD cause hierarchy, including multidrug and extensively drug-resistant tuberculosis, alcoholic cardiomyopathy, urogenital congenital anomalies, and self-harm by firearm. Second, the terminal age group in all previous GBD analyses was 80 years and older; this age group has been separated into 80-84 years, 85-89 years, 90-94 years, and age 95 years and older. Third, we added 169 country-years of vital registration (VR) data at the national level and 24 verbal autopsy studies. Fourth, the verbal autopsy (VA) data collected through the Sample Registration System for the period 2004–13 were shared by the Government of India with the Indian Council of Medical

Research for inclusion in the GBD analysis; these data included detailed International Classification of Diseases codes for deaths in each state, stratified by urban and rural residence. Fifth, we included data and expanded estimation to the level of local government areas for England and provinces in Indonesia. Sixth, we analysed and report on the fraction of deaths captured by VR systems that are assigned to major garbage codes. Seventh, we created a star rating system for the overall quality of cause of death data for each location in each year; this system represents VR completeness, percentage of deaths coded to causes that cannot be true underlying causes of death (garbage codes), detail of the cause list and age groups, and time periods covered. Eighth, we modelled antiretroviral therapy (ART) coverage for each location-year by CD4 count at initiation, age, and sex based on household survey data; this was a revision to the UNAIDS model assumption of ART coverage being highest among populations most in need. Ninth, important model improvements were implemented for malaria, tuberculosis, HIV/AIDS, and cancers. Tenth, we provide more exploration of the patterns of changing YLLs for SDI quintiles as assessed in 2016. Last, we explore the relation between rates of change and levels of age-standardised YLL rates.

# Implications of all the available evidence

Quality and coverage of cause of death data are slowly improving, strengthening the basis for cause of death estimation; improved and sustained use and collection of data is an important contribution of the GBD study. Globally, age-standardised YLL rates have declined since 1980—particularly for communicable, maternal, neonatal, and nutritional diseases. However, age-standardised rates significantly increased by 2016 for some locations and a few causes, highlighting emerging challenges. Overall, global progress has generally been faster for the largest causes of YLLs than causes resulting in fewer YLLs, suggesting future shifts in the relative ranking of causes of premature mortality.

See Online for appendix 1

For the **online repository** see

https://github.com/ihmeuw/ihme-modeling

what programmes might be working, where progress lags behind, and the emergence of new or unexpected health challenges. The broader health agenda of the Sustainable Development Goals (SDGs) requires expanded tracking of a number of non-communicable diseases (NCDs) and injuries. Support for this expanded agenda in a world of complex health changes requires comprehensive, comparable, and timely estimates of causes of death by cause and by age, sex, location, and year.

Several episodic efforts to estimate global and national mortality from specific diseases exist, as well as more limited efforts to estimate mortality from a comprehensive set of causes. <sup>4-17</sup> The latest assessment from the Maternal and Child Epidemiology Estimation (MCEE) group reports estimates for 15 cause groups of child death for 194 countries for the period 2000–15, <sup>18</sup> while the Global Health Estimates (GHE) programme through WHO recently published estimates for 176 causes of death for 183 countries from 2000 to 2015. <sup>19</sup> The Global Burden of Disease (GBD) study, however, provides the only annual, comprehensive assessment of a detailed set of underlying causes disaggregated by age, sex, location, and year, enhancing opportunities to make comparisons across time and between locations.

The primary objective of this study was to estimate mortality for 264 causes by sex for 23 age groups in 195 countries or territories from 1980 to 2016. This GBD cycle incorporates seven notable updates or changes: (1) new data sources released since GBD 2015; (2) data sources from earlier years that were published in the past year; (3) further disaggregation of national or subnational units for selected locations; (4) further disaggregation of residual causes into individual causes, particularly those of policy interest; (5) improved data-processing methods such as the redistribution of deaths assigned to International Classification of Diseases (ICD) codes that cannot be underlying causes of death (garbage codes); (6) model improvements for synthesising different sources of data and filling in data gaps; and (7) novel ways to visualise, summarise, or analyse results, such as by development status. These advances stem from both published critiques and recommendations from the extensive GBD network of 2518 collaborators from 133 countries and three territories. As with each annual cycle of GBD, the entire time series was re-estimated to ensure that all comparisons are made using a consistent dataset and methods; these results, therefore, supersede all previously published GBD cause of death estimates.

# Methods

#### Overview

The GBD study provides a highly standardised approach to dealing with the multiple measurement challenges in cause of death assessment, including variable completeness of vital registration (VR) data, levels and trends in the fraction of deaths assigned to garbage codes, the use of verbal autopsy (VA) studies in locations with incomplete

VR, and overall data missingness. Here we provide a general description, organised in 12 sections; detail is provided in the methods appendix (appendix 1 p 288). Statistical code used in estimation is available through an online repository; analyses were done using Python version 2.7.12 and 2.7.3, Stata version 13.1, and R version 3.2.2. As in GBD 2015, we follow the Guidelines for Accurate and Transparent Health Estimates Reporting (GATHER) for the development and documentation of GBD 2016 (appendix 1 p 292).

#### Geographical units and time periods

The GBD geographical hierarchy includes 195 countries and territories grouped within 21 regions and seven GBD super-regions (appendix 1 p 460). For the GBD 2016 estimation, new subnational assessments were developed for Indonesia by province and for England by local government area. In this publication, we present subnational estimates for all countries with a population greater than 200 million in 2016: Brazil, China, India, Indonesia, and the USA. The likelihood of substantial geographical heterogeneity in these large populations is high, requiring disaggregated assessments to be policy relevant. Due to space limitations, we only provide these subnational estimates in maps; detailed subnational assessments will be provided in separate publications.

Cause-specific estimation for GBD 2016 covers the years 1980 to 2016. For a subset of analyses in this paper, we focus on the past decade, from 2006 to 2016, to address more current policy priorities. GBD 2016 results for all years and by location can be explored further with dynamic data visualisations.

#### For the **data visualisations** see https://vizhub.healthdata.org/ gbd-compare

# GBD cause list

For GBD, each death is attributed to a single underlying cause—the cause that initiated the series of events leading to death—in accordance with ICD principles. This categorical attribution of causes of death differs from the counterfactual approach, which calculates how many deaths would not have occurred in the absence of disease. GBD also differs from approaches involving excess mortality in people with disease monitored through cohort or other studies. Deaths in such studies might be assigned as the underlying cause, be causally related to the disease, or include deaths with confounding diagnoses.<sup>3</sup>

The GBD cause list is organised as a hierarchy (appendix 1 p 477), with each level composed of causes of death that are mutually exclusive and collectively exhaustive. The GBD cause hierarchy, with corresponding ICD9 and ICD10 codes, is detailed in appendix 1 (p 300). GBD Level 1 causes are grouped as three broad categories: communicable, maternal, neonatal, and nutritional (CMNN) diseases; NCDs; and injuries. Level 2 causes contain 21 cause groups, including subsets of CMNN causes, cancers, cardiovascular diseases, and types of injuries (eg, transport injuries, self-harm, and interpersonal violence). Individual causes are

primarily recorded at Level 3 (eg, malaria, asthma, and road injuries), while a subset of Level 3 causes are disaggregated further to Level 4 causes (eg, four sub-causes within chronic kidney disease).

For GBD 2016, we disaggregated some Level 3 causes to expand the cause hierarchy used for GBD 2015 by 18 causes of death. GBD cause list expansion was motivated by two main factors: inclusion of causes that result in substantial burden and inclusion of causes that are of high policy relevance. New causes for GBD 2016 included Zika virus disease, congenital musculoskeletal anomalies, urogenital congenital anomalies, and digestive congenital anomalies. Other leukaemia was added as a Level 4 subcause to leukaemia rather than being estimated in the Level 3 residual category of other neoplasms. The Level 3 cause of collective violence and legal intervention was separated into "executions and police conflict" and "conflict and terrorism". Disaggregation of existing Level 3 causes resulted in the addition of 11 detailed causes at Level 4 of the cause hierarchy: drug-susceptible tuberculosis, multidrug-resistant tuberculosis, and extensively drug-resistant tuberculosis; drug-susceptible HIVtuberculosis, multidrug-resistant HIV-tuberculosis, and extensively drug-resistant HIV-tuberculosis; alcoholic cardiomyopathy, myocarditis, and other cardiomyopathy; and self-harm by firearm, and self-harm by other means. Within each level of the hierarchy the number of collectively exhaustive and mutually exclusive causes for which the GBD study estimates fatal outcomes is three at Level 1, 21 at Level 2, 145 at Level 3, and 212 at Level 4. For GBD 2016, separate estimates were developed for a total of 264 unique causes and cause aggregates.

# Sources of cause of death data

The GBD study combines multiple data types to assemble a comprehensive cause of death database. Sources of data included VR and VA data; cancer registries; surveillance data for maternal mortality, injuries, and child death; census and survey data for maternal mortality and injuries; and police records for interpersonal violence and transport injuries. Since GBD 2015, 24 new VA studies and 169 new country-years of VR data at the national level have been added. Six new surveillance country-years, 106 new census or survey country-years, and 528 new cancer-registry country-years were also added. An important development has been the release of the Sample Registration System (SRS) VA data by the Government of India for use in GBD. This includes cause of death data for 455 460 deaths covered by SRS from 2004-06, 2007-09, and 2010-13 across all Indian states and union territories. For this analysis, we established 2005, 2008, and 2012 as midpoint years for these three periods. The SRS in India is operated by the Office of the Registrar General of India working under the Ministry of Home Affairs, Government of India. Using the 2001 census, 7597 geographical units, 4433 (58.4%) of which were rural, were sampled for the 2004-13 SRS, ultimately covering a population of 6.7 million across all states and union territories.<sup>20</sup> The inclusion of SRS for GBD 2016 offers a comprehensive picture of causes of death in India, particularly in rural areas. For a subset of causes, we used the India Medical Certification of Cause of Death (MCCD) data source or Survey of Causes of Death (SCD) data rather than SRS. The decision to use MCCD and SCD data in addition to SRS was limited to causes for which we had clear evidence of time trends not reflected by using the three SRS midpoint years alone (eg, maternal mortality). The Office of the Registrar General of India is not involved with the production of the GBD modelled estimates, and as a result their estimates might differ from those presented here. Methods for standardisation or correction of data sources are described in detail in appendix 1 (p 14).

# Socio-demographic Index (SDI) and epidemiological transition analysis

The SDI was developed for GBD 2015 to provide an interpretable synthesis of overall development, measured by the geometric mean of scores on relative scales of lag-dependent income per capita (LDI), average educational attainment in the population aged older than 15 years, and total fertility rates (TFR).<sup>3</sup> For GBD 2016, the SDI was slightly revised; the correlation of the GBD 2015 and GBD 2016 versions of SDI is 0.977 (p<0.0001)—see Wang and colleagues<sup>21</sup> for details on the changes. We estimated the relationship between SDI and each age-sex-cause death rate using Gaussian process regression (appendix 1 p 282). These relationships were used to estimate deaths and YLLs expected on the basis of SDI alone for each age-sex-location-year.

# Cause of death data standardisation and processing

Crucial steps in the standardisation of cause of death data include dealing with the small fraction of deaths that are not assigned an age or sex; deaths assigned to broad age groups not 5-year age groups; and various revisions of the ICD and national variants of the ICD. Details on the standardised protocols for these cases are provided in appendix 1 (p 9). A key step to the GBD cause of death database development is identifying and redistributing deaths assigned to ICD codes that cannot be underlying causes of death (eg, senility or low back pain); are intermediate causes of death rather than the underlying cause (eg, sepsis and heart failure); or lack specificity in coding (eg, unspecified cancer or unspecified cardiovascular disease). These so-called garbage codes are redistributed using the GBD method established by Naghavi and colleagues<sup>22</sup> and explained in greater detail in appendix 1 (p 19). In brief, deaths coded in this manner were reassigned to likely causes of death using four approaches: proportional reassignment, regression models, fractional reassignment of a death assigned multiple causes, and redistribution based on fixed proportions. For each approach, garbage codes were redistributed by age, sex, location, and year.

	1980	1981	1982	1983	1984	1985	1986	1987	1988		1990	1991	1992	1993	1994	1995	1996	1997	1998	1999	2000			2003								2011	2012	2013	2014	2015	2016
Albania	$\perp$					-		37	35	34			35	31	34	30	29	25	28	26	28	29	28	28 2	8 3			5 2	6 3	0 2	21						_
Algeria	$\perp$					-	_	-			_														4												_
American Samoa							-0					-0			-0	-0		21	20	18	16	-	_	14 2	_	_	_		_	_	16	21	24		0.0		_
Antigua				33		39	38	_	34	29	29	28		31	28	38	20	28	22	20	21		_		0 3			_	_	_	_		28	29	26	_	_
Argentina	24	24	28	30	31	_	30	30	30	30	31	32	33	33	32	34	33	33	32	33	33	-	_		3 3	_	_	_				35	34	34	32		_
Armenia		13	14			14	13	14	51	15	14	13	14	17	20	16	15	13	13	12	12		-	14		9		9		_	-	10	9	9	9	8	
Australia	7	7	7	7	7	7	7	7	7	7	8	7	8	8	8	9	8	9	9	9	9	8	9		9 9							10	10	9	10		
Austria	10	11	11	18	10	10	9	9	10	10	10	11	12	12	12	12	11	12	12	13	13	13	9		3 9	) 9	) 10	) 9	1	1 :	11	11	11	11	11		
Azerbaijan		14	14			14	13	13	14	15	15	14	13	12	17	15	15	15	15	16	16	9	_		4	$\perp$	4	3		$\perp$	_						
The Bahamas	25	25			22	26		20						36	34	36	42	34		10	13	13	24	16 1	5 1	5 1	3 1	1 1	4 1	3 :	14	13	14	13			
Bahrain							23												38		36	39	40	38 4	2 3	9 4	1 4	) 4	2 4	5 4	48	46	42	39	36		
Barbados	26	28	28	27	28	28	27	26	27	28	28	30	28	30	30	29					24	25	25	28 3	1 3	0 2:	1 18	3 2	3 1	9 :	19	19	20	20			
Belarus		16	16			14	13	13	14	15	22	25	25	25	24	24		23	21	20	20	20	17	17			17	1	8 1	7 :	17	20		21	18		
Belgium	23	22	22	23	23	25	23	22	24	25	24	24	21	19	19	19	16	18	16	17	17	17	17	18 1	7 1	7 17	7 17	7 1	7 1	8 2	20	20	20	20	20		
Belize	34	24	35	42	34		29	25		36	41	40		38	41	35	41	29	23	23	28	23	22	23 2	2 2	1 20	0 2:	1	8 1	3 :	13	11	12	12	12		
Bermuda	12			18	11		31	9	15	18	17	15	18	21		21	7	7		12	11	13			3 1	4 10					_	15	12	11	10	13	
Bolivia																					73	_	_	67				Т		T	7						
Bosnia	$\top$					37	37	32	31	32	31	31													$\top$	$\top$	$\top$	$\top$	$\top$	$\top$	1	31			28		$\neg$
Brazil	35	35	34	35	36	_	34	+	34	33	32	32	33	33	32	31	28	27	28	28	27	26	26	25 2	4 2	2 20	0 19	) 1	9 1	9 :	_	18	18	18	17	18	$\dashv$
Brunei	ادد	رر	74	55	70	75	74	77	77	25	22	J-	,,	رر			25	17	14	18	17		-		7 1					_		15	12	15	16		$\dashv$
Bulgaria	20	21	20	21	19	19	19	21	22	21	20	20	20	20	21	23	25	28	28	28	29		_	_	0 2	_			_	_	_	35	30	32	10	$\dashv$	$\dashv$
Canada	11	11	12	12	11	_	10	_	11	11	12	12	12	12	12	12	12	13	12	12	11	_	_		0 1	_	_	_	_	_	_	10	10	عد ا		$\dashv$	$\dashv$
		11	12	12	11	12	10	10	11	11	12	12	12	12	12	12	12	13	12	12	11	10	11	11 1	0 1	1.	1	1	0 1	J .	_		_			+	$\dashv$
Cape Verde	42	26	20	2.	25		2-	2-	2-	2-	2.	2.	2.	2.1	24	24	20	10	45	1-	12	11	10	0				-			_	31	29			$\vdash$	$\dashv$
Chile	27	26	26	24	26		25	25	25	25	24	24	24	24	21	21	20	16		15	13		_		9 9							10	10		11		$\dashv$
China												22	20	17	13	15	15	16		14	16	-	24	_	5 !	_	_	_	_	_	-	12	11	10	8	7	_
Colombia	24	25	23	21	21		21	20	20	20	19	19	18	16	16	17	17	17	12	11	10	-	_		0 1		_			_	_	12	11	10		$\Box$	
Costa Rica	23	24	20	19	18	_	18		18	18	22	21	19	19	20	20	20	11	10	9	8	-	10		9 9		-	_		_	9	9	9	10	9		
Croatia						19	18		17	16	15	15	17	19	19	20	19	20	18	17	16	16	17	16 1	4 1	4 13	3 1	1 1	3 1	2 :	10	10	9	8	8		
Cuba	15	15	15	15	15	15	14	16	14	14	15	15	16	17	17	18	18	11	11	12	12	11	10	10 1	0 1	) 9	9	9	9 9	)	9	9	8	9	9		
Cyprus																				65	64			3	0 2	8 2	5 2	3 2	3 2	4 2	24	20	23	18	18		
Czech Republic							10	11	11	11	11	11	12	12	13	15	17	20	18	16	15	15	16	16 1	7 1	5 1	5 14	1 1	5 1	6 :	16	15	15	12	13	14	
Denmark	19	19	20	20	20	21	22	22	23	24	25	26	27	27	16	16	20	16	15	13	15			17 1							-	17	15	16	16		
Dominica	34	30	31	33	30	_	39	_	34	39	38	43	40	40	44	41	45	44	41	37	34		_	34 3			_		_	_	-	16	23	17	29		$\neg$
Dominican Republic	45	43	40		34	_	31	31	34	35	33	35	35		35	36	31	29	27	27	25	25	_		4 2	_			_	_	-	17	21				$\neg$
Ecuador	29	28	28		29	_	29	_	28	29	29	28	28	28	33	33	28	33	33	34	33			_	0 2	_	_	_	_	_	-	26	25	23	21		_
Egypt	53	20	20	23	23	23	23	49	20	23	23	50	51	20	22	22	20	22	دد	24	55	58			8 5	_		_	_	_	_	54	52	56	52	$\rightarrow$	-
El Salvador	22	27	31	40	39		<del>                                     </del>	49			35	33	34	24		32	30	32	32	29	28	_	_	_	9 2	_	_	_	_	_	_	31	33	36	54		-
	+	10			39	10	9	0		10		13		34 15	6	7	7	7	7	8	7	8	8		3 9		_				6	7	8	8	8	-	-
Estonia	+	10	10	-	+	10	9	9	9	10	12	13	15	12	U	/	/	/	/		/		_	_	_	_	_	_	_	_	_	_		0	0	-	-
Fiji														0	0	0	_	_		43					1 3				_	_	-	30	30			-	
Finland	19	20	20	-	20	_	21	9	10	9	9	9	9	8	8	8	5	5	4	4	4	4	4	_	5 !		_	_	_	5	5	5	5	4	5	_	_
France	25	25	25	25	24	_	23	23	22	22	22	22	22	22	22	23	22	22	21	21	21	-	21	_	0 2	_		_	_	_		22	23	23		_	_
Georgia		10	12			11	12	12	9	9	8	9	10		10	10	11	14		14	12	11		_	3 3	_	_	_	_	_	_	53	48	51	41		
Germany	23	23	23	23	22	22	23	22	22	21	21	18	17	17	17	17	17	17	16	16	17	17	17	17 1	6 1	5 10	5 1	7 1	7 1	7 :	17	16	16	16	16		
Ghana																					32						3:			$\perp$	_						
Greece	22	22	21	20	19	19	23	30	30	29	30	30	29	29	28	28	28	28	30	30	29	27	29	28 2	8 2	8 2	8 2	3 2	9 2	3 2	25	26	27	26	26		
Greenland																13	14	15	12	10	12	10	11	13 1	1 1	) 10	5 13	1	3 1	2 :	12	20	19	20			
Grenada					30	45			39	45	41	46	44	39	38	39	35					26	23	28 2	7 2	3 2!	5 2	3 2	8 2	1 :	18	15	16	15	21	19	
Guam															7	8	10	8	9	8	10	9	9	9 8	3 9	7	7	7	7 8	3 :	10	9	11				
Guatemala	20	27			25		28	28	29	30	29	32	33	34	31	30	30		29	30					9 2						_	23	22	22	22	$\neg$	$\neg$
Guyana					36		Г		23							26		28	30			18		13 1			5 10					17	19			$\vdash$	$\dashv$
Haiti	$\top$	55								1										54			_	45 5	_			Ť	Ť								$\dashv$
Honduras	54	49	59	74		1	t	37	35	41	35								Н	7.	Н		-	د ر.		+	+	1	2 1	2 .	11	11	9	9		$\dashv$	$\dashv$
Hungary	9	9	10		11	11	11		10	11	11	11	10	10	10	10	9	9	9	10	9	9	9	8 ;	7 8	3 7	7	-	7 7		7	6	7	6	6	6	$\dashv$
Iceland	_		_	_	+	_		+		7	8	6	7	6	_	8	7	6		6		8			-			1	_	_	-	-				12	11
India	16	10	_	9	9				1	-	_		_		6		_		7		7				7 7						9	9	10		10	12	11
	25	29	32		28		24	_		37	35	35	36	35	35	37	36	37		38	38				6 3							35	34	45			$\dashv$
Iran	46	47	44	50	53	49		50	-	-							73	70	65	58	58	57	1	1 2	2 1	9 17	7 1!	_		4 :	15	17	15	20	20	21	$\dashv$
Iraq	$\perp$																							_	1		_	4							Ш	$\Box$	
Ireland	10		10		9		9	9	9	9	9	9	9	8	9	9	9	9		10	9				0 9						8	8	8	8		$\sqcup$	
Israel	21	20	20	19			19			18		19	21			18	17	19	18		19			18 2	0 2	0 20			0 2	0 :		21	22	22	22		
Italy	12	12	12	12	12	13	13	12	12	12	12	12	12	12	12	13	13	13	13	13	13	13	12	12		13	2 1	2 1	1 1	1 :	12	12	12				
Incomplete.	36	36	32	29	30	29	30	28	27	29	33	31									23	29	32	23 1	7 2	0 1	4	Т	1	3 :	14	11					П
Jamaica			18			19				20			21	21	18	12	13	13	13	14		14			5 1			5 1				19	20	21			$\neg$
Jamaica Japan	17																							_	1 2		_	1		_		18	-				$\neg$
-	17			-	$\vdash$	20	18	18	18	17	17	11	12	11	11	11	11	11	11	15	13	14	14		9 1			2				33	34	16	15	12	$\dashv$
Japan Jordan	17	21	20						1 -0	1-1	-/		-					34		43	44				- 1	-   - '			1 4								-
Japan Jordan Kazakhstan	17	21	20			20				1		40	27	3/	26	21	21					11	- 1	- 1	- 1	- 1	- 1						71	10	-5	- 1	
Japan Jordan Kazakhstan Kiribati					10					-		40	37	34	36	31	34					41	20	10 1	7 1	5 10	2 1-	7 1	0 1	c .	1.4					$\dashv$	$\dashv$
Japan Jordan Kazakhstan Kiribati Kuwait		18	21	20	19	18	21	20	1-	10	10			22	21	28	25	25	22	24	22	21			7 1							15	17	22	17	c	=
Japan Jordan Kazakhstan Kiribati Kuwait Kyrgyzstan	18	18 19	21 18	20		18 17	21 15	20 16	15			20	20	22 22	21 24	28 24	25 23	25 21	22 21	24 20	22 11	21 9	8	8	3 8	7	7	7	7 (	5	7	15 7	17 7	22 7	17 7	8	
Japan Jordan Kazakhstan Kiribati Kuwait Kyrgyzstan Latvia	18	18	21 18	20	19	18 17	21	20	15 9	16 10				22 22	21 24	28 24	25	25	22	24	22 11	21	8	8		2 1	7 3 1:	1 1	7 ( 2 1		7			22	17	8	
Japan Jordan Kazakhstan Kiribati Kuwait Kyrgyzstan Latvia Libya	18	18 19 11	21 18 10	20		18 17 9	21 15 9	20 16 9	9	10	12	20 13	20	22 22 16	21 24 16	28 24 17	25 23 10	25 21 9	22 21 8	24 20 8	22 11 9	9 10	8	8 11 1	3 8	2 13 9	7 3 1: 5 9	7 1 1: 3 9	2 1: 6	1 :	7	15 7 10	17 7 8	22 7 6	17 7 6		
Japan Jordan Kazakhstan Kiribati Kuwait Kyrgyzstan Latvia	18	18 19	21 18 10	20	9	18 17 9	21 15	20 16 9	8		12	20	20	22 22	21 24 16 8	28 24 17 6	25 23	25 21	22 21 8 6	24 20	22 11 9	21 9 10 7	8 11 7	8 1 11 1 7 7	3 8	3 7 2 13 9 7	7 3 1: 5 9	1 1: 3 9	2 1: 6 7	5 1 :	7 11 7	15 7	17 7	22 7	17 7	8	

(Figure continues on next page)

	1980	1981	1982	1983	1984	1985	1986	1987	1988	1989	1990	1991	1992	1993		1995	1996			2000	2001		2003		2005	2006	2007	2008	2009	2010	2011	2012	2013	2014	2015
Ласedonia													20	$\overline{}$	_	19	19	17 1	6 1	7 16	16	17	15	26	27	19	20	20	18	20	22	21	22	ш	_
Лаdagascar					45	41	45	45	46	47	45	47	49	49	49	48																ш	ш	$\perp$	
Лаlaysia	47	46	39															31 3	0	34	36	35	36	37	36	35	34	33							
Maldives																				65	58	56	60	57	83		55	52		47	40	П	П	П	$\overline{}$
Лali		49			56									T												T					П	$\Box$	$\neg$		$\overline{}$
Лalta	20	22	19	20	19	21	28	27	21	13	13	13	12	11	13	10	10	10 1	1 1	3 11	9	11	11	8	9	9	9	7	7	9	10	13	9	8	_
			_	-	-	_	-	_	-				-			_		_	_	_		-	-	_	$\overline{}$	$\overline{}$		/	/		-		-		_
Mauritius	37	31	27	28	26	25	26	22	22	23		_	-	-		$\overline{}$	_	_	2 2		17	-	17	17	16	16	14	15	15	15	15	16	-	13	_
Лехісо	26	25	23	22	22	21	21	20	19	18	17	-	17	17	$\overline{}$	$\overline{}$	$\overline{}$		4 1		13	12	12	12	12	12	13	12	12	12	12	12	12	11	11
Лoldova		13	13			11	11	11	12	12	19	18	20	21	20	16	11	8	3 7	6	4	4	3	3	3	3	4	3	4	4	3	3	2	3	3
Mongolia															21									96	96	96	96	94		6		П	П	П	_
Montenegro																				30	33	31	32	29		27			30				$\neg$		$\overline{}$
Morocco								+	1									-+	_	3-	33	J-	J-	-5	55	-,		55	53	54	56	51	$\overline{}$		
				⊢	$\vdash$	-	╁	+	+		_	-	-	$\rightarrow$	$\dashv$	-	$\rightarrow$	$\rightarrow$	+	_	24	$\rightarrow$	$\rightarrow$	_	22	$\rightarrow$	_	22	22	54	30	21	$\vdash$	$\rightarrow$	_
Лоzambique				_	_	-	_	+	_					-	_	_	_	_		_	21										ш		$\longrightarrow$	_	_
Northern Mariana Islands																		2	5 3		14	25	24	22	25	18	17	24	19	25	25	23	ш		
Netherlands	12	12	14	15	15	14	14	13	14	15	15	15	15	17	17	17	16	16   1	6 1	7 18	18	18	18	17	17	17	17	17	17	17	16	17	17	17	17
New Zealand	5	5	5	5	5	5	5	5	5	5	6	6	5	6	5	5	5	5	3 3	4	4	4	4	4	4	4	4	4	4	4	4	4	4	5	$\overline{}$
Nicaraqua					Ť	Ť		1	22	23	=		$\overline{}$	$\overline{}$	23	$\overline{}$	_	_	5 1		13	_	11		11	12	13	13	11	11	9	10	9		
	_		<del> </del>	$\vdash$	+	1	+	+		رے					-5		ر_	-, 1	1	. 13	-5						_	ر ـ	-11		3	~~	- 3	$\rightarrow$	_
Vigeria														-													92								_
Vorway	22	21	22	22	22	22	11	11	11	11	12	12	12	13	13	13	12	12 1	3 1	3 14	14	14	15	15	16	16	17	17	17	17	17	18	19	18	_
)man			L	L	L	L	L	$\perp$						[	[				$\perp$		L				16	16	16		45	59		اے	ا_		
apua New Guinea	18												$\Box$	$\neg$	$\neg$	$\Box$	$\Box$		$\top$				Т		$\neg$	$\neg$	$\neg$					П	, – –	$\Box$	_
Palestine						Т								$\neg$	7			46 3	6 3	7 37	40	43	42	33	33		33	35	31		29	29	29	27	_
	26	27	25	26	26	25	2.4	22	26	25		$\vdash$		$\dashv$	$\dashv$		30	_	8 1		-	-	_	16	15	16	-			17	17	16	17	16	_
anama		27	25	26	_	25	24	23	26	25			$\dashv$	-	- 6	- 0	-	_	_	_	15	_	15	-		$\overline{}$	14	14	15		_	-	-		_
'araguay	36	35	37	39	40	39	35	36	36	34		32			-	$\overline{}$	_		1 3		30		32	28	27	24	26	25	24	23	21	22	-	21	_
'eru	23	23	24	26			50	53	49	49	51	52	46		-	42		_	0 3	_	33	-	30	30	61	64	24	25	27	26	25	25	25	24	
hilippines	21	27	26	25	24	21	24	20	21	22	23	24	28	25	26	26	25	22 2	2 2	2 20	20	15	18	20	21	15	15	15	15	15	15	18	,	Т	_
Poland	38	37	37	39	39	40	40	40	40	40	40	40	40	-		39	39		_	8 26	26	_	26	26	26	26	27	28	29	29	27	29	30	31	_
ortugal	29	29	30	30	23	23	24	24	25	24	_		$\overline{}$	$\overline{}$	_			26 2	6 2	_	24	$\rightarrow$	22	25	24	26	23	23	22	22	21	22	_	18	$\overline{}$
			_	_		-	-	_	_				-	_			_	_	_	_	_	$\overline{}$	_		-	$\overline{}$	$\overline{}$			_	_		21	10	—
uerto Rico	25	23	27	26	26	26	25	27	29	29	29	29	30	30		17	17	17 1	7 1	_	17		17	16	16	16	17	16	16	16	15	15	$\vdash$	_	_
(atar					86	86										30				100	35	100	100	36	33	32	35	40	34	38	39	42	37	39	
Romania	23	23	24	24	24	24	22	22	22	22	22	23	23	17	16	17	17	16 1	6 1	5 15	15	15	15	14	14	14	14	14	14	15	15	15	15	16	16
Russia	19	18	18	22	22	17	15	15	15	10	12	13	14	15	16	16	16	16 1	5 1	5 15	13	12	12	12	12	11	11	11	11	12	12	13	13	15	-
South Africa								_										_	9 3		34	-	33	32	32	33	33	33	33	33	33	33	32	32	
				┢	1	22	24	22	22	20	27	20	2.4	22	22	2.4	_			_										_	_	_		32	
outh Korea				-	-	33	31	32	32	29	27	28	24	22	23	24	25	26 2	5 2	5 21	19	15	16	17	19	19	18	19	19	19	19	18	18	-	
ão Tomé Príncipe						31	_	1						_	_			_	_												ш		$\longrightarrow$	$\rightarrow$	
audi Arabia																			4	5 46	45	48	49	50	48	48	52	53	54	54	55	57		$\Box$	
Serbia																		2	1 2	1 22	21	21	20	22	17	17	18	17	17	17	20	19	20	22	22
eychelles		29	29			34	35	30							T						24	24	24	25	25	25	23	23	27	24	22	24	23	23	$\overline{}$
ingapore	13	13	11	11	12	10	11	10	16	12	10	6	5	5	5	5	5	4	5 5	5 5	5	5	5	8	7	7	7	7	8	8	8	3	2	2	2
	10	13	11	11	12	10	11	10	10	12	10			-	_			_	_	_	_	_	_	_		-	-				0		-		
lovakia				<u> </u>	<u> </u>		_						19	$\overline{}$		19			9 1	_	16		15	15	17	24	19	10	10	11	ш	7	8	8	
lovenia						8	9	10	10	15	14	9	8	9	10	11	11	_	0 1	_	12	_	12	12	15	14	13	12	12	12	12	12		$\overline{}$	14
pain	24	23	24	24	22	23	22	21	21	21	21	20	20	20	19	19	19	17   1	7 1	7 17	17	17	17	17	17	17	17	18	16	15	15	15	15	15	
ri Lanka	48	48	55	48	50	50	49	54	53	53		56	56	52	53	50	48	45 4	5 4	4 40	39	39	37	36	39	37	33		35	35		$\Box$	П		_
t Lucia	42	38	-	31			38	34	34	41	34	_	29	$\overline{}$	_	31		_	9 3	_	20	$\overline{}$	25	21	29	27		29	16	21	16	16	17	15	_
	44	30	22	_		20	_		34	41		21	29	30	_	$\overline{}$	-	_			18	-		_	_	_	40	21			-	-			4-
aint Vincent & The Grenadines			32	28	46	38	32	41			37			-	_	$\overline{}$	_	_	1 2	_	_	-	18	15	17	12	12	-	28	22	19	20	-		17
uriname	46	42	34		33	31	31	29	33	32	31		32			29		_	8 2		21	-	20	22	23	17	17	19	17	18	19	21	-	23	
weden	12	13	13	14	14	14	14	11	12	11	12	12	12	13	13	13	13	13 1	4 1	4 14	14	14	14	14	14	14	15	15	15	17	16	16	15	15	16
witzerland	31	31	31	31	31	31	31	31	31	32	32	32	32	32	32	16	16	16 1	5 1	5 16	16	16	16	16	15	14	14	13	14	14	14	15	14		
yria	71			-	78	80		1	-		_			_	_			_	2 4	_	47	_	40	32	40	36	32	34	25	40			$\neg$		_
aiwan (Province of China)	/-			$\vdash$	,,	100	-	+	+			-	_		61	61	62	62 6					60	60		57				18	17	16	10	15	10
					-		-	-						_		-			_		_	-			55	5/	12	1/	1/	10	1/	10	15	15	12
ajikistan		17	17			23	26		24	21			$\overline{}$	31	_	$\overline{}$			6 3		34		32		34						ш	$\Box$	$\Box$	_	_
hailand	62	62	63	64	64	65	66	64			60	60	60		59	60	59	62 6	2 6	0 58		52	48	53	54	54	54	54	54	52	49	47	44	41	
onga					1							[	Ī				T		-1				46				I				1	l T	ıΤ		
rinidad and Tobago	21	19	18	18	18	19	18	17	18	17	19	18	19	18	19	19	20	20 2	0 1	0 10	10	9	9	10	10	11	12	12	12	11		$\Box$	$\neg$	$\neg$	$\overline{}$
unisia						Ť																							26		H	$\vdash$	35	$\dashv$	_
		-			50	-	1			-			-6	54	50	-6	-7			,	F2-		-6	(2)	CC	62	Co	(-	_	20	20	22		$\rightarrow$	_
urkey				54	56			55	55	54	56		_	_				_	5 5		53		56	63	60	62	61	62	20	20	-	22	15	_	_
urkmenistan		12	13			13	13	15	15	17	20	17	18	17	20	20	21	25 2	8	17	15	16	15	15	17	19	20	20	20	20	22	21	24	24	
nited Arab Emirates	_ 7	L	L	L	$L^{-}$	1	$\perp$	1	L	LΠ	LΠ	L T	_ 1	_ T	_ T	_ 7	_ ⊺	_ [	$_{\perp}\Gamma$		$\perp$	L T	_ T	_ T	_ 1	51	49	_ 7	L	LΠ	LΠ	ᆸᅦ	LТ	_ T	L
K	6	7	7	6	6	6	6	6	6	6	6	6	6	7	8	8	8	9	9 9	9	9	9	9	9	9	9	9	9	9	9	8	8	8	8	8
ISA	10	10	10	11	11	12	13	12	12	11		_	$\overline{}$	11	_	11	-	_	2 1		12		12	13	13	13	13	13	13	13	13	13	-	13	
	10		_	11	11	_	+	_	_				-	$\rightarrow$	_	$\overline{}$	$\overline{}$	_	_	_	_	-	-	-	$\overline{}$	$\overline{}$	$\overline{}$	-		_	-	-	13		
lkraine		14	14		_	12	12	14	16	18					$\overline{}$				7 1		16	-	18	18	13	13	12	12	11	11	10	10	ل	10	_
ruguay	24	23	23	25	26	25	25	25	25	24		21		26	25	26	26	20 2	1 2	2 20	20	21	22	22	21	22	23	23	24	24		26	24	24	
zbekistan		16	16			14	15	15	16	15	15	16	16	17	17	17	19	20 2	0 2	0 19	20	23	24	12	11				9	10	10	10	11	13	
	28	28	_	20		30	30		26	26	18		-	-	18			_	3 1		10		11	11	10	11	11	11	12	11	-	11	11		_
enezuela		20	20	20	-	30	50	21	20	20	10	-	10	$\overline{}$	$\overline{}$	_					_	-	$\rightarrow$	$\rightarrow$	$\overline{}$	$\overline{}$	$\overline{}$			_	_	18		$\rightarrow$	_
					1		1											10 1																	
/enezuela /irgin Islands Cimbabwe	23										25					10 39	11	10 1	1 1	) 11	12	11	11	10	12	12	9	11	13	14	14	10	$\Box$	$\perp$	

 $\textit{Figure 1:} \ Percent of garbage coded deaths in GBD \ levels \ 1 \ and \ 2 \ for \ all \ ages \ by \ country \ and \ year, \ 1980-2016$ 

Cells are colour-coded by percent of data redistributed in a given country-year from garbage coding to a likely underlying cause of death. Blank white cells indicate lack of vital registration. Major garbage codes are causes of death that are redistributed onto Level 1 or 2 of the GBD cause hierarchy. Countries without vital registration for 1980-2016 are not listed. High percentages of vaguely coded deaths highlight the importance of improvements in accurate reporting of mortality data to avoid redistribution of deaths to broad level causes.

The GBD cause hierarchy allows redistribution of garbage codes across different levels of specificity. For example, the garbage code "cancer, unspecified" contains sufficient detail to be redistributed across all cancers (at Level 3 of the cause hierarchy). We distinguish four levels of garbage codes based on the levels of the GBD cause hierarchy across which they are redistributed. Major garbage codes are those that are redistributed across causes that span Levels 1 and 2 of the GBD cause hierarchy such as heart failure or sepsis. Figure 1 shows the proportion of major garbage codes in VR data by locationyear. The fraction of deaths assigned to major garbage codes varies widely, even across high SDI countries. Because of the potential for bias, data sources with location-years with more than 50% of deaths assigned to major garbage codes were excluded from the GBD analysis. Additional details on garbage code redistribution can be found in appendix 1 (p 19).

# Data completeness assessment

We assessed VR completeness by location-year as part of the GBD 2016 all-cause mortality analysis.<sup>21</sup> Due to the potential for selection bias in incomplete VR, we excluded VR sources that were less than 50% complete in any given location. We also characterised sources as non-representative if they were estimated to be 50–70% complete. We used completeness estimates to inform variance of our statistical models, with lower completeness resulting in higher variance. Ultimately, all included sources were adjusted to 100% completeness by multiplying the cause fraction for a given location-age-sex-year by the estimated all-cause mortality for that location-age-sex-year. Appendix 1

	Data quality rating	1980-84	1985-89	1990-94	1995-99	2000-04	2005-09	2010-16	1980-2016
Afghanistan	****	0.0	0.0	0.0	0.0	4.6	33.5	0.0	5.4
Albania	****	0.0	65-9	67-0	71.3	65.8	56.8	45.0	53-1
Algeria	****	0.0	0.0	0.0	0.0	0.0	16.8	0.0	2.4
American Samoa	***	0.0	0.0	0.0	78-6	81.0	83.7	71.0	44-9
Andorra	****	0.0	0.0	0.0	0.0	0.0	0.0	0.0	0.0
Angola	****	0.0	0.0	0.0	0.0	0.0	0.0	4.3	0.6
Antigua and Barbuda	****	51.8	71-4	72.3	80-0	79.8	79-2	73.6	72.6
Argentina	****	76.5	69.8	68.5	67-6	66.7	65-6	67.8	68-9
Armenia	****	69.9	76-4	82.1	81.8	87-4	90.8	91.9	82-9
Australia	****	93.1	93.1	92.4	92.4	91.3	90.5	90-3	91.9
Austria	****	89.5	90.6	89.3	88-6	91.9	90.8	89-2	90-0
Azerbaijan	***	71.7	74-0	79.7	74-3	73.2	42.9	0.0	59-4
The Bahamas	****	74-6	79.7	63.8	78-0	80-2	79.8	77-6	76-3
Bahrain	***	0.0	76.5	0.0	62-2	55.0	51.8	63.8	44-2
Bangladesh	***	2.8	4.4	23.6	4.1	10.2	6.3	38.6	12-9
Barbados	*** <b>*</b>	72.6	73.6	72.5	70.7	75.8	82.1	81-4	75.5
Belarus	****	81-4	86.6	77.1	79-9	83.0	82.7	82.6	81.9
Belgium	****	77-0	77-2	81.1	84-1	83.1	83.0	80-2	80-8
Belize	****	54.0	56.9	46.8	76.9	71.6	80.7	84.7	67-4
Benin	****	0.0	0.6	0.0	0.0	0.0	0.0	0.0	0.1
Bermuda	****	89.0	86.5	84.7	90.9	89-4	86-4	90.5	88-2
Bhutan	****	0.0	0.0	0.0	0.0	0.0	0.0	0.0	0.0
Bolivia	****	0.0	0.0	0.0	0.0	12-4	0.0	0.0	1.8
Bosnia and Herzegovina	****	0.0	64-4	64.5	0.0	0.0	0.0	68-8	28-3
Botswana	****	0.0	0.0	0.0	0.0	0.0	0.0	0.0	0.0
Brazil	*** <b>*</b>	58-3	62-4	65.0	69.8	75.0	80-4	82.7	70-5
Brunei	***	0.0	0.0	0.0	85.4	82.9	81.9	81.8	47-4
Bulgaria	*** <b>*</b>	80-4	80.7	79.7	76-0	71.8	73.5	70-3	76.1
Burkina Faso	***	0.2	0.0	0.0	4.6	5.6	4.6	0.3	2.2
Burundi	****	0.0	0.0	2.3	0.0	0.0	0.0	0.0	0.3
Cambodia	****	0.0	0.0	0.0	0.0	1.6	3.5	0.0	0.7
Cameroon	****	0.0	0.0	0.0	0.0	0.0	0.0	0.0	0.0
Canada	****	88.6	89.8	88-3	88-2	89-6	90.1	90.1	89-3
Cape Verde	****	58-3	0.0	0.1	0.0	0.0	0.0	69.7	18-3
Central African Republic	***	0.0	0.0	0.0	0.0	0.0	0.0	0.0	0.0
							(Ta	ble 1 continue	s on next page

	Data quality rating	1980-84	1985-89	1990-94	1995-99	2000-04	2005-09	2010-16	1980-2016
(Continued from previou									
Chad	****	0.0	0.0	0.0	0.0	0.0	0.0	0.0	0.0
Chile	<b>★★★★</b> ☆	75.5	75.1	76.6	84.8	90.9	90-3	90-0	83.3
China	***	0.0	0.0	71.7	70-5	73-0	72.6	69-3	51.0
Colombia	<b>★★★★</b> ☆	71.7	73-3	75-3	84.5	86-0	86-3	87-8	80.7
Comoros	***	0.0	0.0	0.0	0.0	0.0	0.0	0.0	0.0
Congo (Brazzaville)	****	0.0	0.0	0.0	0.0	0.0	0.0	0.0	0.0
Costa Rica	****	79.8	81.8	80-2	91.2	91.8	89.8	90.8	86.5
Côte d'Ivoire	***	0.0	1.0	1.0	0.0	0.0	0.2	0.2	0.4
Croatia	<b>★★★★</b> ☆	0.0	82.7	83.7	80.7	84-1	86.5	87.9	72.2
Cuba	****	84.6	84.6	83.2	88-3	90-1	91.0	91.5	87.6
Cyprus	***	0.0	0.0	0.0	28.7	58-3	66.7	66.5	31.5
Czech Republic	****	0.0	90.3	89-4	84.8	85.1	84.8	87.8	74.6
Democratic Republic of the Congo	***	0.0	2.3	2.9	0.0	0.0	0.0	0.0	0.7
Denmark	****	80.6	78.8	84.0	86.7	85.3	84.1	84.6	83.5
Djibouti	****	0.0	0.0	0.0	0.0	0.0	0.0	0.0	0.0
Dominica	****	70-4	61.5	62.1	62.9	69.5	85.3	83.6	70.7
Dominican Republic	***	56.3	56.3	45.8	54.0	58.9	58.2	67.2	56.7
Ecuador	****	71.6	68.1	67.7	63.7	61.6	66.4	68-2	66.8
Egypt	****	33.3	46.9	43.7	0.0	42.9	40.6	48.4	36.5
El Salvador	*****	72·8	0.0	57·8	63.4	65.6	66.6	64.0	55·7
		0.0	0.0	0.0	0.0	0.0	0.0	0.0	0.0
Equatorial Guinea	****								
Eritrea	***	0.0	0.0	0.0	0.0	0.0	0.0	0.0	0.0
Estonia	****	89.0	90.9	93.7	93.0	92.0	93.8	93.8	92.3
Ethiopia	****	0.0	1.1	2.3	0.6	4.8	46.6	45.5	14-4
Federated States of Micronesia	***	0.0	0.0	0.0	0.0	0.0	0.0	0.0	0.0
Fiji	***	0.0	0.0	0.0	33-2	56-6	58-8	63-4	30-3
Finland	****	81-1	90.5	91.6	95.7	95.7	94.5	95.6	92.1
France	<b>★★★</b> ☆	76-2	78.0	78-1	78.7	79-1	79.4	77-9	78-2
Gabon	****	0.0	0.0	0.0	0.0	0.0	0.0	0.0	0.0
Georgia	****	85.9	83.2	78-0	74-2	77-6	51.2	58.7	72.7
Germany	<b>★★★★</b> ☆	77.5	78-2	83.1	83.9	83-2	83.6	84.0	81.9
Ghana	****	0.0	0.1	1.6	0.9	8-6	20.8	0.5	4.6
Greece	<b>★★★★</b> ☆	79.7	81.1	71.3	71.9	72-2	76.5	74-1	75-3
Greenland	***	0.0	0.0	0.0	90-2	89.7	89.7	87.8	51-1
Grenada	****	69-9	61-4	62-0	60.7	77-3	76-3	83.8	70-2
Guam	***	0.0	0.0	89.0	85.9	77-1	71.8	66.1	55.7
Guatemala	<b>*</b> ***	79-2	70.5	71.5	70.8	67-9	70-7	73-4	72.0
Guinea	***	0.0	0.0	0.0	3.3	0.0	0.0	0.0	0.5
Guinea-Bissau	****	0.0	0.0	0.1	1.1	0.0	0.0	0.0	0.2
Guyana	****	51.5	71.7	64.0	66-2	79.0	77-7	73.5	69.1
Haiti	****	19.3	1.4	1.1	10-6	4.6	0.0	0.0	5.3
Honduras	****	31.7	36.9	35.6	0.4	0.0	12.4	13.9	18.7
Hungary	****	90.6	89.3	89.9	90.8	92.6	93.3	93.6	91.4
Iceland	****	91.3	92.8	94.0	94.1	93.5	92.8	91.4	92.8
India	****	3.6	3.5	3.7	4.9	5.2	52.8	49.1	17.5
Indonesia			0·0						
	****	0.1		1.3	0.4	0.1	42.8	56.7	14.5
Iran	***	13.3	13.0	0.0	31.3	91.5	60.7	71.7	40.2
Iraq	***	0·0 90·1	0.0 91.1	0·0 91·5	0·0 90·7	0·0 90·6	32·2 92·5	0·0 92·4	4·6 91·3
Ireland	****								

	Data quality rating	1980-84	1985-89	1990-94	1995-99	2000-04	2005-09	2010-16	1980-2016
(Continued from previous	page)								
Israel	****	80.9	81.7	82.8	83.3	81.8	80.2	79.0	81-4
Italy	****	88.5	87-8	87.7	87-3	88.2	88.7	87.7	88-0
Jamaica	***	64.6	66.1	55.8	0.0	68-4	77-2	75.7	58-3
Japan	*** <b>*</b>	82.5	80.8	80.5	87-6	84.9	84-3	81.2	83.1
Jordan	***	0.0	0.0	0.0	1.0	68-2	76-3	64-2	30.0
Kazakhstan	<b>★★★</b> ☆	76-3	81.5	89.5	89.0	82-2	77.8	86-1	83.2
Kenya	***	0.0	2.8	0.0	0.5	5.1	5.4	0.8	2.1
Kiribati	★★☆☆☆	0.0	0.0	43.7	69.1	34.4	0.0	0.0	21.0
Kuwait	<b>★★★★</b> ☆	81.5	82.0	75.6	78.1	83-4	85.0	83.5	81.3
Kyrgyzstan	<b>★★★★</b> ☆	71.0	76-4	71.0	73.0	85.9	87.7	90.9	79-4
Laos	***	0.0	1.3	0.0	0.0	0.0	0.0	0.0	0.2
Latvia	****	90.6	91.4	87.9	92.0	91.1	89.2	93.8	90.8
Lebanon	****	0.0	2.2	0.0	0.0	0.0	0.0	0.0	0.3
Lesotho	****	0.0	0.0	0.0	0.0	0.0	0.0	0.0	0.0
Liberia	****	2.2	2.3	3.6	0.0	0.0	0.0	0.0	1.2
Libya	****	0.0	0.0	0.0	0.0	0.0	3.6	0.0	0.5
Lithuania	****	87.6	92.2	91.7	94.7	92.6	93.1	94.4	92.3
Luxembourg	****	86.4	86.7	85.3	84.9	82.2	78.2	82.0	83.7
Macedonia	***	0.0	0.0	80.1	81.5	81.6	78.9	74.6	56.7
Madagascar	****	2.7	3.3	2.3	2.2	0.0	0.0	0.0	1.5
Malawi	****	0.0	2.8	0.0	0.6	2.2	3.8	0.4	1.4
Malaysia	***	19-3	0.0	0.0	32.0	36.5	40.8	0.0	18.4
Maldives	***	0.0	0.0	0.0	0.0	44.1	48-4	60.2	21.8
Mali	****	4.3	0.0	0.0	0.0	0.0	0.0	0.0	0.6
Malta	****	81.0	84.5	88.4	90.0	89.0		90.9	88.1
Marshall Islands	****	0.0	0.0	0.0	0.0	0.0	93.0	0.0	0.0
Mauritania	****	0.0	0.0	0.0	0.0	0.0	0.0	0.0	0.0
Mauritius		73.8	78.5	78.7	78-2	83.0	84.7	85.3	80.3
Mexico	****								
Moldova	****	65.2	71.9	72.7	76.7	79.4	81.7	88-1	76·5 86·1
	****	83.9	87-1	77.2	84-8	90-0	89.6	90.3	
Mongolia	****	0.0	0.0	62.9	0.0	3.3	4.6	81.4	21.8
Montenegro	****	0.0	0.0	0.0	0.0	70.6	72.9	0.0	20.5
Morocco	****	0.0	17-0	0.0	0.0	0.0	37.9	14.3	9.9
Mozambique	****	0.0	0.0	0.0	0.1	7.0	56.6	0.0	9.1
Myanmar	***	0.0	0.0	0.0	0.0	0.0	2.8	0.0	0.4
Namibia	***	0.0	0.0	0.0	0.0	0.0	0.0	0.0	0.0
Nepal	***	2.9	2.7	0.0	0.6	0.6	8.9	0.0	2.2
Netherlands	****	88-2	85.8	84.9	84.0	82.3	83.3	83.3	84.5
New Zealand	****	95-2	95.0	94.7	96.7	96-4	96.3	95.7	95.7
Nicaragua	***	0.0	55.8	59-4	66.1	71.7	78.7	84.9	59.5
Niger	***	0.0	0.0	0.0	0.0	0.0	35-9	0.0	5.1
Nigeria	****	0.0	0-0	4.0	0.0	0.0	0.1	3.8	1.1
North Korea	***	0.0	0.0	0.0	0.0	0.0	0.0	0.0	0.0
Northern Mariana Islands	***	0.0	0-0	0.0	75-3	75-3	72-3	55-2	39.7
Norway	****	78-6	89-2	88-4	88-3	86-4	84.2	83-0	85-4
Oman	****	0.0	0.0	0.0	0.0	0.0	71.0	33.0	14-9
Pakistan	****	0.0	2.9	1.4	0.0	0.8	11.5	0.0	2.4
Palestine	★★☆☆☆	0.0	0.0	0.0	29.0	29.1	28.2	29.7	16-6
Panama	<b>★★★</b> ☆	69-2	71.6	0.0	79.0	82-2	84.1	84.1	67-2
Papua New Guinea	****	8-2	3.4	0.0	0.0	0.0	0.0	0.0	1.7
							(Tal	ole 1 continue	es on next page

	Data quality rating	1980-84	1985-89	1990-94	1995-99	2000-04	2005-09	2010-16	1980-2016
(Continued from previou	s page)								
Paraguay	★★★☆☆	55.1	51.4	59.0	62.6	60.0	62.6	65.7	59.5
Peru	★★★☆☆	58-9	34-4	36.5	48-2	60-3	60-2	60-4	51.3
Philippines	<b>★★★★</b> ☆	71.7	73.8	65.8	65.9	72.6	72.4	71.8	70.6
Poland	<b>★★★★</b> ☆	62.5	60-3	60-4	71.6	74-2	73.6	71.9	67.8
Portugal	<b>★★★★</b> ☆	76.8	77.1	76.1	74-2	78.8	77·5	79.8	77.2
Puerto Rico	****	77-1	74-6	79-9	83.4	84.0	84-0	84.7	81.1
Qatar	***	8.4	10.0	0.0	51.6	48.2	56.2	44.0	31.2
Romania	****	77-4	78.5	83.3	84.8	85.5	86.2	85.5	83.0
Russia	****	81.6	88.4	87.8	84.6	87.6	88.9	88.4	86.8
Rwanda	****	0.0	0.0	0.0	0.0	0.0	2.5	0.0	0.4
Saint Lucia	****	69.3	66-2	70-6	72.5	79-2	78.4	85.2	74.5
Saint Vincent and the Grenadines	****	71.6	61.1	58-6	79.0	81.0	83.0	87.5	74.5
Samoa	****	0.0	0.0	0.0	0.0	0.0	0.0	0.0	0.0
Sao Tomé and Príncipe	****	0.0	69.0	0.0	0.0	0.0	0.0	0.0	9.9
Saudi Arabia	***	0.0	0.0	0.0	26.3	31.7	34.6	34.5	18.2
Senegal	****	2.0	2.4	2.6	2.5	0.0	0.0	0.0	1.4
Serbia	***	0.0	0.0	0.0	73.1	75.1	79.7	77-9	43.7
Seychelles	***	69.9	63.6	0.0	0.0	75.9	77.0	78-1	52.1
Sierra Leone	****	0.0	0.0	3.8	0.0	0.0	0.0	0.0	0.5
Singapore	****	89.1	89.6	95.0	95.3	95.1	92.5	97.8	93.5
Slovakia	***	0.0	0.0	82.4	82.7	85.2	90.3	92.9	61.9
Slovenia	****	0.0	89.4		88.8	88.3	90·3 87·4	87.3	76.0
Solomon Islands	****	0.0	0.0	91·1 0·0	0.0	0.0	0.0	0.0	0.0
Somalia	***	0.0	0.0	0.0	0.0	0.0	0.0	0.0	0.0
South Africa	****	0.0	0.0	0.0	45.2	51.9	52.6	57.0	29.6
South Korea		0.0	57.8	74.6		84.6		80.9	65.0
South Sudan	***	0.0		0.0	75·3 0·0		81·5 0·0	0.0	0.0
			0.0			0.0			
Spain	****	76.7	78.9	80.1	83.3	83.2	84.0	85.4	81.7
Sri Lanka	****	51.8	50.9	46.5	55.5	63.6	67.4	65.5	57-3
Sudan	***	0.0	0.0	0.0	0.0	0.0	0.0	0.0	0.0
Suriname	****	59.7	62-1	58.6	58.5	66.0	64.9	65.1	62-1
Swaziland	****	0.0	0.0	0.0	0.0	0.0	0.0	0.0	0.0
Sweden	****	87.6	88-4	88.0	87.0	85.9	85.4	84.8	86.7
Switzerland	****	69.3	69-2	68-3	84.6	84-4	86.6	86-1	78-4
Syria	***	29-2	15.8	0.0	54.5	59-2	70.0	59.6	41-2
Taiwan (province of China)	***	0.0	0.0	37-2	37:3	39.4	83.9	84.5	40.3
Tajikistan 	***	67-1	61.0	68.8	53.7	46-4	47.7	0.0	49-2
Tanzania	****	0.0	3.1	1.9	1.8	4.9	2.6	0.0	2.1
Thailand	***	28-4	27.1	33.9	47.7	47.7	52.0	57.5	42-1
The Gambia	***	3.2	2.6	2.5	1.1	0.9	1.3	0.0	1.7
Timor-Leste	***	0.0	0.0	0.0	0.0	0.0	0.0	0.0	0.0
Togo	****	0.0	0.0	0.0	0.0	0.0	0.0	0.0	0.0
Tonga	***	0.0	0.0	0.0	0.0	53.6	0.0	0.0	7.7
Trinidad and Tobago	****	79-2	80-3	81-4	89.6	90.5	89-6	89-0	85.7
Tunisia	****	0.0	0.0	0.0	0.0	0.0	28-8	24.7	7.6
Turkey	***	16-9	20.7	22.1	24.9	37-4	72.8	84-4	39-9
Turkmenistan	<b>★★★★</b> ☆	83.9	86-0	79.7	74.1	65.5	66.8	70-6	75.2
Uganda	****	0.0	0.0	0.0	0.0	0.0	2.7	0.0	0.4
							(Tal	ole 1 continue	s on next pag

	Data quality rating	1980-84	1985-89	1990-94	1995-99	2000-04	2005-09	2010-16	1980-2016
(Continued from previou	ıs page)								
Ukraine	****	84.7	87.8	81.0	83.5	83.8	89.0	90-4	85.7
United Arab Emirates	****	0.0	0.0	0.0	0.0	0.0	36.5	0.0	5.2
UK	****	93.1	93.9	93.9	91.9	91.4	91.4	91.3	92-4
Northern Ireland	****	91.5	93.6	93.8	93.6	91.7	91.9	92.5	92.6
Scotland	****	94.3	93.9	93.1	92.4	93.7	93.4	93.0	93-4
Wales	****	90-2	93.5	92.5	93-2	92.0	91.9	92-2	92-2
England	****	93-4	94.0	94.0	91.7	91.1	91.2	91.9	92.5
USA	****	90-3	89-0	89.5	88-8	88-0	87-3	86-9	88.5
Uruguay	*** <b>*</b>	76-3	75.6	77-2	79.1	79-2	78-6	75.7	77-4
Uzbekistan	<b>★★★★</b> ☆	82.6	85-2	80.0	72.1	61-1	63.0	65-3	72-8
Vanuatu	***	0.0	0.0	0.0	0.0	0.0	0.0	0.0	0.0
Venezuela	★★★★☆	79-2	74.3	81.9	87.8	89.9	89.5	89.0	84.5
Vietnam	$\star$ $\Diamond$ $\Diamond$ $\Diamond$ $\Diamond$	0.0	0.5	0.1	0.4	0.0	44.1	3.4	6.9
Virgin Islands	***	73-2	0.0	81.6	84.9	72.0	67-9	60-5	62-9
Yemen	\$	0.0	0.0	0.0	0.0	0.0	0.0	0.0	0.0
Zambia	$\star$ $\diamond$ $\diamond$ $\diamond$ $\diamond$	0.0	0.0	0.0	0.0	0.0	5.4	5.5	1.6
Zimbabwe	***	0.0	0.0	32.5	35-3	0.0	23.8	0.0	13.1

Maximum values of percent well certified within each 5-year interval, as well as a data quality rating from 0 to 5 stars and the percent well certified over the entire time series (1980–2016) are shown for each country. "Percent well certified" is calculated as described in appendix 1 (p 31). Values of 0 indicate no vital registration or verbal autopsy data with sufficient detail for the 5-year interval. Countries are given 0 to 5 stars depending on the percent well certified for the full time series (1980–2016). Classification is as follows: 85–100%, 5 stars; 65–84%, 4 stars; 35–64%, 3 stars; 10–34%, 2 stars; >0–9%, 1 star; 0%, 0 stars. Instances in the table that show 1 star despite all zeros in percent well certified are a result of very small values that round to 0 at one decimal place.

Table 1: Data quality rating from 0 to 5 stars, maximum percent well certified per 5-year interval and percent well certified across time series by country, 1980-2016

To download the data in this table, please visit the **Global Health Data Exchange** (GHDx) at: http://ghdx.healthdata.org/node/311076

(p 291) shows VA and VR availability and completeness by country from 1980 to 2016.

For GBD 2016, we developed a rating system that applies a level of 0 to 5 stars to describe the quality of data available for each country over the full time series from 1980 to 2016. These ratings were not used to directly adjust estimates; instead they provide context for interpreting the overall reliability of cause of death estimation for a location. Ratings were based on the fraction of deaths "well certified" in each location and time period; the latter was defined by six 5-year intervals and a terminal interval of seven years from 2000 to 2016. To qualify as well certified for each interval, we multiplied three measures: (1) completeness of death registration; (2) fraction of deaths not assigned to major garbage codes; and (3) fraction of deaths assigned to detailed GBD causes. Subnational VA data were multiplied by 0.10 because they might differ substantially from national results if they were available. VA data were further adjusted by 0.64, or the published chance-corrected concordance for physician-certified VA compared with medical certification of death.23 The percent of data well certified by location is provided in table 1: additional details on the selection of adjustment factors are in appendix 1 (p 31). By location and time interval, we assigned the following stars using bins that were arbitrarily selected but meant to capture a range of quality from highest to lowest: 5 stars if percent of data well certified equaled or exceeded 85%; 4 stars for 65% to less than 85%; 3 stars for 35% to less than 65%; 2 stars for 10% to less than 35%; 1 star for greater than 0% to less than 10%; and 0 stars for 0%. More detail on the calculations is provided in appendix 1 (p 31).

### Cause of death estimation

In GBD, the vast majority of cause of death estimates are modelled using the Cause of Death Ensemble model (CODEm). Due to their unique epidemiology or known biases, a subset of causes of death are modelled using alternative estimation strategies: negative binomial models for relatively rare causes, incidence and case fatality models, subcause proportion models, and prevalence-based models. The estimation of HIV/AIDS also requires a different modelling approach;<sup>21</sup> and in previous publications.<sup>3,21,24</sup> Due to lags in reporting, estimates for the most recent years rely more on the modelling process. Additional details on CODEm and all alternative estimation strategies are provided below and in appendix 1 (p 33 and p 35).

Major methodological changes from GBD 2015 were made for several models in GBD 2016: the distribution of antiretroviral therapies (ART) in countries with high HIV/AIDS prevalence were modelled based on an empirical pattern derived from household studies rather than on the assumption that ART was allocated to those individuals most in need; tuberculosis was modelled for prevalence of disease and then for prevalence of latent

infection, which were then used as covariates for the CODEm model; malaria in high-endemicity Africa was estimated using a pixel-level geospatial model, while malaria outside of Africa was estimated using a new suite of spatiotemporal covariates in CODEm; and cancer mortality-to-incidence data inclusion and modelling were revised to better capture the likely effects of worse access to treatment in lower-SDI settings.

#### CODEm

CODEm, used for 177 causes of death for GBD 2016, is the GBD cause of death estimation approach in which a large number of model specifications are systematically tested in terms of functional forms and permutations of relevant covariates which are subsequently used to predict true levels for each cause of death.<sup>25,26</sup> CODEm uses multiple iterations of cross-validation tests to evaluate the out-ofsample predictive validity of model variants that met predetermined requirements for direction and significance of regression coefficients. These models were then combined into a weighted ensemble model, with models performing best on out-of-sample prediction error of both levels and trends weighted highest. Additional details of the methods used to develop these ensemble models are provided in appendix 1 (p 33). Independent CODEm models were run for each cause of death by sex, and separately for countries with and without extensive complete VR data. All data were included in models for countries without extensive VR coverage to enhance predictive validity; data from countries without extensive VR coverage were excluded from models for countries with this coverage to avoid inflation of uncertainty.

# Negative binomial models

We used negative binomial models for nine causes of death (other intestinal infectious diseases; upper respiratory infections; diphtheria; varicella and herpes zoster; schistosomiasis; cysticercosis; cystic echinococcosis; ascariasis; and iodine deficiency) for which death counts are typically very low, or might frequently have zero counts in high-SDI countries.

## Incidence and case fatality models

For causes in locations with insufficient data from VR or VA data, we used incidence and case fatality models—also known as natural history models—separately estimating incidence and case fatality rates and then combining them to produce estimates of cause-specific mortality. We used incidence and case fatality models for 14 causes: measles; visceral leishmaniasis; African trypanosomiasis; yellow fever; syphilis (congenital); typhoid fever; paratyphoid fever; whooping cough; Zika virus disease; and acute hepatitis A, B, C, and E. We also used an incidence and case fatality model for malaria incidence in sub-Saharan Africa as produced by the Malaria Atlas Project and age-sex-specific case fatality rates from available data.<sup>27</sup>

# Subcause proportion models

For some causes—meningitis, maternal disorders, liver cancer, cirrhosis, and chronic kidney disease—data other than VR data provide considerable additional detail (eg, end-stage renal disease registries), or data are reported in too few places to be modelled directly in the CODEm framework. In these cases, we first estimated the parent cause using CODEm and then estimated subcauses by each age-sex-location-year using the Bayesian meta-regression tool DisMod-MR 2.1, developed for the GBD studies.<sup>21,26,28</sup>

#### Prevalence-based models

An increased likelihood of reporting Alzheimer's disease and other dementias, Parkinson's disease, and atrial fibrillation and flutter as underlying causes of death on death certificates has resulted in an apparent large increase in death rates associated with these diseases. The absence of a parallel increase of the same magnitude in reported rates of age-specific prevalence of these diseases supports the view that these changes are reporting artefacts rather than true changes in epidemiology. Because the redistribution algorithms used to build the cause of death database for previous iterations of GBD did not seem to adequately capture this trend in death certification over time for these causes, estimates for these three causes for GBD 2016 were derived from prevalence surveys and from estimates of excess mortality based on deaths certified in countries with the greatest proportion of deaths allocated to the correct underlying cause of death in recent years. The derivation of causespecific mortality rates from prevalence and excess mortality models was completed in DisMod-MR 2.1.

### CoDCorrect algorithm for combining estimates

After generating underlying cause of death estimates and accompanying uncertainty, we combined these models into estimates that are consistent with the levels of allcause mortality estimated for each age-sex-year-location group using a cause of death correction procedure (CoDCorrect). Using 1000 draws from the posterior distribution of each cause and 1000 draws from the posterior distribution of the estimation of all-cause mortality, we used CoDCorrect to rescale the sum of cause-specific estimates to equal the draws from the allcause distribution (appendix 1 p 280). We introduced a change in the CoDCorrect algorithm to take into account that deaths from Alzheimer's disease and Parkinson's diseases are more likely miscoded to lower respiratory infections, protein-energy malnutrition, other nutritional deficiencies, cerebrovascular disease, interstitial nephritis and urinary tract infections, decubitus ulcer, and pulmonary aspiration and foreign body in airway than other causes (see appendix 1 p 279 for details).29-31

Fatal discontinuities occur when events such as military operations or terrorism, natural disasters, major transportation accidents, or large infectious disease out-

breaks lead to abrupt departures from expected mortality rates in a given location. To capture these events, we used VR data for locations assigned a 4-star or 5-star data quality rating over the period from 1980 to 2016. For locations with a 3-star rating or lower (122 of 195 locations), we used the Uppsala Conflict Data Program for military operations and terrorism;14 the Centre for Research on the Epidemiology of Disasters' International Emergency Disasters Database for natural disasters, transport accidents, fires, exposure to mechanical forces (eg, building collapses, explosions), and famine;32 and the Global Infectious Diseases and Epidemiology Network for cholera and meningococcal meningitis. The latter two infectious diseases were included as fatal discontinuities for GBD 2016 because CODEm smooths year-to-year irregularities in deaths from these causes and thus risks underestimating their effects. There is frequently a lag in reporting and data publishing for the most recent years, so we used supplementary data sources, including news reports, when gaps existed for known fatal discontinuities. Detail on the data and analytic approaches used for fatal discontinuities is available in appendix 1 (p 39).

#### YLL computation

As for GBD 2015, we calculated the years of life lost (YLLs)—a measure of premature mortality—from the sum of each death multiplied by the standard life expectancy at each age. For GBD 2016, the standard life expectancy at birth was 86·6 years, derived from the lowest observed risk of death for each 5-year age group; to avoid problems associated with small numbers, we restricted this to all populations greater than 5 million individuals in 2016. Age-standardised mortality rates and YLL rates were computed using the world standard population developed for the GBD study,<sup>3</sup> which is a time-invariant standard. Details of these calculations are available in appendix 1 (p 281).

#### **Uncertainty analysis**

Point estimates for each quantity of interest were derived from the mean of the draws, while 95% uncertainty intervals (UIs) were derived from the 2.5th and 97.5th percentiles. Uncertainty in the estimation is attributable to sample size variability within data sources, different availability of data by age, sex, year, or location, and causespecific model specifications. We determined UIs for components of cause-specific estimation based on 1000 draws from the posterior distribution of causespecific mortality by age, sex, and location for each year included in the GBD 2016 analysis. In this way, uncertainty could be quantified and propagated into the final quantities of interest. Limits on computational resources mean we do not propagate uncertainty in the covariates used by cause of death models. We remain unable to incorporate uncertainty from garbage code redistribution algorithms into our final estimates. When measuring changes over time, the change was considered statistically significant if the posterior probability of an increase (or decrease) was at least 95%—ie, if the mortality rate increased (or decreased) in at least 95% of the draws. Future methodological improvements that allowed the incorporation of more sources of uncertainty could result in currently marginally significant results no longer being significant within our definition.

# Role of the funding source

The funder of the study had no role in the study design, data collection, data analysis, data interpretation, or the writing of the report. All authors had full access to the data in the study and had final responsibility for the decision to submit for publication.

#### **Results**

# Data quality rating

We applied a rating system scored with stars to describe the quality of data available by locations over the full time series from 1980 through 2016. Using this rating system, 25 countries were assigned 5 stars, 48 countries had 4 stars, 30 countries had 3 stars, 21 countries had 2 stars, and 44 countries were assigned 1 star (figure 2). While most countries with a 5-star time series rating were high-SDI countries, some high-SDI countries were rated at 4 stars, such as France, Poland, and Puerto Rico. Some high-middle-SDI countries such as Argentina, Brazil, and Israel also received data quality ratings of 4 stars. A rating of 0 stars was assigned to 27 countries where no VA or VR data were available over the period from 1980 to 2016.

# Global causes of death

Cause-specific mortality estimates in each year of the GBD estimation period 1980-2016 by age and sex are available through an online results tool and through the previously mentioned data visualisation tool. Global estimates of total deaths and YLLs and age-standardised death and YLL rates by cause across all levels of the GBD cause hierarchy for the years 2006 and 2016, as well as the percentage change in mortality over that time period, are shown in table 2. Globally, CMNN causes resulted in 19.3% (95% UI 18·5-20·4) of the total deaths in 2016 (10·6 million [10.1 million to 11.1 million]). NCDs accounted for 72.3%(95% UI 71 · 2-73 · 2) of global deaths in 2016, or 39 · 5 million deaths (38.8 million to 40.3 million), and injuries caused 8.43% (8.00-8.67) of global deaths that year, or 4.61 million deaths (4.36 million to 4.77 million). Both the total number of deaths and age-standardised rates from CMNN causes decreased from 2006 to 2016; total CMNN deaths decreased by 23.9% (95% UI 21.6-26.1), while age-standardised death rates decreased by 32.3% (30.3-34.2). While total NCD deaths increased from 2006 to 2016, rising 16.1% (95% UI 14·2-18·0)—an additional 5·47 million deaths the global age-standardised NCD death rate decreased 12.1% (10.6–13.4), to 614.1 deaths (603.0–625.3) per 100 000 in 2016. Total deaths due to injuries varied minimally between 2006 and 2016, rising from 4.59 million For the **International Disaster Database** see http://www.emdat.be/database

For the **online results tool** see http://ghdx.healthdata.org/gbd-2016

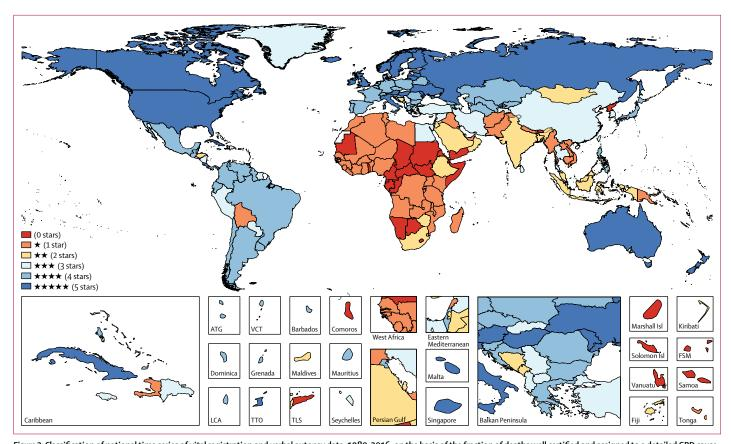


Figure 2: Classification of national time series of vital registration and verbal autopsy data, 1980-2016, on the basis of the fraction of deaths well certified and assigned to a detailed GBD cause Only vital registration data and verbal autopsy data were considered for this metric, and a country with no data in this form received 0 stars. Verbal autopsy data were down-weighted as a whole, to represent lower accuracy in cause of death ascertainment, and studies which were not nationally representative were significantly down-weighted for the star rating. Stars were assigned in proportion to completeness, percentage of deaths assigned to major garbage codes, time series availability, age and sex coverage, and geographical coverage. GBD=Global Burden of Disease. ATG=Antigua and Barbuda. FSM=Federated States of Micronesia. LCA=Saint Lucia. TLS=Timor-Leste. TTO=Trinidad and Tobago. VCT=Saint Vincent and the Grenadines.

(95% UI 4.35 million to 4.71 million) to 4.61 million deaths (4.36 million to 4.77 million); at the same time, agestandardised injury death rates decreased by 14.4% (12.0-16.5) to 64.4 deaths (60.7-66.6) per 100.000 in 2016.

Figure 3 shows the number of deaths in 1990 and 2016 by GBD age group for the 21 GBD Level 2 causes. Total deaths declined in the age group intervals of 0-6 days, 7-27 days, 28-364 days, 1-4 years, 5-9 years, 10-14 years, 15-19 years, and 20-24 years, and increased by more than 60% in age groups 80-84 years, 85-89 years, 90-94 years, and 95 years and older. Shifts at age 90 and older were the most substantial, with a 17.8% (95 UI 176-181) increase in the number of deaths in the 90-94 age group and 210% (208-212) in age 95 years and older, illustrating a profound shift toward deaths at older ages since 1990. Between 1990 and 2016, the global number of deaths from cardiovascular diseases for people aged older than 70 years increased by 53.7% (95% UI 49.3-57.8) to 11.1 million deaths (10.9 million to 11.4 million). Notably, deaths from neoplasms also increased for older ages, rising 86.3% (95% UI 81·0-90·5) to 3·93 million deaths (3·85 million to 4.01 million) for age 70 years and older in 2016. Causes of deaths for those aged older than age 70 years that increased by more than 90% were neurological disorders; diabetes, urogenital, blood, and endocrine diseases; unintentional injuries; other non-communicable diseases; musculoskeletal disorders; and mental and substance use disorders.

# Communicable, maternal, neonatal, and nutritional diseases

Generally, communicable diseases decreased as a leading source of death, and much of this decrease was driven by reductions in large contributors to global mortality, including HIV/AIDS, malaria, tuberculosis, and diarrhoeal diseases (table 2). Overall, HIV/AIDS deaths decreased by  $45\cdot8\%$  (95% UI  $43\cdot7–47\cdot7$ ) from  $1\cdot91$  million deaths (1 $\cdot81-2\cdot00$ ) in 2006 to 1 $\cdot03$  million deaths (987000 to 1 $\cdot08$  million) in 2016. This decrease in absolute mortality level was accompanied by a large decrease in the global age-standardised HIV/AIDS death rate, which dropped 52 $\cdot8\%$  (95% UI 51 $\cdot0-54\cdot4$ ) from 29 $\cdot0$  deaths (27 $\cdot6-30\cdot3$ ) per 100 000 in 2006 to 13 $\cdot7$  deaths (13 $\cdot1-14\cdot3$ ) per 100 000 in 2016. HIV/AIDS mortality peaked in 2005

To download the data in this table, please visit the **Global Health Data Exchange (GHDx)** at: http://ghdx.healthdata.org/ node/311076

	All age deaths (th	nousands)	Age-standardi (per 100 000)	sed death rate	All age YLLs (thousand	s)	Age-standardised (per 100 000)	YLL rate
	2016	Percent change 2006–16	2016	Percent change 2006–16	2016	Percent change 2006-16	2016	Percent change 2006–16
All causes	54 698-6 (54 028-7 to 55 514-9)	4·1 (2·8 to 5·6)*	832·7 (822·7 to 845·0)	-16·8 (-17·9 to -15·7)*	1585 865·0 (1559 573·0 to 1613 799·5)	-11·8 (-13·4 to -10·2)*	22 562·3 (22 192·0 to 22 966·1)	-23·0 (-24·4 to -21·6)*
Communicable, maternal, neonatal, and nutritional disorders	10558⋅0 (10097⋅7 to11143⋅4)	-23·9 (-26·1 to -21·6)*	154·1 (147·1 to 163·1)	-32·3 (-34·2 to -30·3)*	566 351·5 (544 844·2 to 589 177·0)	-31·1 (-33·5 to -28·7)*	8021-0 (7714-9 to 8343-2)	-35·1 (-37·3 to -32·8)
HIV/AIDS and tuberculosis	2246·8 (2172·8 to 2314·5)	-34·7* (-36·5 to -32·9)	31·0 (30·0 to 31·9)	-44·8 (-46·3 to -43·3)*	94 262·2 (91 006·5 to 97 422·8)	-38·0 (-39·4 to -36·3)*	1263·3 (1220·8 to 1304·4)	-45·8 (-47·1to -44·4)*
Tuberculosis	1213·1 (1161·5 to 1265·4)	-20·9 (-24·5 to -17·9)*	17·3 (16·5 to 18·1)	-36·1 (-39·2 to -33·8)*	40718·8 (38 983·5 to 42 538·2)	-24·9 (-27·7 to -22·0)*	554·3 (530·4 to 579·1)	-36·5 (-38·9 to -34·1)
Drug–susceptible tuberculosis	1105·9 (1055·6 to 1158·5)	-20·6 (-24·1 to -17·7)*	15·8 (15·1 to 16·5)	-35.9 (-38.8 to -33.5)*	37 134·8 (35 422·4 to 38 932·7)	-24·5 (-27·3 to -21·4)*	505·7 (482·1 to 530·0)	-36·2 (-38·6 to -33·6
Multidrug-resistant tuberculosis without extensive drug resistance	96·2 (80·0 to 113·3)	-28·9 (-35·6 to -21·5)*	1·4 (1·1 to 1·6)	-42·4 (-47·9 to -36·5)*	3221·6 (2688·6 to 3805·5)	-32·7 (-39·1 to -25·4)*	43·8 (36·5 to 51·8)	-43·2 (-48·6 to -37·0
Extensively drug-resistant tuberculosis	10·9 (8·9 to 13·2)	67·6 (45·9 to 92·7)*	0·2 (0·1 to 0·2)	36·4 (19·1 to 56·3)*	362·4 (294·9 to 439·4)	56·1 (34·8 to 80·7)*	4·9 (4·0 to 5·9)	31·4 (13·7 to 52·2)*
HIV/AIDS	1033·8 (987·4 to 1081·6)	-45·8 (-47·7 to -43·7)*	13·7 (13·1 to 14·3)	-52·8 (-54·4 to -51·0)*	53 543·4 (50 984·7 to 56 292·0)*	-45·2 (-47·0 to -43·2)*	708·9 (675·5 to 743·9)	-51·3 (-52·9 to -49·5
Drug-susceptible HIV/AIDS - tuberculosis	215·7 (148·7 to 288·6)	-52·7 (-55·4 to -50·0)*	2·9 (2·0 to 3·8)	–59·1 (–61·5 to –56·9)*	11308·6 (7797·9 to 15096·2)*	-52·0 (-54·7 to -49·4)*	150·0 (103·5 to 200·3)	-57·4 (-59·8 to -55·1
Multidrug-resistant HIV/AIDS - tuberculosis without extensive drug resistance	18·4 (11·2 to 27·7)	-53·5 (-62·2 to -43·7)*	0·2 (0·1 to 0·4)	-59·9 (-67·5 to -51·2)*	967·9 (586·3 to 1472·2)*	-52·5 (-61·9 to -41·4)*	12·8 (7·8 to 19·6)	-57·8 (-66·2 to -47·9
Extensively drug- resistant HIV/AIDS - tuberculosis	1·2 (0·7 to 1·8)	44·7 (26·4 to 67·0)*	0.0 (0.0 to 0.0)	25·7 (9·7 to 45·1)*	56·8 (34·0 to 88·7)*	43·0 (25·1 to 64·9)*	0·7 (0·4 to 1·2)	26·3 (10·4 to 45·8) <sup>3</sup>
HIV/AIDS resulting in other diseases	798·5 (713·4 to 890·1)	-43·4 (-46·1 to -40·5)*	10·6 (9·4 to 11·7)	–50·6 (–53·0 to –48·1)*	41 210·1 (36 586·4 to 46 337·7)	-42·8 (-45·4 to -40·1)*	545·3 (484·2 to 612·9)	-49·2 (-51·4 to -46·8
Diarrhoea, lower respiratory infections, and other common infectious diseases	4805·2 (4381·2 to 5480·6)	-18·4 (-21·9 to -14·2)*	72·7 (66·2 to 83·1)	-29·6 (-32·4 to -26·0)*	209 304·9 (195 330·8 to 228 343·1)	-34·1 (-37·7 to -30·1)*	2994·1 (2796·5 to 3264·0)	-38·4 (-41·6 to -34·8)*
Diarrhoeal diseases	1655·9 (1244·1 to 2366·6)	-24·2 (-32·2 to -14·2)*	25·1 (18·8 to 36·0)	-35·9 (-42·4 to -27·2)*	66 908·7 (56 202·7 to 85 858·5)	-37·4 (-43·7 to -30·4)*	959·5 (806·3 to 1230·0)	-42·2 (-47·6 to -36·2
Intestinal infectious diseases	155·4 (87·6 to 255·4)	-14·7 (-22·0 to -8·9)*	2·1 (1·2 to 3·5)	–20·5 (–27·3 to –14·9)*	10 476·5 (5926·7 to 17 188·5)	-17·3 (-25·2 to -10·8)*	142·6 (80·7 to 233·5)	-21·8 (-29·5 to -15·5
Typhoid fever	128·2 (70·1 to 210·2)	-15·7 (-22·8 to -10·0)*	1·7 (1·0 to 2·9)	-21·1 (-27·8 to -15·9)*	8729·6 (4775·3 to 14334·4)	-18·1 (-25·8 to -12·0)*	118·9 (65·1 to 195·4)	-22·5 (-29·8 to -16·5
Paratyphoid fever	25·2 (11·8 to 49·2)	-6⋅6 (-14⋅1 to 0⋅3)	0·3 (0·2 to 0·7)	-14·0 (-20·7 to -7·8)*	1596·6 (750·5 to 3096·7)	-9·4 (-17·9 to -1·8)*	21·6 (10·1 to 41·8)	-15·1 (-23·0 to -8·0)
Other intestinal infectious diseases	2·1 (0·6 to 5·5)	-37·3 (-80·5 to 102·0)	0·0 (0·0 to 0·1)	-41·0 (-81·4 to 85·8)	150·3 (40·8 to 410·6)	-40·6 (-84·9 to 130·3)	2·1 (0·6 to 5·9)	-42·9 (-85·4 to 118·
Lower respiratory infections	2377·7 (2145·6 to 2512·8)	-8·2 (-12·4 to -3·9)*	36·8 (33·2 to 38·9)	-22·1 (-25·3 to -18·9)*	91363·1 (84223·2 to 97870·3)	-30·1 (-34·6 to -25·5)*	1319·8 (1215·4 to 1412·3)	-34·5 (-38·7 to -30·3

	All age deaths (th	ousands)	Age-standardi (per 100 000)	sed death rate	All age YLLs (thousand	s)	Age-standardised (per 100 000)	YLL rate
	2016	Percent change 2006–16	2016	Percent change 2006–16	2016	Percent change 2006-16	2016	Percent chang 2006–16
tinued from previous pag	ge)							
Upper respiratory infections	2·3 (2·0 to 2·7)	-26·2 (-37·4 to -12·1)*	0·0 (0·0 to 0·0)	-34·9 (-44·7 to -22·9)*	126·7 (105·2 to 154·9)	-32·6 (-47·5 to -13·5)*	1.8 (1.5 to 2.2)	-37·2 (-50·9 to -19·
Otitis media	1·1 (0·8 to 1·5)	-41·1 (-53·8 to -22·1)*	0.0 (0.0 to 0.0)	-49·2 (-59·4 to -33·5)*	50·4 (37·5 to 72·4)	-47·2 (-61·8 to -27·3)*	0·7 (0·5 to 1·0)	-51·9 (-65·0 to -33
Meningitis	318·4 (265·2 to 408·7)	-8·4 (-19·3 to 9·5)	4·5 (3·8 to 5·8)	-16·3 (-26·0 to 0·2)	20 383·0 (16 781·5 to 26 724·1)	-13·7 (-25·7 to 7·5)	286·3 (235·7 to 377·5)	-18·2 (-29·7 to 2·3)
Pneumococcal meningitis	23·1 (18·7 to 30·9)	0·2 (−10·6 to 16·1)	0·3 (0·3 to 0·4)	-12·0 (-21·1 to 1·5)	1268·4 (996·2 to 1721·5)	-6·1 (-19·0 to 13·2)	17·7 (13·9 to 24·1)	-13·0 (-24·9 to 5·1)
Haemophilus influenzae type B meningitis	31·4 (25·4 to 41·4)	-6·9 (-20·2 to 14·0)	0·4 (0·4 to 0·6)	-13·6 (-25·6 to 5·7)	2177·5 (1723·9 to 2955·2)	-10·7 (-24·8 to 12·0)	30·8 (24·4 to 42·0)	-14·7 (-28·2 to 7·1)
Meningococcal infection	127·4 (105·4 to 164·0)	-22·9 (-32·2 to -8·7)*	1·8 (1·5 to 2·3)	-29·3 (-37·6 to -16·6)*	8159·6 (6630·4 to 10743·5)	-28·5 (-38·3 to -12·5)*	114·4 (92·7 to 150·7)	-32·2 (-41·6 to −17
Other meningitis	136·4 (112·7 to 178·0)	8·7 (-4·7 to 32·5)	1·9 (1·6 to 2·5)	-0·9 (-12·7 to 21·3)	8777-6 (7123-5 to 11 853-7)	4·2 (-10·8 to 32·9)	123·4 (100·0 to 167·7)	-1·2 (-15·7 to 26·3
Encephalitis	102·9 (83·9 to 138·4)	-1·9 (-19·1 to 20·9)	1·5 (1·2 to 2·0)	-14·1 (-28·3 to 5·0)	5053·3 (4020·1 to 6845·0)	-13·2 (-32·0 to 12·2)	70·6 (56·2 to 95·5)	-19·7 (-36·9 to 3·3
Diphtheria	1·1 (0·8 to 1·5)	-66·4 (-77·7 to -48·3)*	0·0 (0·0 to 0·0)	-68·2 (-78·9 to -50·8)*	86·9 (62·4 to 123·4)	-67·0 (-78·6 to -47·7)*	1·2 (0·9 to 1·7)	-68·6 (-79·7 to -49
Whooping cough	73·0 (38·9 to 126·1)	-36·3 (-63·5 to 17·6)	1·0 (0·6 to 1·8)	-38·3 (-64·7 to 13·7)	6170·8 (3287·6 to 10 666·2)	-36·2 (-63·5 to 17·6)	88·3 (47·1 to 152·6)	-38·3 (-64·7 to 13·
Tetanus	36·7 (22·2 to 47·2)	-59·5 (-65·5 to -52·9)*	0·5 (0·3 to 0·7)	-62·4 (-67·8 to -56·3)*	2362·8 (1440·7 to 3057·9)	-62·7 (-68·9 to -55·5)*	33·5 (20·2 to 43·4)	-64·1 (-70·0 to -57
Measles	68·1 (25·5 to 146·1)	-72·5 (-77·0 to -67·8)*	1·0 (0·4 to 2·1)	-73·7 (-77·9 to -69·1)*	5702·6 (2133·9 to 12 239·1)	-72·5 (-77·0 to -67·7)*	81·0 (30·3 to 173·9)	-73·6 (-77·9 to -69
Varicella and herpes zoster	12·5 (11·4 to 13·9)	-15·2 (-22·2 to -7·9)*	0·2 (0·2 to 0·2)	-28·9 (-34·4 to -23·2)*	620·0 (557·0 to 693·3)	-21·7 (-31·9 to -11·7)*	8.8 (7.9 to 9.9)	-27·0 (-36·3 to -17
Neglected tropical diseases and malaria	843·6 (708·0 to 989·0)	-24·7 (-38·7 to -7·6)*	11·9 (10·0 to 14·0)	-29·9 (-42·9 to -14·3)*	61330·0 (50832·0 to 73173·5)	-26·9 (-41·9 to -8·1)*	866·1 (715·6 to 1035·1)	-30·6 (-44·9 to -12·6)*
Malaria	719·6 (594·6 to 863·0)	-25·9 (-41·4 to -6·1)*	10·2 (8·4 to 12·3)	-30·5 (-45·3 to -12·0)*	54 460·5 (44 151·0 to 66 240·1)	-27·7 (-44·1 to -6·6)*	771·1 (622·8 to 939·3)	-31·1 (-46·8 to -10
Chagas disease	7·1 (6·7 to 7·8)	1·4 (-4·9 to 9·5)	0·1 (0·1 to 0·1)	-21·4 (-26·3 to -15·2)*	156·1 (146·2 to 168·7)	-7·3 (-13·3 to 0·2)	2·2 (2·1 to 2·4)	-26·4 (-31·2 to -20
Leishmaniasis	13·7 (7·7 to 23·0)	-54·1 (-57·9 to -49·8)*	0·2 (0·1 to 0·3)	-58·9 (-62·1 to -55·1)*	705·8 (398·3 to 1204·2)	-58·0 (-61·9 to -53·9)*	9·7 (5·5 to 16·6)	-61·1 (-64·7 to -57
Visceral leishmaniasis	13·7 (7·7 to 23·0)	-54·1 (-57·9 to -49·8)*	0·2 (0·1 to 0·3)	-58·9 (-62·1 to -55·1)*	705·8 (398·3 to 1204·2)	-58·0 (-61·9 to -53·9)*	9·7 (5·5 to 16·6)	-61·1 (-64·7 to -57
African trypanosomiasis	2·3 (1·2 to 3·8)	-76·3 (-83·3 to -66·1)*	0·0 (0·0 to 0·1)	-79·0 (-85·0 to -70·1)*	126·5 (63·5 to 212·1)	-76·2 (-83·3 to -65·9)*	1·7 (0·8 to 2·9)	-78·2 (-84·7 to -68
Schistosomiasis	10·1 (9·3 to 11·0)	-22·1 (-28·7 to -14·5)*	0·1 (0·1 to 0·2)	-36.9 (-42.2 to -30.7)*	367·4 (333·9 to 401·8)	-23·9 (-31·1 to -15·6)*	5·0 (4·6 to 5·5)	-35·3 (-41·5 to -28
Cysticercosis	1·0 (0·9 to 1·2)	-17·8 (-21·5 to -14·6)*	0·0 (0·0 to 0·0)	-30·2 (-33·2 to −27·5)*	47·2 (39·8 to 56·3)	-21·0 (-25·5 to -17·3)*	0·6 (0·5 to 0·8)	-30·1 (-33·9 to -26
Cystic echinococcosis	1·0 (0·8 to 1·2)	-36·6 (-40·5 to -33·1)*	0·0 (0·0 to 0·0)	-46·3 (-49·3 to	46·0 (36·8 to 57·8)	-42·1 (-46·9 to -37·7)*	0.6 (0.5 to 0.8)	-48·4 (-52·5 to -44

	All age deaths (th	nousands)	Age-standardi (per 100 000)	sed death rate	All age YLLs (thousand	s)	Age-standardised (per 100 000)	YLL rate
	2016	Percent change 2006–16	2016	Percent change 2006-16	2016	Percent change 2006–16	2016	Percent chang 2006-16
ontinued from previous pag	e)							
Dengue	37·8 (10·9 to 52·7)	81·8 (42·3 to 132·6)*	0·5 (0·2 to 0·7)	60·9 (26·1 to 105·8)*	1975·1 (619·3 to 2751·8)	59·8 (24·7 to 106·9)*	27·0 (8·5 to 37·7)	46·8 (14·9 to 89·8)
Yellow fever	5·8 (1·2 to 16·7)	-11·8 (-25·9 to 6·4)	0·1 (0·0 to 0·2)	-18·4 (-31·4 to -1·8)*	373·9 (80·8 to 1074·9)	-11·9 (-26·9 to 7·4)	5·0 (1·1 to 14·5)	-17·0 (-31·3 to 1·3)
Rabies	13·3 (7·2 to 19·1)	-47·4 (-56·2 to -35·3)*	0·2 (0·1 to 0·3)	-53·4 (-61·2 to -42·7)*	744·2 (383·7 to 1106·2)	-48·7 (-58·9 to -34·1)*	10·1 (5·2 to 15·1)	-52·9 (-62·4 to -39·
Intestinal nematode infections	4·9 (4·0 to 6·1)	-39·2 (-50·0 to -24·6)*	0·1 (0·1 to 0·1)	-42·9 (-53·0 to -29·3)*	385·3 (309·2 to 484·2)	-40·0 (-51·2 to -24·7)*	5·4 (4·4 to 6·8)	-43·3 (-53·9 to -28·
Ascariasis	4·9 (4·0 to 6·1)	-39·2 (-50·0 to -24·6)*	0·1 (0·1 to 0·1)	-42·9 (-53·0 to -29·3)*	385·3 (309·2 to 484·2)	-40·0 (-51·2 to -24·7)*	5·4 (4·4 to 6·8)	-43·3 (-53·9 to -28
Ebola virus disease	0·0 (0·0 to 0·0)		0·0 (0·0 to 0·0)		0·2 (0·2 to 0·2)		0·0 (0·0 to 0·0)	
Zika virus disease	0·0 (0·0 to 0·1)		0·0 (0·0 to 0·0)		1·0 (0·2 to 3·2)		0·0 (0·0 to 0·0)	
Other neglected tropical diseases	27·1 (19·2 to 34·0)	3·1 (-23·2 to 34·3)	0·4 (0·3 to 0·5)	-4·8 (-28·3 to 23·4)	1940·7 (1328·9 to 2505·5)	2·2 (-26·1 to 38·1)	27·5 (18·8 to 35·5)	-2·7 (-29·7 to 31·7
Maternal disorders	230·6 (212·5 to 253·4)	-23·6 (-29·3 to -16·7)*	3·0 (2·8 to 3·3)	-30·5 (-35·7 to -24·2)*	12 817·8 (11 808·4 to 14 106·4)	-24·7 (-30·4 to -17·9)*	166·7 (153·6 to 183·5)	-31·1 (-36·3 to -24·8)*
Maternal haemorrhage	72·4 (58·5 to 89·1)	-23·8 (-31·6 to -15·2)*	0·9 (0·8 to 1·2)	-30·7 (-37·7 to -23·1)*	4018·5 (3248·0 to 4975·8)	-25·0 (-32·9 to -16·3)*	52·2 (42·2 to 64·6)	-31·5 (-38·7 to -23·
Maternal sepsis and other pregnancy related infections	19·5 (14·3 to 26·2)	-26·7 (-35·6 to -17·5)*	0·3 (0·2 to 0·3)	-33·2 (-41·3 to -25·0)*	1093·6 (789·3 to 1478·2)	-27·9 (-36·8 to -18·6)*	14·2 (10·3 to 19·2)	-33⋅8 (-41⋅9 to -25⋅
Maternal hypertensive disorders	31·6 (24·5 to 39·8)	-20·8 (-28·4 to -12·4)*	0·4 (0·3 to 0·5)	-27·6 (-34·7 to -20·1)*	1780·8 (1360·7 to 2265·9)	-21·8 (-29·5 to -13·7)*	23·2 (17·8 to 29·4)	-28·0 (-35·1 to -20·
Maternal obstructed labour and uterine rupture	10·3 (6·8 to 14·6)	-22·2 (-31·8 to -12·4)*	0·1 (0·1 to 0·2)	-29·9 (-38·7 to -21·2)*	553·7 (369·6 to 798·4)	-23·0 (-32·2 to -13·5)*	7·2 (4·8 to 10·4)	-30·1 (-38·8 to -21·
Maternal abortion, miscarriage, and ectopic pregnancy	19·7 (14·6 to 26·1)	-22·0 (-31·1 to -12·3)*	0·3 (0·2 to 0·3)	-29·3 (-37·6 to -20·7)*	1081·9 (796·2 to 1466·6)	-22·9 (-32·0 to -13·1)*	14·1 (10·4 to 19·0)	-29·6 (-37·9 to -20·
Indirect maternal deaths	35·7 (26·4 to 46·8)	-21·6 (-28·8 to -13·3)*	0·5 (0·3 to 0·6)	-28·9 (-35·5 to -21·3)*	1987·9 (1463·8 to 2619·8)	-22·9 (-30·1 to -14·7)*	25.8 (19.1 to 34.0)	-29·6 (-36·2 to -22·
Late maternal deaths	4·1 (2·5 to 6·6)	-22·3 (-28·9 to -15·1)*	0·1 (0·0 to 0·1)	-29·4 (-35·0 to -23·2)*	228·5 (134·5 to 370·9)	-23·4 (-29·9 to -16·2)*	3·0 (1·8 to 4·8)	-29·9 (-35·4 to -23·
Maternal deaths aggravated by HIV/AIDS	2·0 (1·3 to 2·7)	-14·3 (-24·6 to -1·6)*	0·0 (0·0 to 0·0)	-23·1 (-32·4 to -11·5)*	105·4 (66·7 to 142·9)	-17·9 (-27·8 to -6·0)*	1·4 (0·9 to 1·9)	-26·1 (-35·0 to -15·
Other maternal disorders	35·3 (26·8 to 45·2)	-27·4 (-34·8 to -19·2)*	0·5 (0·3 to 0·6)	-33.8 (-40.8 to -26.4)*	1967·5 (1475·0 to 2540·0)	-28·5 (-36·2 to -20·3)*	25.6 (19.2 to 33.1)	-34·4 (-41·4 to -26
Neonatal disorders	1731·0 (1644·1 to 1822·9)	-25·3 (-29·3 to -21·3)*	25·2 (23·9 to 26·5)	-25·0 (-29·0 to -21·0)*	149 832·2 (142 306·5 to 157 780·0)	-25·3 (-29·3 to -21·3)*	2179·4 (2069·9 to 2295·0)	-25·0 (-29·0 to -21·0)*
Neonatal preterm birth complications	620·4 (568·7 to 674·7)	-27·5 (-33·7 to -21·5)*	9·0 (8·3 to 9·8)	-27·3 (-33·5 to -21·2)*	53703·1 (49224·8 to 58402·3)	-27·5 (-33·7 to -21·5)*	781·1 (716·0 to 849·5)	–27·3 (–33·5 to –21·
Neonatal encephalopathy due to birth asphyxia and trauma	524·9 (466·7 to 576·2)	-23·1 (-30·3 to -15·6)*	7·6 (6·8 to 8·4)	-22·8 (-30·0 to -15·2)*	45 435·3 (40 397·0 to 49 877·4)	-23·1 (-30·3 to -15·6)*	660·8 (587·5 to 725·3)	-22·8 (-30·0 to -15·
Neonatal sepsis and other neonatal infections	243·0 (205·0 to 317·7)	-11·8 (-21·9 to 1·5)	3·5 (3·0 to 4·6)	-11·5 (-21·7 to 1·8)	21 029·1 (17 740·3 to 27 500·0)	-11·8 (-21·9 to 1·5)	306·0 (258·1 to 400·1)	-11·5 (-21·7 to 1·8)

	All age deaths (th	ousands)	Age–standardi (per 100 000)	ised death rate	All age YLLs (thousand	s)	Age-standardised (per 100 000)	YLL rate
	2016	Percent change 2006-16	2016	Percent change 2006–16	2016	Percent change 2006-16	2016	Percent change 2006–16
Continued from previous pag	e)							
Haemolytic disease and other neonatal jaundice	49·2 (42·6 to 57·0)	-42·8 (-50·7 to -34·4)*	0·7 (0·6 to 0·8)	-42·7 (-50·5 to -34·2)*	4258·6 (3689·2 to 4937·3)	-42·8 (-50·7 to -34·4)*	62·0 (53·7 to 71·8)	-42·7 (-50·5 to -34·2)*
Other neonatal disorders	293.6 (265.6 to 322.8)	-29·7 (-36·6 to -21·3)*	4·3 (3·9 to 4·7)	-29·4 (-36·3 to -21·1)*	25 406·1 (22 984·9 to 27 937·5)	-29·7 (-36·6 to -21·3)*	369·5 (334·3 to 406·4)	-29·5 (-36·3 to -21·1)*
Nutritional deficiencies	368·1 (334·0 to 422·7)	-12·9 (-21·7 to -2·1)*	5·5 (5·0 to 6·3)	-23·7 (-30·8 to -15·4)*	19 504·7 (17 125·0 to 22 894·2)	-24·1 (-35·0 to -10·5)*	278·9 (245·0 to 327·0)	-28·6 (-38·6 to -16·1)*
Protein-energy malnutrition	308·4 (276·9 to 355·8)	-15·4 (-24·9 to -3·7)*	4·6 (4·2 to 5·3)	-24·9 (-32·6 to -15·6)*	17 514·0 (15 224·7 to 20 732·3)	-25·3 (-36·5 to -11·1)*	251·0 (218·4 to 296·9)	-29·2 (-39·8 to -16·1)*
lodine deficiency	2·2 (1·6 to 3·1)	0·6 (-34·4 to 48·1)	0·0 (0·0 to 0·0)	-13·9 (-42·1 to 24·6)	102·6 (66·1 to 168·8)	-8·9 (-49·2 to 66·6)	1·4 (0·9 to 2·4)	-16·7 (-53·4 to 49·7)
Iron-deficiency anaemia	3·0 (2·5 to 3·8)	8·9 (-9·1 to 27·2)	0·0 (0·0 to 0·1)	-11·6 (-27·8 to 4·9)	114·4 (101·1 to 134·8)	5·6 (-9·1 to 22·3)	1·6 (1·4 to 1·9)	–5·9 (–21·0 to 9·0)
Other nutritional deficiencies	54·5 (46·0 to 65·0)	2·6 (-4·8 to 11·1)	0·8 (0·7 to 1·0)	-17·2 (-22·9 to -10·7)*	1773-8 (1481-2 to 2040-8)	-12·6 (-21·7 to 0·1)	24·9 (20·8 to 28·6)	-22·9 (-30·4 to -12·6)*
Other communicable, maternal, neonatal, and nutritional diseases	332·7 (281·0 to 395·8)	-15·2 (-21·4 to -7·9)*	4·8 (4·0 to 5·7)	-23·4 (-28·5 to -17·1)*	19 299·6 (14 992·7 to 24 689·3)	-22·7 (-29·6 to -14·4)*	272·4 (210·4 to 350·1)	-26·9 (-33·3 to -19·1)
Sexually transmitted	115.8	-26.0	1.7	-28.1	9470.1	-26.8	136-1	-28-3
diseases excluding HIV	(69-9 to 177-0)	$(-34.8 \text{ to } -15.0)^*$	(1·0 to 2·5)	(-36·6 to -17·7)*	(5539·1 to 14 702·0)	(-35·8 to -15·6)*	(79·4 to 211·4)	(-37·1 to -17·5)*
Syphilis	109.6 (63.5 to 170.8)	-27·0 (-36·0 to -15·6)*	1.6 (0.9 to 2.5)	-28·5 (-37·3 to -17·4)*	9228·2 (5288·0 to 14 456·1)	-27·2 (-36·4 to -15·7)*	132·8 (76·1 to 208·1)	-28·5 (-37·5 to -17·2)*
Chlamydial infection	1·2 (1·0 to 1·3)	-4·5 (-11·7 to 12·2)	0·0 (0·0 to 0·0)	-20·7 (-26·5 to -7·6)*	46·8 (39·3 to 53·4)	-9·2 (-16·8 to 8·0)	0·6 (0·5 to 0·7)	-21·0 (-27·4 to -6·3)*
Gonococcal infection	3·4 (2·8 to 3·8)	-4·1 (-11·1 to 12·5)	0·0 (0·0 to 0·1)	-20·9 (-26·5 to -7·9)*	127·4 (105·6 to 144·5)	-8·2 (-15·3 to 8·9)	1·7 (1·4 to 1·9)	-20·9 (-26·9 to -6·4)*
Other sexually transmitted diseases	1·6 (1·4 to 1·8)	-5·9 (-13·0 to 11·2)	0·0 (0·0 to 0·0)	-21·0 (-26·8 to -7·2)*	67·7 (56·5 to 76·9)	-9·2 (-16·4 to 8·1)	0·9 (0·8 to 1·0)	-20·5 (-26·8 to -5·7)*
Hepatitis	134·0 (127·8 to 140·0)	-13·3 (-16·9 to -9·4)*	1·9 (1·8 to 2·0)	-26·1 (-29·1 to -22·9)*	5497·9 (5228·7 to 5778·4)	-25·3 (-29·5 to -21·1)*	74·8 (71·1 to 78·6)	-33·5 (-37·1 to -29·7)*
Acute hepatitis A	5·2 (4·3 to 6·2)	-45·4 (-56·7 to -30·3)*	0·1 (0·1 to 0·1)	-48·0 (-58·7 to -34·1)*	378·9 (302·7 to 458·9)	-49·4 (-61·4 to -33·1)*	5·4 (4·3 to 6·6)	-50·8 (-62·5 to -35·1)*
Hepatitis B	100⋅3 (94⋅0 to 106⋅3)	-4·5 (-9·0 to 0·2)	1·4 (1·3 to 1·5)	-21·1 (-24·8 to -17·5)*	3658·4 (3417·2 to 3917·8)	-12·4 (-17·6 to -7·0)*	49·4 (46·1 to 52·9)	-24·8 (-29·0 to -20·2)*
Hepatitis C	2·5 (1·9 to 3·2)	-0·7 (-13·2 to 13·7)	0·0 (0·0 to 0·0)	-20·5 (-30·8 to -8·8)*	77·2 (60·9 to 97·7)	-8⋅8 (-19⋅5 to 2⋅7)	1·1 (0·8 to 1·3)	-23·5 (-32·1 to -13·4)*
Acute hepatitis E	26·1 (22·1 to 30·4)	-30·5 (-37·5 to -23·0)*	0·4 (0·3 to 0·4)	–36·5 (–42·5 to –29·9)*	1383·4 (1195·8 to 1570·3)	-41·3 (-47·8 to -34·1)*	18·9 (16·4 to 21·5)	-44·9 (-50·9 to -38·2) <sup>3</sup>
Other infectious diseases	82·9 (56·2 to 103·7)	1·9 (-13·0 to 22·5)	1·2 (0·8 to 1·5)	-10·4 (-23·0 to 7·7)	4331.6 (2650.2 to 5920.9)	-7·0 (-27·5 to 22·8)	61·6 (37·4 to 84·5)	-12·6 (-31·5 to 15·4)
Non-communicable diseases	39 529.6 (38 805.4 to 40 253.2)	16·1 (14·2 to 18·0)*	614·1 (603·0 to 625·3)	-12·1 (-13·4 to -10·6)*	819 437·1 (804 360·1 to 836 584·8)	7·5 (5·5 to 9·5)*	11850·1 (11633·5 to 12096·5)	-13·7 (-15·2 to -12·2)
Neoplasms	8927·4 (8755·0 to 9089·2)	17·8 (15·8 to 19·9)*	133·9 (131·3 to 136·3)	-9·4 (-10·8 to -7·8)*	208 041·2 (203 600·0 to 212 089·6)	12·4 (10·4 to 14·6)*	2949·0 (2886·0 to 3005·5)	-10·7 (-12·3 to -9·0)*
Lip and oral cavity cancer	176·5 (169·2 to 183·0)	30·9 (25·8 to 35·5)*	2·6 (2·5 to 2·7)	0·7 (−3·1 to 4·2)	4492·6 (4287·5 to 4678·0)	26·2 (20·6 to 31·4)*	62·4 (59·5 to 64·9)	-0·4 (-4·6 to 3·7)
Nasopharynx cancer	63·7 (60·6 to 67·0)	12·7 (6·2 to 18·9)*	0·9 (0·9 to 0·9)	-11·1 (-16·1 to -6·2)*	1866·4 (1770·5 to 1967·2)	6·7 (0·2 to 13·1)*	25·5 (24·2 to 26·8)	-13·6 (-18·8 to -8·5)*
							(Table 2 conti	nues on next page)

	All age deaths (th	nousands)	Age-standardi (per 100 000)	ised death rate	All age YLLs (thousand	s)	Age-standardised (per 100 000)	YLL rate
	2016	Percent change 2006-16	2016	Percent change 2006-16	2016	Percent change 2006-16	2016	Percent chan 2006–16
tinued from previous pag	je)							
Other pharynx cancer	118·6	30·7	1·7	1·1	3151·7	26·7	43·6	-0·3
	(109·3 to 125·1)	(19·8 to 39·2)*	(1·6 to 1·8)	(-7·3 to 7·5)	(2896·0 to 3333·6)	(15·6 to 34·8)*	(40·1 to 46·1)	(-8·8 to 6·1)
Oesophageal cancer	414·9 (404·4 to 427·2)	3·7 (0·9 to 7·0)*	6·2 (6·1 to 6·4)	-20·7 (-22·8 to -18·2)*	9164·6 (8913·5 to 9444·1)	0·7 (-2·3 to 4·2)	131·0 (127·5 to 135·1)	-22·0 (-24·3 to -19
Stomach cancer	834·2 (813·5 to 855·5)	0·9 (-1·6 to 3·4)	12·6 (12·3 to 12·9)	-22·5 (-24·5 to -20·7)*	18 045·3 (17 580·1 to 18 535·0)	-4·0 (-6·5 to -1·5)*	258·4 (251·8 to 265·2)	-24·7 (-26·7 to -22
Colon and rectum cancer	829·6	21·2	12·8	-8·5	16 597·9	17·0	239·9	-8·9
	(797·3 to 860·4)	(15·7 to 25·8)*	(12·3 to 13·2)	(-12·5 to -5·2)*	(15 919·5 to 17 213·7)	(11·1 to 21·7)*	(230·2 to 248·7)	(-13·4 to -5·
Liver cancer	828·9	21·0	12·1	-5·9	20 915·7	15·1	291·9	-8·4
	(796·2 to 858·0)	(17·1 to 25·2)*	(11·6 to 12·5)	(-8·8 to -2·7)*	(20 029·1 to 21 731·0)	(11·2 to 19·6)*	(279·8 to 303·0)	(-11·5 to -4·
Liver cancer	349·5	16·5	5·0	-8·5	9704·0	10·7	133·3	-11·1
due to hepatitis B	(302·0 to 391·8)	(12·1 to 21·7)*	(4·3 to 5·6)	(-11·9 to -4·5)*	(8495·1 to 10 846·8)	(6·1 to 16·1)*	(117·0 to 149·0)	(-14·6 to -6
Liver cancer	159·7	24·8	2·4	-5·2	3267·8	20·8	47·2	-6·7
due to hepatitis C	(143·4 to 176·1)	(20·7 to 28·2)*	(2·2 to 2·7)	(-8·2 to -2·7)*	(2889·5 to 3621·5)	(16·7 to 24·7)*	(41·9 to 52·3)	(-9·9 to -3·9
Liver cancer	129·2	30·4	1·9	0·0	2892·1	28·0	41·3	-0·7
due to alcohol use	(109·8 to 150·5)	(22·6 to 40·3)*	(1·6 to 2·2)	(-6·0 to 7·3)	(2438·2 to 3361·4)	(20·3 to 38·4)*	(34·9 to 47·9)	(-6·8 to 7·1)
Liver cancer due to other causes	190·5	20·6	2·8	-5·4	5051·8	13·8	70·0	-8·5
	(169·7 to 214·6)	(15·6 to 25·4)*	(2·5 to 3·1)	(-9·1 to -1·9)*	(4479·8 to 5703·8)	(8·3 to 18·9)*	(62·1 to 79·1)	(-12·6 to -4
Gallbladder and biliary tract cancer	161·6	17·7	2·5	-11·0	3269·8	14·7	47·2	-11⋅3
	(148·7 to 171·0)	(13·3 to 22·3)*	(2·3 to 2·6)	(-14·2 to -7·7)*	(2965·9 to 3487·8)	(9·6 to 19·7)*	(43·0 to 50·3)	(-15⋅1 to -7⋅
Pancreatic cancer	405·5	30·2	6·2	-1·5	8145·0	26·7	118·2	-2·2
	(394·4 to 416·0)	(26·2 to 33·7)*	(6·0 to 6·4)	(-4·5 to 1·1)	(7933·7 to 8359·2)	(22·6 to 30·4)*	(115·1 to 121·2)	(-5·2 to 0·7)
Larynx cancer	111·0	13·2	1·6	-13·0	2674·7	9·4	37·6	-14·8
	(107·6 to 114·6)	(9·5 to 17·0)*	(1·6 to 1·7)	(-15·8 to -10·1)*	(2586·8 to 2767·6)	(5·6 to 13·3)*	(36·4 to 38·9)	(-17·7 to -1:
Tracheal, bronchus, and lung cancer	1706·9 (1659·4 to 1753·4)	18·3 (15·0 to 21·5)*	25·8 (25·1 to 26·5)	-9·3 (-11·8 to -6·9)*	35 966·8 (34 937·6 to 36 979·0)	13·5 (9·9 to 16·8)*	519·0 (504·5 to 533·5)	-11·9 (-14·6 to −9
Malignant	61·7	25·9	0·9	-2·9	1460·7	18·6	20·5	-5·0
skin melanoma	(54·4 to 66·6)	(19·4 to 31·7)*	(0·8 to 1·0)	(-7·9 to 1·5)	(1302·0 to 1614·1)	(12·7 to 24·6)*	(18·3 to 22·7)	(-9·7 to -0·3
Non-melanoma	53·1	27·3	0·8	-4·8	991·7	18·7	14·4	–7·0
skin cancer	(51·1 to 55·2)	(23·3 to 32·4)*	(0·8 to 0·9)	(-7·6 to -1·1)*	(953·5 to 1031·3)	(14·3 to 24·3)*	(13·9 to 15·0)	(–10·3 to –2
Non-melanoma skin cancer (squamous-cell carcinoma)	53·1 (51·1 to 55·2)	27·3 (23·3 to 32·4)*	0.8 (0.8 to 0.9)	-4·8 (-7·6 to -1·1)*	991·7 (953·5 to 1031·3)	18·7 (14·3 to 24·3)*	14·4 (13·9 to 15·0)	-7·0 (-10·3 to -2
Breast cancer	545·6	17·0	7·9	-9·9	14 368·9	13·8	198·0	-9·5
	(516·5 to 581·7)	(9·5 to 23·9)*	(7·5 to 8·5)	(-15·4 to -4·9)*	(13 568·9 to 15 369·7)	(5·6 to 21·9)*	(187·0 to 211·7)	(-15·9 to -3
Cervical cancer	247·2	7·5	3·5	-16·0	7204·1	4·9	98·1	-15·8
	(204·1 to 263·5)	(1·2 to 15·5)*	(2·9 to 3·7)	(-20·7 to -9·8)*	(5855·6 to 7673·4)	(-1·4 to 13·1)	(79·9 to 104·5)	(-20·9 to -9
Uterine cancer	87·5	11·4	1·3	-14·9	1973·2	6·8	28·0	-16·6
	(83·1 to 92·0)	(5·4 to 19·3)*	(1·2 to 1·4)	(-19·4 to -9·0)*	(1875·5 to 2070·1)	(0·9 to 14·6)*	(26·6 to 29·4)	(-21·2 to -10
Ovarian cancer	165·0	22·1	2·4	-6.6	4141·9	20·8	57·7	-5·1
	(156·7 to 172·7)	(15·5 to 28·0)*	(2·3 to 2·5)	(-11.5 to -2.1)*	(3927·5 to 4340·6)	(13·8 to 27·0)*	(54·7 to 60·5)	(-10·4 to -0
Prostate cancer	380·9	30·8	6·1	-3·1	5540·6	26·5	85·6	-4·1
	(320·8 to 412·9)	(24·5 to 36·6)*	(5·2 to 6·7)	(-7·6 to 1·3)	(4536·2 to 5992·1)	(19·3 to 32·2)*	(70·4 to 92·8)	(-9·4 to 0·4)
Testicular cancer	8·7	2·9	0·1	-12·3	368·1	-1·8	4·9	-13·5
	(8·3 to 9·0)	(−1·1 to 7·0)	(0·1 to 0·1)	(-15·5 to -8·8)*	(350·8 to 386·9)	(-6·0 to 2·6)	(4·6 to 5·1)	(-17·1 to -9·
Kidney cancer	131·8	27·4	2·0	-2·8	2910·0	21·9	41·7	-3.8
	(127·3 to 136·2)	(23·2 to 31·5)*	(1·9 to 2·1)	(-5·9 to 0·3)	(2799·9 to 3016·4)	(17·3 to 26·4)*	(40·2 to 43·3)	(-7.4 to -0.3
Bladder cancer	186·2	23·4	2·9	-7·7	3150·2	18·0	46·9	-9·4
	(180·5 to 191·7)	(19·4 to 27·0)*	(2·9 to 3·0)	(-10·6 to -5·1)*	(3043·9 to 3242·0)	(13·2 to 21·9)*	(45·4 to 48·3)	(-12·9 to -6·
Brain and nervous system cancer	227·0	21·6	3·2	-1·8	7554·1	13·5	103·6	-3·9
	(204·8 to 241·3)	(17·3 to 28·9)*	(2·9 to 3·4)	(-5·4 to 4·2)	(6820·7 to 8181·2)	(9·1 to 20·5)*	(93·5 to 111·8)	(-7·6 to 2·1)

	All age deaths (th	iousands)	Age–standardi (per 100 000)	sed death rate	All age YLLs (thousand	ls)	Age-standardised (per 100 000)	YLL rate
	2016	Percent change 2006-16	2016	Percent change 2006-16	2016	Percent change 2006-16	2016	Percent chang 2006-16
ntinued from previous pag	e)							
Thyroid cancer	42·9 (41·2 to 44·7)	19·8 (14·4 to 26·2)*	0.6 (0.6 to 0.7)	-7·6 (-11·5 to -2·7)*	1043·2 (998·7 to 1088·0)	15·0 (9·0 to 21·7)*	14·6 (14·0 to 15·3)	-8·2 (-12·9 to -2·8
Mesothelioma	30·2 (28·3 to 31·9)	28·9 (23·1 to 33·9)*	0·5 (0·4 to 0·5)	-0·9 (-5·3 to 3·0)	649·6 (610·1 to 688·0)	23·4 (17·8 to 28·1)*	9·3 (8·8 to 9·9)	-2·8 (-7·1 to 0·9)
Hodgkin's lymphoma	28·7 (24·6 to 33·8)	-6·2 (-9·8 to -3·1)*	0·4 (0·3 to 0·5)	-22·4 (-25·3 to -19·9)*	1097·7 (916·4 to 1300·8)	-11·7 (-14·9 to -8·3)*	14·9 (12·4 to 17·6)	-23·1 (-25·9 to -20
Non-Hodgkin lymphoma	239·6 (221·2 to 247·9)	27·3 (21·5 to 31·0)*	3·6 (3·3 to 3·7)	-0·6 (-5·1 to 2·1)	6636.0 (6030.0 to 6928.7)	22·3 (15·5 to 26·8)*	92·8 (84·5 to 96·8)	1·2 (-4·4 to 4·8)
Multiple myeloma	98·4 (87·4 to 109·8)	28·7 (24·5 to 33·9)*	1·5 (1·3 to 1·7)	-2·6 (-5·7 to 1·2)	2044·4 (1839·2 to 2262·6)	26·5 (22·1 to 32·2)*	29·5 (26·6 to 32·7)	-1·8 (-5·2 to 2·5)
Leukaemia	310-2	8.7	4.6	-11.9	9990.0	-2.4	138-4	-15-2
Acute lymphoid	(286·1 to 324·4) 50·9	(5·5 to 12·3)* 12·5	(4·2 to 4·8) 0·7	(-14·4 to -9·2)*	(9167·1 to 10596·1) 2391·0	(-6.6 to 1.9)	(127·1 to 146·9) 32·6	(-18·7 to -11 -6·0
leukaemia Chronic lymphoid	(46·2 to 55·6)	(1·7 to 18·0)* 18·0	(0.6 to 0.8) 0.6	(-11·8 to 1·7) -11·6	(2182·1 to 2644·5) 645·9	(-8.0 to 9.6)	(29·7 to 36·0) 9·5	(-16·1 to -0·4
leukaemia	35·4 (33·1 to 40·1)	(13·6 to 22·9)*	(0·5 to 0·6)	(-14·7 to -8·1)*	(602·6 to 738·7)	(7·7 to 17·2)*	(8·9 to 10·8)	(-15·6 to -8·
Acute myeloid leukaemia	85·3 (78·4 to 89·7)	22·1 (17·7 to 25·6)*	1·3 (1·2 to 1·3)	-2·2 (-5·4 to 0·5)	2622·6 (2419·5 to 2809·8)	13·8 (8·6 to 18·0)*	36.5 (33.7 to 38.9)	-3·0 (-7·1 to 0·5)
Chronic myeloid leukaemia	21·9 (20·2 to 23·8)	-2·8 (-6·7 to 0·9)	0·3 (0·3 to 0·3)	-24·0 (-27·1 to -21·1)*	598.0 (538.8 to 661.3)	-7·1 (-11·3 to -2·4)*	8·2 (7·4 to 9·1)	-23·7 (-27·0 to -20
Other leukaemia	116·6 (103·3 to 123·0)	-0.9 (-6.0 to 4.5)	1·7 (1·5 to 1·8)	–18⋅6 (–22⋅5 to –14⋅4)*	3732·4 (3252·4 to 3950·1)	-15·1 (-20·1 to -9·6)*	51·7 (45·1 to 54·6)	–25·5 (–29·7 to –20
Other neoplasms	431·3 (392·7 to 443·8)	30·0 (24·5 to 33·0)*	6·4 (5·8 to 6·5)	2·8 (-1·8 to 5·1)	12 626·3 (11 487·3 to 13 043·6)	21·5 (16·8 to 24·9)*	175·3 (159·3 to 181·1)	2·2 (-1·8 to 4·9)
Cardiovascular diseases	17 646-6 (17 281-7 to 18 071-1)	14·5 (12·1 to 17·1)*	277·9 (272·1 to 284·6)	-14·5 (-16·2 to -12·5)*	319 638·7 (312 436·7 to 327 187·0)	8-0 (5-7 to 10-7)*	4683·9 (4580·4 to 4794·3)	-15·7 (-17·5 to -13
Rheumatic heart disease	314·6 (302·3 to 328·7)	-7·4 (-13·5 to 0·7)	4·7 (4·5 to 4·9)	-26·9 (-31·6 to -20·8)*	8347·6 (7957·2 to 8806·0)	-16·5 (-22·3 to -10·0)*	116·5 (111·1 to 122·7)	-30·1 (-34·9 to -24
Ischaemic heart disease	9480·5 (9230·5 to 9757·7)	19·0 (16·2 to 22·1)*	149·7 (145·8 to 154·1)	-11·6 (-13·6 to -9·3)*	167 695·2 (163 400·6 to 172 479·7)	13·2 (10·1 to 16·2)*	2461·1 (2398·0 to 2530·4)	-12·3 (-14·6 to -10
Cerebrovascular disease	5528·2 (5334·6 to 5734·7)	5·1 (2·7 to 7·9)*	86·5 (83·3 to 89·9)	-21·0 (-22·9 to -19·0)*	101 992.8 (99 104.6 to 105 018.7)	0.9 (-1.5 to 3.4)	1496·3 (1451·8 to 1542·8)	-21·5 (-23·4 to -19
Ischaemic stroke	2690·2 (2571·8 to 2817·6)	9·3 (5·9 to 12·9)*	43·4 (41·4 to 45·5)	-19·3 (-21·7 to -16·7)*	40 095·1 (38 501·7 to 41 842·1)	5·0 (1·8 to 8·5)*	611·6 (587·1 to 638·0)	-20·1 (-22·6 to -17
Haemorrhagic stroke	2838·1 (2748·6 to 2934·1)	1·5 (-0·7 to 3·7)	43·1 (41·7 to 44·7)	-22·7 (-24·4 to -21·1)*	61897.6 (60240.2 to 63722.7)	-1·6 (-3·8 to 0·6)	884·7 (860·4 to 910·9)	-22·5 (-24·3 to -20
Hypertensive heart disease	893.7 (698.6 to 982.9)	28·7 (14·5 to 42·9)*	14·3 (11·0 to 15·7)	-4·4 (-14·8 to 5·7)	14 955·0 (12 105·8 to 16 330·6)	19·4 (8·5 to 33·0)*	221·7 (178·6 to 241·8)	-7·2 (-15·9 to 3·0
Cardiomyopathy and myocarditis	339·5 (282·6 to 371·1)	13·1 (5·1 to 23·9)*	5·2 (4·3 to 5·7)	-13·0 (-19·0 to -4·7)*	8159·0 (7052·7 to 9049·7)	0·7 (−8·5 to 12·6)	114·7 (99·2 to 126·6)	-16·5 (-23·7 to -7·0
Myocarditis	46·5 (35·8 to 51·1)	8·8 (-0·7 to 24·8)	0·7 (0·6 to 0·8)	-17·1 (-24·7 to -2·4)*	1234·4 (992·2 to 1358·3)	-5·4 (-14·5 to 5·0)	17·3 (13·9 to 19·0)	-18·1 (-26·0 to -8·
Alcoholic cardiomyopathy	83·3 (67·2 to 102·9)	-4·6 (-21·3 to 17·0)	1·2 (1·0 to 1·4)	-24·0 (-36·8 to -7·5)*	2494·3 (1967·4 to 3151·6)	-10·9 (-28·8 to 14·2)	33.8 (26.8 to 42.6)	-27·0 (-41·3 to -7·)
Other cardiomyopathy	209·7 (170·3 to 224·7)	23·4 (16·5 to 31·4)*	3·3 (2·7 to 3·5)	-7·1 (-12·6 to -1·1)*	4430·4 (3771·6 to 4730·0)	10·7 (3·4 to 19·4)*	63·5 (53·9 to 67·8)	-9·2 (-15·0 to -2·
Atrial fibrillation and	239·2 (188·7 to 293·6)	42·8 (39·0 to 46·6)*	4·0 (3·2 to 5·0)	-1·1 (-3·2 to 1·0)	2336·9 (1890·4 to 2827·8)	35·7 (32·2 to 39·5)*	37·8 (30·5 to 45·8)	-1·0 (-3·3 to 1·1)
flutter	(100.) (0.293.0)	(33.0 to 40.0)	(3.2 to 3.0)	(-2.2 to 1.0)	(10)0 + 10 202/ 0/	(52 2 10 55 5)	(30.3 to 43.0)	( ) ) (0 1 1)

	All age deaths (th	nousands)	Age–standardi (per 100 000)	sed death rate	All age YLLs (thousand	s)	Age-standardised (per 100 000)	YLL rate
	2016	Percent change 2006–16	2016	Percent change 2006–16	2016	Percent change 2006–16	2016	Percent change 2006-16
ontinued from previous pag	e)							
Aortic aneurysm	166·6 (162·0 to 171·6)	20·5 (17·0 to 24·9)*	2·6 (2·6 to 2·7)	-10·1 (-12·6 to -7·0)*	2881·8 (2800·9 to 2975·5)	14·8 (10·7 to 20·1)*	42·6 (41·4 to 43·9)	-10·9 (-13·9 to -7·1)*
Peripheral vascular disease	60·7 (45·4 to 89·5)	37·4 (26·0 to 51·3)*	1·0 (0·8 to 1·5)	-2·6 (-10·5 to 6·9)	715·5 (544·4 to 1007·0)	28·5 (17·9 to 42·5)*	11·2 (8·5 to 15·9)	-4·2 (-12·1 to 5·7)
Endocarditis	96·0 (82·1 to 112·8)	29·2 (24·0 to 33·5)*	1·5 (1·3 to 1·7)	-1·1 (-5·2 to 2·8)	2329·1 (2067·1 to 2756·1)	18·5 (11·8 to 23·9)*	33·0 (29·2 to 39·1)	-1·3 (-6·7 to 3·0)
Other cardiovascular and circulatory diseases	527·5 (493·1 to 627·5)	20·5 (16·6 to 26·1)*	8·4 (7·8 to 9·9)	-9·8 (-12·8 to -5·9)*	10 225·8 (9436·4 to 12 584·1)	10·0 (6·0 to 15·8)*	149·1 (137·9 to 182·7)	-11·2 (-14·2 to -6·6)
Chronic respiratory diseases	3542·3 (3403·6 to 3739·6)	5·6 (2·8 to 9·1)*	56·0 (53·8 to 59·2)	-20·6 (-22·7 to -18·0)*	61574·6 (59099·4 to 65209·2)	-0·2 (-2·9 to 3·8)	917·9 (881·0 to 971·6)	-22·2 (-24·4 to -19·3)*
Chronic obstructive pulmonary disease	2934·3 (2817·2 to 3120·4)	5·5 (2·4 to 9·5)*	46·8 (45·0 to 49·8)	-23·4 (-23·4 to -18·2)*	47 146·2 (44 992·8 to 50 032·3)	0·5 (−2·5 to 4·9)	712·5 (681·0 to 755·9)	–22·7 (–24·9 to –19·≀
Pneumoconiosis	21·5 (20·4 to 23·0)	2·0 (-5·1 to 7·6)	0·3 (0·3 to 0·4)	-21·8 (-27·1 to -17·6)*	414·9 (391·5 to 450·2)	-5·1 (-13·1 to 0·7)	6.0 (5.7 to 6.6)	-25·1 (-31·2 to -20·7
Silicosis	10·4 (9·6 to 11·7)	-1·6 (-14·7 to 5·5)	0·2 (0·1 to 0·2)	-24·3 (-34·1 to -19·0)*	210·2 (194·3 to 230·8)	-7.6 (-21.7 to -0.1)*	3·0 (2·8 to 3·3)	-27·1 (-38·0 to -21·
Asbestosis	3·5 (2·4 to 4·1)	21·0 (13·3 to 30·9)*	0·1 (0·0 to 0·1)	-7·9 (-13·7 to -0·4)*	61·0 (46·3 to 71·9)	10·9 (4·4 to 19·6)*	0·9 (0·7 to 1·1)	-11·9 (-17·3 to -4·3)
Coal workers pneumoconiosis	2·7 (1·8 to 3·1)	-11·3 (-19·5 to 0·4)	0·0 (0·0 to 0·0)	-32·6 (-38·8 to -23·9)*	46·6 (30·4 to 54·2)	-16·6 (-24·6 to -6·6)*	0·7 (0·5 to 0·8)	-35·2 (-41·3 to -27·
Other pneumoconiosis	4·9 (4·2 to 6·6)	7·3 (-1·3 to 15·9)	0·1 (0·1 to 0·1)	-17·5 (-24·0 to -11·0)*	97·2 (81·9 to 127·9)	-2·0 (-9·5 to 6·0)	1·4 (1·2 to 1·9)	-22·2 (-28·3 to -15·
Asthma	420·0 (338·8 to 517·7)	-2·6 (-10·0 to 4·1)	6⋅3 (5⋅1 to 7⋅8)	-24·3 (-30·3 to -19·1)*	10 499·3 (8643·2 to 12 621·2)	-9·1 (-15·5 to -2·6)*	148·5 (122·1 to 178·6)	-26·0 (-31·3 to -21·
Interstitial lung disease and pulmonary sarcoidosis	127·5 (90·8 to 147·7)	40·4 (25·9 to 51·8)*	2·0 (1·4 to 2·3)	5·9 (-4·3 to 13·9)	2305·4 (1695·6 to 2717·0)	33·3 (17·2 to 46·1)*	34·1 (25·0 to 40·0)	4·3 (-7·6 to 14·0)
Other chronic respiratory diseases	39·0 (27·3 to 45·6)	24·3 (15·6 to 33·4)*	0·6 (0·4 to 0·7)	-1·1 (-7·6 to 5·5)	1208-8 (847-4 to 1438-7)	12·6 (2·9 to 23·8)*	16·8 (11·8 to 20·0)	-3·6 (-11·5 to 5·2)
Cirrhosis and other chronic liver diseases	1256-9 (1197-1 to 1376-9)	12·4 (7·2 to 18·4)*	18·0 (17·1 to 19·6)	-11·1 (-15·2 to -6·5)*	37 283·1 (35 413·3 to 41 443·0)	7·1 (1·8 to 13·4)*	509·4 (483·8 to 565·8)	-12·5 (-16·8 to -7·5
Cirrhosis and other chronic liver diseases due to hepatitis B	365·6 (330·8 to 422·6)	12·0 (6·3 to 19·1)*	5·2 (4·7 to 6·0)	-11·4 (-15·9 to -6·0)*	10 846·5 (9787·9 to 12 777·4)	7·8 (1·9 to 15·0)*	147·9 (133·4 to 173·8)	-12·3 (-17·0 to -6·4
Cirrhosis and other chronic liver diseases due to hepatitis C	326·8 (295·1 to 365·0)	15·5 (10·0 to 22·0)*	4·7 (4·2 to 5·2)	-9·3 (-13·7 to -4·3)*	9455·5 (8516·3 to 10 669·0)	11·8 (6·2 to 18·3)*	129·1 (116·5 to 145·1)	-9.8 (-14.3 to -4.6
Cirrhosis and other chronic liver diseases due to alcohol use	334·9 (306·5 to 371·9)	13·7 (8·8 to 19·6)*	4·8 (4·4 to 5·3)	-11·0 (-14·6 to -6·5)*	9440·3 (8601·0 to 10 523·6)	9·4 (4·2 to 15·7)*	129·1 (117·6 to 143·7)	-12·1 (-16·1 to -7·1
Cirrhosis and other chronic liver diseases due to other causes	229·6 (206·2 to 258·1)	7·4 (2·2 to 13·1)*	3·3 (3·0 to 3·7)	-13·5 (-17·4 to -9·4)*	7540·8 (6769·2 to 8562·4)	-1·7 (-7·0 to 4·4)	103·2 (92·9 to 117·4)	-16·3 (-20·7 to -11·
Digestive diseases	1092·3 (1042·8 to 1177·8)	9.0 (5.8 to 13.3)*	16·7 (15·9 to 17·9)	-15·7 (-18·2 to -12·3)*	27 082·1 (25 736·0 to 29 026·4)	-0·8 (-4·7 to 3·1)	383·8 (364·7 to 411·3)	-17·6 (-20·7 to -14·6)*
Peptic ulcer disease	246·7 (230·1 to 272·7)	-7·6 (-11·8 to -3·9)*	3·7 (3·5 to 4·1)	-28·7 (-31·9 to -25·8)*	5742·3 (5308·9 to 6470·0)	-14·6 (-18·4 to -11·1)*	81·3 (75·3 to 91·4)	-30·8 (-33·9 to -27·
Gastritis and duodenitis	43·0 (39·3 to 47·7)	5·2 (-0·6 to 12·3)	0·7 (0·6 to 0·7)	-19·3 (-23·9 to	1017·4 (930·6 to 1148·4)	-1·1 (-8·1 to 7·6)	14·4 (13·2 to 16·2)	-19·7 (-24·7 to -13·

	All age deaths (th	ousands)	Age–standardi (per 100 000)	sed death rate	All age YLLs (thousand	s)	Age–standardised (per 100 000)	YLL rate
	2016	Percent change 2006-16	2016	Percent change 2006–16	2016	Percent change 2006–16	2016	Percent change 2006-16
Continued from previous page	e)							
Appendicitis	50·2	-3·3	0·7	-19·7	1886·6	-13·2	25·8	-23·3
	(45·0 to 57·4)	(-10·1 to 4·3)	(0·6 to 0·8)	(-25·9 to -13·7)*	(1684·3 to 2200·2)	(-21·3 to -4·6)*	(23·0 to 30·1)	(-30·3 to -16·0
Paralytic ileus and intestinal obstruction	254-6 (213-3 to 280-8)	17·2 (11·3 to 25·2)*	3·9 (3·2 to 4·2)	-7·3 (-11·9 to -1·7)*	7572·5 (6329·3 to 8263·9)	3·2 (-2·9 to 10·5)	107·2 (89·8 to 116·8)	-10·6 (-15·5 to -5·0)
Inguinal, femoral, and abdominal hernia	43·7 (35·6 to 52·1)	6·1 (-1·3 to 12·9)	0·7 (0·6 to 0·8)	-19·0 (-24·8 to -14·0)*	954·6 (739·8 to 1139·7)	-3·4 (-8·8 to 1·4)	13·7 (10·6 to 16·3)	-21·3 (-26·0 to -17·6
Inflammatory bowel disease	41·6	13·4	0·6	-14·1	981·6	6·0	13·9	-12·9
	(34·5 to 45·1)	(1·6 to 26·8)*	(0·5 to 0·7)	(-22·0 to -3·5)*	(819·4 to 1144·7)	(-10·3 to 18·7)	(11·6 to 16·2)	(-24·8 to -3·0)
Vascular intestinal disorders	100·9	22·4	1·6	-9·0	1671·0	16·6	25·0	-9·5
	(92·9 to 113·7)	(16·2 to 28·6)*	(1·5 to 1·8)	(-13·6 to -4·5)*	(1537·0 to 1908·2)	(10·2 to 23·5)*	(23·0 to 28·6)	(-14·4 to -4·7)
Gallbladder and biliary diseases	101·8	21·6	1·6	-9·0	1866-8	11·6	27·3	-11·5
	(96·1 to 118·1)	(16·9 to 27·3)*	(1·5 to 1·9)	(-12·6 to -4·6)*	(1758-6 to 2184-2)	(7·8 to 16·3)*	(25·7 to 31·9)	(-14·6 to -7·7)
Pancreatitis	112·0	15·4	1·6	-8·7	3274·2	9·5	44·7	-9·7
	(97·4 to 124·6)	(9·3 to 21·8)*	(1·4 to 1·8)	(-13·3 to -3·9)*	(2832·8 to 3650·6)	(2·4 to 16·5)*	(38·7 to 49·9)	(-15·4 to -4·1)
Other digestive diseases	97·7	15·9	1·5	-12·4	2115·0	4·3	30·4	-14·5
	(88·9 to 108·1)	(10·9 to 21·4)*	(1·4 to 1·7)	(-15·7 to -8·7)*	(1937·5 to 2386·8)	(-4·2 to 14·2)	(27·9 to 34·2)	(-20·5 to -7·8)
Neurological disorders	2825.8 (2497.0 to 3217.6)	40·5 (38·0 to 42·9)*	47·6 (42·0 to 54·2)	-0·4 (-1·7 to 1·0)	34154·5 (30 976·2 to 38 350·7)	24·1 (21·1 to 27·3)*	532·3 (479·5 to 601·2)	-2·9 (-4·8 to -0·9)
Alzheimer's disease and other dementias	2382·1 (2060·4 to 2777·6)	44·7 (41·9 to 47·4)*	40·8 (35·4 to 47·5)	0·1 (-1·3 to 1·6)	22 348·8 (19 381·8 to 26 349·2)	37·4 (34·7 to 39·8)*	365·6 (317·0 to 431·4)	0·1 (-1·5 to 1·6)
Parkinson's disease	211·3	40·1	3·5	2·6	2528·1	35·4	40·4	2·6
	(167·8 to 265·2)	(36·6 to 43·6)*	(2·7 to 4·4)	(0·5 to 4·7)*	(1992·3 to 3147·4)	(32·4 to 38·5)*	(31·7 to 50·2)	(0·5 to 4·7)*
Epilepsy	126·1	-1·4	1·7	-14·2	5945·4	-8·5	80·0	-16·9
	(118·6 to 135·5)	(-7·5 to 7·4)	(1·6 to 1·9)	(-19·2 to -6·9)*	(5555·1 to 6409·6)	(-15·3 to 1·3)	(74·7 to 86·3)	(-23·1 to -8·1)
Multiple sclerosis	18·9	17·1	0·3	-7·3	567·4	12·4	7·7	-8·9
	(16·6 to 21·0)	(5·4 to 22·5)*	(0·2 to 0·3)	(-16·1 to -3·1)*	(517·3 to 646·9)	(2·2 to 19·0)*	(7·0 to 8·8)	(-16·6 to -3·6
Motor neuron disease	34·3	25·3	0·5	-2·7	855-9	19·4	12·2	-4·0
	(33·1 to 35·4)	(20·4 to 28·7)*	(0·5 to 0·5)	(-6·7 to 0·0)*	(819-4 to 883-3)	(14·2 to 22·4)*	(11·6 to 12·6)	(-8·0 to -1·5)
Other neurological disorders	53·1	24·5	0·8	2·1	1908·8	13·9	26·4	0·4
	(50·9 to 55·4)	(18·9 to 29·2)*	(0·7 to 0·8)	(-1·8 to 5·5)	(1775·7 to 2020·3)	(7·1 to 20·1)*	(24·5 to 27·9)	(-4·9 to 5·3)
Mental and substance use disorders	318·3 (283·2 to 343·7)	7·0 (0·3 to 15·0)*	4·3 (3·9 to 4·7)	-11·4 (-17·0 to -5·0)*	12 033·7 (10 748·3 to 13 076·4)	1·9 (-5·2 to 10·5)	159·5 (142·4 to 173·2)	-13·3 (-19·4 to -6·2
Alcohol use disorders	173·9 (145·5 to 190·9)	1·1 (−7·1 to 10·5)	2·4 (2·0 to 2·6)	-17·6 (-24·3 to -10·2)*	6214·0 (5164·1 to 6877·8)	-3·2 (-11·5 to 6·8)	82·6 (68·7 to 91·3)	-19·3 (-26·2 to -11·
Drug use disorders	143·8	15·2	2·0	-2·6	5787·3	8·0	76·5	-5·9
	(130·3 to 158·8)	(4·8 to 26·4)*	(1·8 to 2·2)	(-11·3 to 6·7)	(5264·5 to 6426·7)	(-2·1 to 20·4)	(69·6 to 84·9)	(-14·5 to 4·8)
Opioid use disorders	86·2	15·2	1·2	-1·5	3656·9	8·1	48·2	-5·1
	(72·7 to 94·7)	(2·2 to 30·7)*	(1·0 to 1·3)	(-12·8 to 11·3)	(3098·2 to 4048·4)	(-4·2 to 24·3)	(40·8 to 53·3)	(-15·8 to 8·9)
Cocaine use disorders	8.8	6·8	0·1	-10·6	357·0	2·6	4·7	-12·0
	(7.1 to 11.3)	(-1·1 to 16·9)	(0·1 to 0·2)	(-17·1 to -2·0)*	(289·0 to 463·9)	(-5·3 to 13·4)	(3·8 to 6·1)	(-18·8 to -2·8
Amphetamine use disorders	5·2	16·7	0·1	-1·2	224·2	12·1	2·9	-2·8
	(4·3 to 6·9)	(5·3 to 32·3)*	(0·1 to 0·1)	(-10·7 to 12·4)	(185·2 to 300·3)	(0·5 to 28·2)*	(2·4 to 3·9)	(-12·8 to 11·4
Other drug use disorders	43·5	16·9	0·6	-3·2	1549·2	8·3	20·7	-6⋅6
	(39·4 to 52·9)	(6·9 to 25·6)*	(0·6 to 0·7)	(-11·5 to 3·8)	(1395·6 to 1961·5)	(-1·7 to 17·7)	(18·7 to 26·0)	(-15⋅2 to 1⋅4)
Eating disorders	0·6	4·6	0·0	-6·4	32·4	3·0	0·4	-6.9
	(0·5 to 0·7)	(-0·7 to 10·9)	(0·0 to 0·0)	(-11·2 to -1·1)*	(28·8 to 36·1)	(-2·4 to 9·6)	(0·4 to 0·5)	(-11.8 to −1.3
Anorexia nervosa	0·5	2·9	0·0	-7·8	29·2	1·5	0·4	-8·1
	(0·5 to 0·6)	(-2·7 to 9·2)	(0·0 to 0·0)	(-12·7 to -2·5)*	(25·8 to 32·4)	(-4·2 to 7·9)	(0·3 to 0·4)	(-13·1 to -2·4
							(Table 2 conti	inues on next pa

	All age deaths (th	nousands)	Age-standardi (per 100 000)	sed death rate	All age YLLs (thousand	s)	Age-standardised (per 100 000)	YLL rate
	2016	Percent change 2006–16	2016	Percent change 2006-16	2016	Percent change 2006–16	2016	Percent chang 2006–16
ntinued from previous pag	e)							
Bulimia nervosa	0.1	21.8	0.0	6.4	3.2	19.7	0.0	5.7
51. 51	(0·1 to 0·1)	(10·4 to 33·0)*	(0·0 to 0·0)	(-3·7 to 16·0)	(2·8 to 4·0)	(8·2 to 30·7)*	(0·0 to 0·1)	(-4·5 to 15·3)
Diabetes, urogenital, blood, and endocrine diseases	3191·1 (3112·9 to 3271·9)	28·4 (26·3 to 30·4)*	49·1 (47·9 to 50·3)	-1·6 (-3·2 to -0·2)*	71 460·5 (69 629·0 to 73 928·8)	16.6 (14.7 to 18.8)*	1023·2 (997·4 to 1057·7)	-4·9 (-6·4 to -3·1
Diabetes mellitus	1437·7 (1402·7 to 1471·0)	31·1 (28·9 to 33·4)*	22·1 (21·6 to 22·7)	-0·9 (-2·5 to 0·8)	28 650·0 (27 998·1 to 29 279·4)	25·3 (23·2 to 27·7)*	415·4 (405·9 to 424·6)	-2·1 (-3·8 to -0·3)
Acute glomerulonephritis	11·0 (10·5 to 11·5)	10·4 (4·9 to 15·6)*	0·2 (0·2 to 0·2)	-10·8 (-15·2 to -6·4)*	320·4 (305·4 to 337·8)	-3·7 (-8·7 to 1·4)	4·5 (4·2 to 4·7)	-17·5 (-21·6 to −13
Chronic kidney disease	1186.6 (1150.7 to 1236.6)	28·8 (25·5 to 31·4)*	18·2 (17·7 to 19·0)	-1·5 (-3·9 to 0·4)	26 260·5 (25 371·0 to 27 674·3)	16·9 (13·9 to 20·0)*	373·9 (361·5 to 393·3)	-5·0 (-7·4 to -2·7)
Chronic kidney disease due to diabetes mellitus	500·8 (452·4 to 544·0)	30·1 (26·2 to 32·8)*	7.6 (6.9 to 8.3)	-0·6 (-3·4 to 1·3)	10 965·2 (9948·0 to 11 927·8)	22·4 (18·7 to 25·4)*	156·2 (141·9 to 169·7)	-3·3 (-6·0 to -1·0
Chronic kidney disease due to hypertension	299·7 (268·2 to 335·5)	34·7 (30·5 to 38·0)*	4·8 (4·3 to 5·4)	-1·0 (-4·0 to 1·0)	4927·1 (4406·7 to 5548·1)	25·1 (21·1 to 28·6)*	73·0 (65·5 to 82·3)	-2·9 (-5·8 to -0·6
Chronic kidney disease due to glomerulonephritis	150·1 (133·2 to 168·9)	17·3 (13·8 to 20·7)*	2·2 (2·0 to 2·5)	-6⋅3 (-8⋅5 to -4⋅2)*	4453·8 (3958·4 to 5035·2)	5.0 (1.7 to 8.7)*	61.5 (54.8 to 69.5)	-9.9 (-12⋅3 to -7⋅0
Chronic kidney disease due to other causes	236·0 (207·0 to 266·4)	27·1 (23·3 to 30·9)*	3.6 (3.2 to 4.1)	-0·9 (-3·5 to 1·4)	5914·5 (5263·1 to 6715·1)	11·2 (7·4 to 15·4)*	83·2 (74·2 to 94·3)	-6·3 (-8·9 to -3·3
Urinary diseases and male infertility	275·2 (267·0 to 284·1)	30·8 (25·8 to 34·5)*	4·3 (4·2 to 4·5)	-1·0 (-4·6 to 1·6)	5825·7 (5620·2 to 6028·5)	14·5 (8·6 to 18·8)*	84·1 (81·2 to 87·0)	-5·1 (-9·8 to -1·6
Interstitial nephritis and urinary tract infections	203·5 (193·7 to 213·9)	38.8 (31.8 to 45.2)*	3·3 (3·1 to 3·4)	3·4 (-1·4 to 7·8)	4040·9 (3794·0 to 4296·0)	24·1 (15·6 to 31·3)*	58·8 (55·2 to 62·4)	1·9 (-4·6 to 7·7)
Urolithiasis	18·7 (15·9 to 25·8)	17·4 (7·6 to 40·1)*	0·3 (0·2 to 0·4)	–9·0 (–16·5 to 7·9)	415·1 (351·4 to 568·3)	4·8 (-4·9 to 26·9)	5·9 (5·0 to 8·1)	-13·9 (-21·6 to 3·9
Other urinary diseases	52·9 (45·3 to 59·3)	10·8 (-0·4 to 25·3)	0·8 (0·7 to 0·9)	-13·2 (-22·2 to -2·2)*	1369·8 (1187·7 to 1559·0)	-4·6 (-12·8 to 9·0)	19·4 (16·8 to 22·0)	-19·3 (-26·5 to -8·
Gynaecological diseases	8·3 (7·4 to 9·0)	13·6 (3·6 to 23·8)*	0·1 (0·1 to 0·1)	-7·7 (-16·4 to 0·4)	265·5 (239·1 to 289·1)	2·8 (-4·6 to 12·5)	3·6 (3·2 to 3·9)	-12·8 (-19·1 to -4·
Uterine fibroids	2·9 (2·0 to 3·6)	15·8 (-3·0 to 37·2)	0·0 (0·0 to 0·1)	-7·2 (-22·9 to 9·8)	87·9 (59·0 to 109·9)	6·9 (-8·2 to 28·2)	1·2 (0·8 to 1·5)	-12·2 (-25·1 to 5·0
Polycystic ovarian syndrome	0·4 (0·2 to 0·8)	-13·2 (-25·1 to 9·3)	0·0 (0·0 to 0·0)	-26·5 (-36·5 to -7·8)*	18·7 (7·0 to 35·8)	-14·7 (-26·6 to 7·9)	0·2 (0·1 to 0·5)	-27·0 (-37·0 to -8·
Endometriosis	0·1 (0·0 to 0·1)	21·3 (-12·0 to 60·8)	0·0 (0·0 to 0·0)	3·7 (-24·8 to 37·6)	3·1 (1·2 to 4·5)	18·6 (-13·8 to 57·4)	0·0 (0·0 to 0·1)	2·9 (-25·6 to 36·
Genital prolapse	0.9 (0.5 to 1.3)	4·0 (-13·4 to 37·7)	0·0 (0·0 to 0·0)	-21⋅8 (-35⋅2 to 2⋅5)	14·4 (7·5 to 20·7)	-14·0 (-27·5 to 18·8)	0·2 (0·1 to 0·3)	-31·8 (-42·4 to -5·
Other gynaecological diseases	4·0 (2·9 to 5·0)	18·2 (6·0 to 37·3)*	0·1 (0·0 to 0·1)	-1·4 (-11·7 to 14·4)	141·4 (101·4 to 171·9)	4·9 (-5·7 to 21·9)	1·9 (1·4 to 2·3)	-8·2 (-17·2 to 6·8
Haemoglobinopathies and haemolytic anaemias	128·0 (113·1 to 149·1)	3·0 (-1·7 to 10·1)	1·9 (1·7 to 2·2)	-12·3 (-15·8 to -7·2)*	5749·2 (5096·8 to 6685·3)	-7·4 (-14·0 to 2·7)	80·0 (70·9 to 93·4)	-14·5 (-20·6 to -5·
Thalassaemias	6·3 (5·4 to 7·7)	-33·0 (-39·6 to -18·9)*	0·1 (0·1 to 0·1)	-35·6 (-42·0 to -21·7)*	493·3 (422·8 to 608·9)	-34·0 (-40·9 to -19·3)*	6.9 (5.9 to 8.6)	-36·4 (-43·2 to -22
Sickle cell disorders	55·3 (48·1 to 65·8)	-1·0 (-9·7 to 11·2)	0·8 (0·7 to 0·9)	-6⋅5 (-14⋅7 to 5⋅5)	3800·6 (3296·5 to 4494·7)	-4·1 (-13·5 to 9·8)	52·2 (45·2 to 62·0)	-8·4 (-17·6 to 5·4
G6PD deficiency	17·9 (15·3 to 21·6)	18·6 (14·3 to 23·3)*	0·2 (0·2 to 0·3)	1·2 (-2·6 to 5·0)	711·8 (610·6 to 850·2)	4·7 (0·7 to 9·9)*	9.6 (8.2 to 11.4)	-7·6 (-11·1 to -3·0

	All age deaths (th	nousands)	Age-standardi (per 100 000)	sed death rate	All age YLLs (thousand	s)	Age-standardised (per 100 000)	YLL rate
	2016	Percent change 2006-16	2016	Percent change 2006–16	2016	Percent change 2006-16	2016	Percent change 2006–16
(Continued from previous page	e)							
Other haemoglobino- pathies and haemolytic anaemias	48·6 (42·7 to 56·9)	10·5 (6·9 to 14·7)*	0·8 (0·7 to 0·9)	-17·3 (-19·8 to -14·5)*	743·6 (651·5 to 875·2)	-9·1 (-12·2 to -5·9)*	11·2 (9·8 to 13·2)	-26·5 (-28·8 to -23·8)*
Endocrine, metabolic, blood, and immune disorders	144·3 (122·6 to 153·6)	24·4 (17·3 to 29·0)*	2·2 (1·8 to 2·3)	-0.6 (-5.9 to 2.8)	4389·1 (3902·7 to 4910·9)	7.6 (1.8 to 13.6)*	61·8 (54·9 to 68·8)	-6·2 (-11·0 to -1·1)*
Musculoskeletal	89·2	16·3	1·4	-10·2	2198·2	6·8	30·8	-11·0
disorders	(78·9 to 98·1)	(11·7 to 20·4)*	(1·2 to 1·5)	(-13·5 to -7·1)*	(1965·6 to 2494·1)	(1·6 to 11·5)*	(27·6 to 34·9)	(-15·0 to -7·4)*
Rheumatoid arthritis	31·0	8·5	0·5	-17·7	574·2	0·6	8·5	-20·6
	(26·5 to 35·8)	(3·3 to 14·9)*	(0·4 to 0·6)	(-21·7 to -13·1)*	(487·6 to 669·0)	(-4·6 to 7·8)	(7·2 to 9·8)	(-24·4 to -15·4)*
Other musculoskeletal disorders	58·2	20·9	0·9	-5·5	1624·1	9·2	22·4	-6·7
	(51·1 to 64·6)	(13·8 to 25·7)*	(0·8 to 1·0)	(-10·8 to -1·1)*	(1432·7 to 1864·5)	(2·1 to 13·7)*	(19·7 to 25·6)	(-12·4 to -3·1)*
Other non- communicable diseases	639·7 (576·4 to 703·6)	-10·5 (-17·9 to -1·7)*	9·3 (8·4 to 10·3)	-15·0 (-21·5 to -7·1)*	45 970·6 (40 880·9 to 50 868·2)	-15·8 (-23·1 to -7·4)*	660·3 (587·0 to 731·0)	-17·7 (-24·7 to -9·3)*
Congenital anomalies	498·9	-16·5	7·1	-18·4	40707·2	-17·6	584·3	-18·9
	(440·2 to 556·6)	(-24·5 to -7·2)*	(6·3 to 8·0)	(-26·1 to -9·2)*	(35761·9 to 45 627·6)	(-25·5 to -8·1)*	(512·8 to 655·0)	(-26·6 to -9·6)*
Neural tube defects	40·1	-26·4	0·6	-27·1	3407·5	-26·7	49·3	-27·2
	(27·9 to 60·5)	(-37·6 to -13·8)*	(0·4 to 0·9)	(-38·1 to -14·5)*	(2362·1 to 5150·3)	(-37·9 to -14·1)*	(34·2 to 74·5)	(-38·3 to -14·6)*
Congenital heart	221·3	-18·8	3·1	-21·0	17 809·2	-19·9 (-27·5 to	254·4	-21·5
anomalies	(197·7 to 253·8)	(-26·4 to -6·5)*	(2·8 to 3·6)	(-28·3 to -8·9)*	(15 807·2 to 20 444·4)	-7·3)*	(225·6 to 292·1)	(-28·9 to -9·2)*
Orofacial clefts	2·2 (1·2 to 3·7)	-30·2 (-49·3 to −10·1)*	0·0 (0·0 to 0·1)	-30·3 (-49·4 to -10·3)*	192·2 (107·0 to 316·4)	-30·2 (-49·3 to -10·2)*	2·8 (1·6 to 4·6)	-30·4 (-49·4 to -10·4)*
Down's syndrome	14·8	-1·3	0·2	-9·4	981·2	-8·3	13·8	-12·8
	(12·8 to 18·4)	(-27·5 to 18·5)	(0·2 to 0·3)	(-32·5 to 8·1)	(850·2 to 1274·6)	(-33·7 to 13·5)	(11·9 to 18·0)	(-36·5 to 7·6)
Other chromosomal abnormalities	17·5	6·5	0·3	5·0	1457·9	5.8	21·0	4·8
	(13·2 to 24·6)	(-12·5 to 25·1)	(0·2 to 0·4)	(-13·7 to 23·0)	(1090·9 to 2066·9)	(-13·3 to 24·7)	(15·7 to 29·9)	(-14·1 to 23·4)
Congenital musculoskeletal and limb anomalies	8.8 (6.3 to 15.7)	-17·0 (-30·3 to 0·4)	0·1 (0·1 to 0·2)	-18·2 (-31·4 to -1·1)*	722·0 (519·7 to 1318·6)	-17·7 (-31·2 to 0·0)	10·4 (7·5 to 19·0)	-18·4 (-31·7 to -0·8)*
Urogenital congenital anomalies	12·1 (9·6 to 14·8)	-8·0 (-19·4 to 7·2)	0·2 (0·1 to 0·2)	-12·3 (-23·0 to 1·4)	896·5 (698·4 to 1105·0)	-11·8 (-23·0 to 3·4)	12·9 (10·0 to 15·9)	-13·7 (-24·7 to 1·0)
Digestive congenital anomalies	34·3	-18·2	0·5	-19·0	2915·7	-18·6	42·2	-19·1
	(26·5 to 53·2)	(-30·5 to -2·9)*	(0·4 to 0·8)	(-31·3 to -3·7)*	(2252·5 to 4540·7)	(-30·8 to -3·3)*	(32·6 to 65·8)	(-31·4 to -3·8)*
Other congenital anomalies	147·9	-13·1	2·1	-14·6	12 324·9	-13·7	177·5	-14·9
	(104·1 to 205·0)	(-25·1 to 3·3)	(1·5 to 2·9)	(-26·4 to 1·6)	(8589·3 to 17 181·3)	(-25·7 to 2·6)	(123·6 to 247·5)	(-26·7 to 1·4)
Skin and subcutaneous diseases	111·7	36·1	1·7	3·5	2759·2	25·3	39·7	5·7
	(71·8 to 144·4)	(26·8 to 47·9)*	(1·1 to 2·3)	(-3·0 to 12·5)	(1738·6 to 3611·7)	(11·9 to 41·8)*	(25·3 to 52·1)	(-5·0 to 19·4)
Cellulitis	18·9	58·3	0·3	20·3	437·3	44·9	6·2	19·2
	(10·4 to 25·5)	(46·5 to 76·9)*	(0·2 to 0·4)	(12·1 to 33·0)*	(235·6 to 565·9)	(30·4 to 69·8)*	(3·4 to 8·1)	(8·1 to 38·7)*
Pyoderma	62·0	36·0	0·9	7·1	1827·5	23·3	26·0	6·6
	(39·0 to 83·2)	(23·2 to 49·4)*	(0·6 to 1·3)	(-2·4 to 17·1)	(1139·9 to 2485·2)	(6·9 to 41·8)*	(16·2 to 35·3)	(-7·1 to 22·0)
Decubitus ulcer	26·4	23·7	0·4	-11·4	380·6	17·1	5·8	-9·0
	(16·9 to 36·0)	(16·8 to 34·6)*	(0·3 to 0·6)	(-16·7 to -2·3)*	(245·0 to 516·8)	(11·1 to 27·5)*	(3·7 to 7·8)	(-13·9 to -0·2)*
Other skin and subcutaneous diseases	4·3	36·3	0·1	4·6	113·8	22·4	1.6	5·5
	(3·0 to 6·3)	(27·5 to 48·2)*	(0·0 to 0·1)	(-2·4 to 14·8)	(77·8 to 160·5)	(12·1 to 36·2)*	(1.1 to 2.3)	(-2·8 to 17·2)
Sudden infant death syndrome	29·1	-17·4	0·4	-18·0	2504·2	-17·4	36·4	-18·0
	(23·4 to 34·9)	(-33·2 to -1·1)*	(0·3 to 0·5)	(-33·7 to -1·8)*	(2015·2 to 3003·1)	(-33·2 to -1·2)*	(29·3 to 43·6)	(-33·7 to -1·9)*
Injuries	4611·0 (4364·8 to 4768·9)	0·5 (-2·0 to 3·3)	64·4 (60·7 to 66·6)	-14·4 (-16·5 to -12·0)*	200 076·3 (191 347·7 to 207 066·5)	-6·7 (-9·5 to -3·6)*	2691-2 (2570-7 to 2786-3) (Table 2 conti	-16·6 (-19·1 to -13·8)* nues on next page)

	All age deaths (th	nousands)	Age–standardi (per 100 000)	sed death rate	All age YLLs (thousand	s)	Age-standardised (per 100 000)	YLL rate
	2016	Percent change 2006-16	2016	Percent change 2006-16	2016	Percent change 2006–16	2016	Percent change 2006-16
ontinued from previous pag Transport injuries	ge) 1437·3 (1400·0 to 1492·5)	-1·7 (-4·0 to 0·5)	19·6 (19·1 to 20·3)	-15·2 (-17·2 to -13·4)*	65706·9 (63870·9 to 68591·2)	-7·4 (-9·7 to -5·1)*	874·6 (850·1 to 912·9)	-17·2 (-19·2 to -15·
Road injuries	1342·3 (1307·6 to 1393·7)	-1·9 (-4·1 to 0·3)	18·3 (17·8 to 19·0)	-15·4 (-17·3 to -13·6)*	61412·1 (59638·9 to 64244·1)	-7·7 (-9·9 to -5·5)*	817·4 (793·6 to 854·7)	-17·4 (-19·3 to -15·5
Pedestrian road injuries	514·3	-3·1	7·1	-17·8	21741·0	-10·8	292·1	-20·9
	(485·8 to 546·7)	(-8·5 to -0·1)*	(6·7 to 7·6)	(-22·3 to -15·3)*	(20 466·4 to 23 243·5)	(-15·9 to -7·5)*	(275·1 to 312·3)	(-25·3 to -18·
Cyclist road injuries	74·7	0·2	1·0	-15·1	3095·5	-6·7	41·4	-17·8
	(68·5 to 83·5)	(-4·6 to 7·1)	(0·9 to 1·1)	(-19·2 to -9·2)*	(2811·6 to 3487·7)	(-11·8 to 0·1)	(37·6 to 46·7)	(-22·3 to -11·
Motorcyclist road injuries	251·3	-0·8	3·3	-12·2	12 601·4	-5·3	165·5	-14·2
	(227·0 to 269·9)	(-5·6 to 3·1)	(3·0 to 3·6)	(-16·4 to -8·9)*	(11 425·9 to 13 642·7)	(-9·7 to -1·3)*	(150·0 to 179·3)	(-18·1 to -10·
Motor vehicle road injuries	488·7	-1·5	6.6	-14·4	23 391·2	-6·0	310·6	-15·4
	(454·6 to 549·4)	(-5·1 to 4·8)	(6.1 to 7.4)	(-17·5 to -9·2)*	(21 813·5 to 26 453·9)	(-9·5 to 0·3)	(289·7 to 351·2)	(-18·5 to -9·8
Other road injuries	13·2	-0·9	0·2	-15·3*	582·9	-7·4	7·8	-17·2
	(12·2 to 16·4)	(-7·4 to 9·4)	(0·2 to 0·2)	(-20·8 to -6·3)	(535·1 to 725·8)	(-13·8 to 2·1)	(7·2 to 9·7)	(-22·9 to -8·8
Other transport injuries	95·0	1·8	1·3	-12·6	4294·8	-3·8	57·2	-14·1
	(88·8 to 106·6)	(-4·4 to 11·0)	(1·2 to 1·5)	(-17·7 to -4·9)*	(3991·3 to 4796·1)	(-10·4 to 5·4)	(53·1 to 63·9)	(-19·9 to -6·1
Unintentional injuries	1803·9 (1588·0 to 1889·3)	0.0 (-3.1 to 3.2)	26·3 (23·1 to 27·6)	-16·1 (-18·6 to -13·6)*	69727·1 (62737·6 to 73 048·2)	-13·4 (-16·3 to -9·8)*	961·0 (864·1 to 1007·6)	-22·3 (-24·8 to -19·2)*
Falls	678·5	20·0	10·5	-6·6	16 827·4	3·2	238·3	-12·2
	(559·2 to 719·3)	(13·1 to 25·1)*	(8·6 to 11·1)	(-11·7 to -2·8)*	(14 325·0 to 17 828·3)	(-4·3 to 9·1)	(201·6 to 252·8)	(-18·4 to -7·7
Drowning	302·9	-19·0	4·2	-27·4	16 575·7	-26·9	226·0	-32·3
	(272·7 to 322·4)	(-22·2 to -13·3)*	(3·8 to 4·5)	(-30·2 to -22·3)*	(15 016·4 to 17 803·4)	(-30·4 to -20·3)*	(204·4 to 243·0)	(-35·7 to -26·
Fire, heat, and hot substances	132·1	-8·6	1·9	-22·9	5696·0	-15·7	78·0	-24·2
	(110·1 to 141·6)	(-12·9 to -3·4)*	(1·6 to 2·0)	(-26·1 to -19·1)*	(4651·7 to 6188·5)	(-21·1 to -7·8)*	(63·9 to 84·8)	(-29·0 to -17·
Poisonings	57·1	-13·9	0.8	-25·0	2851·0	-18·8	38·9	-25·9
	(42·4 to 63·6)	(-23·9 to -0·8)*	(0.6 to 0.9)	(-33·6 to -13·7)*	(2118·6 to 3240·5)	(-29·3 to -4·9)*	(28·8 to 44·4)	(-35·6 to -13·
Exposure to mechanical forces	154·8 (124·0 to 165·1)	-7·9 (-13·8 to -4·5)*	2·1 (1·7 to 2·3)	-19·7 (-24·9 to -16·9)*	7509·6 (6132·2 to 8051·9)	-14·8 (-19·9 to -11·1)*	101·8 (83·0 to 109·2)	-22·6 (-27·1 to -19·
Unintentional firearm injuries	23·0	-4·9	0·3	-17·5	1123·7	-8·7	15·0	-17·3
	(18·2 to 24·8)	(-11·4 to 0·3)	(0·3 to 0·3)	(-22·8 to -13·2)*	(881·7 to 1233·1)	(-16·2 to -3·2)*	(11·8 to 16·5)	(-24·0 to -12·
Unintentional suffocation	22·6 (17·4 to 26·0)	-11·9 (-22·2 to -3·2)*	0·3 (0·2 to 0·4)	-18·1 (-27·6 to -10·4)*	1474·7 (1151·6 to 1717·1)	-20·2 (-28·0 to -12·0)*	20·8 (16·2 to 24·3)	-23·4 (-30·9 to -15·
Other exposure to mechanical forces	109·3	-7·6	1·5	-20·5	4911·2	-14·4	65·9	-23·5
	(84·2 to 115·9)	(-13·1 to -4·3)*	(1·2 to 1·6)	(-25·2 to -17·7)*	(3856·7 to 5218·2)	(-19·0 to -10·7)*	(51·8 to 70·1)	(-27·5 to -20·
Adverse effects of	126·7	9·1	1·9	-10·8	4602·0	-2·7	64·1	-13·9
medical treatment	(109·3 to 140·5)	(5·0 to 14·3)*	(1·6 to 2·1)	(-14·2 to -7·5)*	(3861·1 to 5157·1)	(-9·2 to 7·1)	(53·8 to 71·9)	(-19·1 to -6·5
Animal contact	91.6	-3·3	1·3	-16·9	4268-9	-9.9	58·1	-18·8
	(68.8 to 102.2)	(-9·8 to 6·9)	(1·0 to 1·4)	(-22·3 to -8·3)*	(3176-5 to 4791-5)	(-16.6 to 0.5)	(43·2 to 65·2)	(-24·7 to -9·2
Venomous animal contact	78·8	–3·6	1·1	-17·0	3662·0	-10·5	49·8	-19·3
	(56·8 to 89·4)	(–10·7 to 7·0)	(0·8 to 1·2)	(-23·0 to -8·0)*	(2606·9 to 4190·1)	(-17·4 to 0·1)	(35·4 to 57·0)	(-25·5 to -9·7
Non-venomous animal contact	12·8	-1·5	0·2	-15·8	606·9	-6·2	8·3	-15·3 (-23·9
	(10·3 to 17·4)	(-9·5 to 8·0)	(0·1 to 0·2)	(-22·3 to -8·4)*	(479·7 to 841·7)	(-15·6 to 5·1)	(6·6 to 11·6)	-5·2)*
Foreign body	106·3	6·7	1·6	-10·2	4703·0	-3·0	66.0	-11·3
	(92·5 to 114·9)	(-0·7 to 17·0)	(1·4 to 1·7)	(-15·4 to -2·0)*	(4114·4 to 5317·9)	(-12·8 to 9·3)	(57.6 to 74.8)	(-19·6 to -0·7
Pulmonary aspiration and foreign body in airway	95·9 (82·5 to 104·5)	7·5 (-0·2 to 18·8)	1·4 (1·2 to 1·5)	-9·8 (-15·2 to -0·9)*	4203·2 (3638·9 to 4809·7)	-2·5 (-12·7 to 11·3)	59·2 (51·0 to 67·7)	-10·8 (-19·5 to 1·1)
Foreign body in other body part	10·3	-0·3	0·1	-13·7	499·8	-7·7	6.8	-15·9
	(7·9 to 12·0)	(-7·8 to 8·8)	(0·1 to 0·2)	(-19·5 to -7·1)*	(373·0 to 586·3)	(-16·3 to 1·5)	(5.1 to 8.0)	(-23·3 to -8·1
							(Table 2 conti	nues on next pa

	All age deaths (th	nousands)	Age-standardi (per 100 000)	sed death rate	All age YLLs (thousand	s)	Age-standardised (per 100 000)	YLL rate
	2016	Percent change 2006–16	2016	Percent change 2006–16	2016	Percent change 2006–16	2016	Percent change 2006–16
Continued from previous pag	je)							
Environmental heat and cold exposure	55·6 (36·4 to 71·5)	-12·4 (-24·4 to -2·6)*	0·8 (0·5 to 1·0)	-28·3 (-38·3 to -20·7)*	1921·0 (1216·2 to 2408·6)	-19·8 (-31·0 to -10·0)*	26·3 (16·6 to 32·7)	-31·1 (-41·3 to -22·8
Other unintentional injuries	98·3 (84·2 to 102·8)	-12·3 (-16·2 to -8·6)*	1·3 (1·1 to 1·4)	-23·1 (-26·5 to -20·0)*	4772·4 (4186·1 to 5000·1)	-17·5 (-21·1 to -13·8)*	63·4 (55·6 to 66·5)	-25·6 (-28·8 to -22·4
Self-harm and interpersonal violence	1207·9 (1108·8 to 1291·0)	-2·7 (-6·7 to 2·3)	16·3 (15·0 to 17·5)	-16·5 (-20·0 to -12·3)*	54833·9 (50105·6 to 58459·5)	-5·6 (-9·4 to -0·7)*	724·5 (662·3 to 771·8)	-16·1 (-19·5 to -11·8)*
Self-harm	817·1 (762·0 to 883·7)	-3·0 (-7·4 to 2·3)	11·2 (10·4 to 12·1)	-18·0 (-21·6 to -13·6)*	34 621·4 (32 412·0 to 37 408·6)	-6·5 (-10·7 to -1·1)*	458·4 (428·7 to 495·4)	-17·8 (-21·4 to -13·0
Self-harm by firearm	67·5 (55·4 to 84·1)	4·3 (-2·5 to 14·1)	0·9 (0·8 to 1·1)	-11·6 (-17·0 to -3·9)*	2840·1 (2373·7 to 3578·9)	-0·8 (-7·6 to 9·7)	37·6 (31·4 to 47·4)	-12·6 (-18·4 to -3·9)
Self-harm by other specified means	749·6 (700·9 to 812·6)	-3.6 (-8.2 to 2.0)	10·2 (9·6 to 11·1)	-18·5 (-22·2 to -13·9)*	31781·4 (29699·5 to 34445·4)	-7·0 (-11·2 to -1·4)*	420·8 (393·4 to 455·5)	-18·2 (-21·9 to -13·4
Interpersonal violence	390·8 (320·8 to 453·7)	-1·9 (-6·9 to 4·8)	5·2 (4·3 to 6·0)	-13·3 (-17·8 to -7·3)*	20 212·5 (16 632·1 to 23 093·9)	-3·9 (-9·0 to 2·5)	266·1 (219·0 to 304·0)	-13·0 (-17·5 to -7·3)
Physical violence by firearm	161·0 (107·2 to 182·5)	5·7 (1·1 to 10·6)*	2·1 (1·4 to 2·4)	-5·3 (-9·5 to -0·8)*	8615·9 (5744·5 to 9727·9)	3·9 (-0·8 to 9·0)	112·9 (75·2 to 127·4)	-5·2 (-9·7 to -0·5)*
Physical violence by sharp object	97·4 (78·1 to 128·5)	-9·4 (-15·9 to 1·4)	1·3 (1·0 to 1·7)	-20·4 (-26·1 to -10·6)*	4876·5 (3900·9 to 6470·2)	-11·6 (-17·9 to -1·1)*	63·9 (51·1 to 84·7)	-20·5 (-26·3 to -11·1
Physical violence by other means	132·4 (111·3 to 168·4)	-4·4 (-13·5 to 6·7)	1·8 (1·5 to 2·3)	-16·3 (-24·3 to -6·4)*	6720·1 (5734·0 to 8489·4)	-7·1 (-16·3 to 3·2)	89·3 (76·2 to 112·5)	-16·2 (-24·5 to -6·9)
Forces of nature, conflict and terrorism, and executions and police conflict	161·9 (112·6 to 215·1)	99·8 (26·8 to 228·2)*	2·2 (1·5 to 2·9)	80·6 (15·3 to 193·7)*	9808·4 (6797·5 to 13 037·7)	101·8 (27·5 to 238·4)*	131·2 (90·9 to 174·4)	87·4 (18·6 to 213·8
Exposure to forces of nature	7·1 (4·2 to 10·1)	-49·2 (-63·0 to -35·2)*	0·1 (0·1 to 0·1)	-55·2 (-67·3 to -43·1)*	357·6 (217·9 to 507·7)	-52·4 (-64·8 to -39·4)*	4·8 (2·9 to 6·8)	-56·4 (-67·7 to -44·7
Conflict and terrorism	150·5 (101·5 to 202·7)	143·3 (42·6 to 370·6)*	2·0 (1·4 to 2·7)	122·4 (30·5 to 328·2)*	9226·0 (6241·2 to 12 407·4)	140·8 (41·9 to 372·1)*	123·4 (83·5 to 166·0)	124·7 (32·4 to 339·7
Executions and police conflict	4·4 (2·3 to 5·0)	-17·0 (-25·7 to -6·6)*	0·1 (0·0 to 0·1)	-26·5 (-33·9 to -17·6)*	224·8 (119·7 to 261·6)	-19·2 (-27·7 to -8·2)*	3·0 (1·6 to 3·4)	-26·5 (-34·1 to -16·7

 $95\% \ Uls \ are in parentheses. \ Asterisks \ denote statistically significant increases or decreases (p<0.05). \ YLL=years of life lost. \ GBD=Global \ Burden \ of Disease. \ Ul=uncertainty interval. \ GBD=Global \ Burden \ of Disease. \ Ul=uncertainty interval. \ GBD=Global \ Burden \ of Disease. \ Ul=uncertainty interval. \ GBD=Global \ Burden \ of Disease. \ Ul=uncertainty interval. \ GBD=Global \ Burden \ of Disease. \ Ul=uncertainty interval. \ GBD=Global \ Burden \ of Disease. \ Ul=uncertainty interval. \ GBD=Global \ Burden \ of Disease. \ Ul=uncertainty interval. \ GBD=Global \ Burden \ of Disease. \ Ul=uncertainty interval. \ GBD=Global \ Burden \ of Disease. \ Ul=uncertainty interval. \ GBD=Global \ Burden \ of Disease. \ Ul=uncertainty interval. \ GBD=Global \ Burden \ of Disease. \ Ul=uncertainty interval. \ GBD=Global \ Burden \ of Disease. \ Ul=uncertainty interval. \ GBD=Global \ Burden \ of Disease. \ Ul=uncertainty interval. \ GBD=Global \ Burden \ of Disease. \ Ul=uncertainty interval. \ GBD=Global \ Burden \ of Disease. \ Ul=uncertainty interval. \ GBD=Global \ Burden \ of Disease. \ Ul=uncertainty interval. \ GBD=Global \$ 

Table 2: Global deaths, age-standardised death rates per 100 000, YLL numbers, and age-standardised YLL rates per 100 000, and percent change between 2006 and 2016 for both sexes combined for all GBD causes and levels 1 through 4 of the cause hierarchy

globally, with declining death rates probably reflecting the successful expansion of ART programmes and programmes focused on the prevention of mother-to-child transmission (PMTCT). An estimated 1·21 million deaths (95% UI 1·16 million to 1·27 million) were caused by tuberculosis in 2016, a decrease of 20·9% (17·9–24·5) since 2006. Among subcauses of tuberculosis, drugsusceptible tuberculosis deaths composed the largest portion (91·2% [95% UI 90·9–91·6]) of overall tuberculosis deaths; the fastest decrease from 2006 to 2016 occurred for deaths from multidrug-resistant tuberculosis (28·9% [21·5–35·6]). Both total deaths and age-standardised death rates from diarrhoeal diseases fell between 2006 and 2016; total deaths decreased by 24·2% (95% UI 14·2–32·2) from

 $2\cdot 18$  million deaths (1·72 million to  $3\cdot 01$  million) in 2006 to 1·66 million deaths (1·24 million to 2·37 million) in 2016, while age-standardised rates dropped by  $35\cdot 9\%$  (27·2–42·4) from  $39\cdot 2$  deaths per 100 000 (30·1 to 55·0) in 2006 to  $25\cdot 1$  deaths (18·8–36·0) per 100 000 in 2016. Other communicable diseases that decreased in terms of total deaths included malaria, measles, leishmaniasis, and intestinal infectious diseases, which decreased by  $25\cdot 9\%$  (95% UI 6·13–41·4),  $72\cdot 5\%$  (67·8–77·0),  $54\cdot 1\%$  (49·8–57·9), and  $14\cdot 7\%$  (8·87–22·0), respectively, from 2006 to 2016.

Progress in lowering mortality levels and rates was notably slower from 2006 to 2016 for some communicable diseases. For several causes, changes from 2006 to 2016

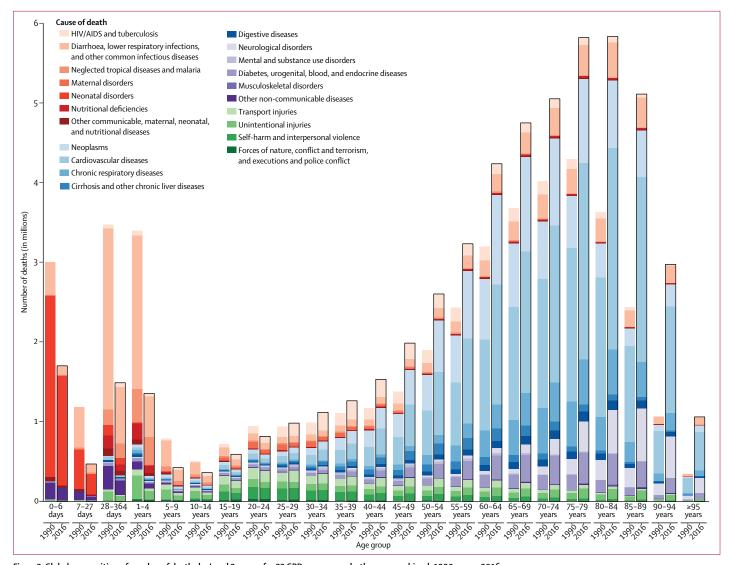


Figure 3: Global composition of number of deaths by Level 2 causes for 23 GBD age groups, both sexes combined, 1990 versus 2016

Composition of Level 2 causes of death globally for males and females combined, by age group, showing difference in composition between 1990 and 2016. Number of total deaths due to Level 2 causes is indicated by height of bar; causes are colour-coded to highlight the relative number of total deaths due to a specific cause. GBD=Global Burden of Disease.

in global numbers of deaths were not significant: Chagas disease (increase of 1.42% [95% UI -4.88 to 9.49), yellow fever (decrease of 11.8% [-25.9 to 6.44]), and other neglected tropical diseases (NTD; an increase of 3.06% [-23.2 to 34.3]). Dengue was the only NTD with a significant increase in cause-specific mortality, with an 81.8% (95% UI 42.3-132.6) increase in total deaths, from 20800 deaths (6000-26500) in 2006 to 37800 (10900-52700) deaths in 2016, while age-standardised rates increased from 0.3 deaths per  $100\,000$  (0.01-0.4) in 2006 to 0.5 (0.2-0.7) deaths per  $100\,000$  in 2016. The global number of deaths from Zika virus disease—newly estimated for GBD 2016— was two deaths (95% UI 1–5) in 2015 and 19 deaths (4–57) in 2016.

All maternal and neonatal causes of death decreased globally in terms of both total deaths and age-standardised death rates between 2006 and 2016. The largest decrease in deaths from maternal disorders were for other maternal disorders (35 300 deaths [95% UI 26 800-45 200] in 2016), maternal sepsis and other maternal infections (19500 deaths [14300-26200] in 2016), and maternal haemorrhage (72400 deaths [58500-89100] in 2016), which represented decreases of 27.4% (19.2-34.8), 26.7% (17.5-35.6), and 23.8% (15.2-31.6), respectively, from 2006. Total deaths from maternal disorders decreased by 23.6% (95% UI 16.7-29.3), while age-standardised death rates across maternal disorders decreased by 30.5% (24·2-35·7) to 3·0 (2·8-3·3) per 100 000 in 2016. Neonatal disorders decreased by 25.3% (95% UI 21.3-29.3) for total deaths, declining from 2.32 million deaths (2.24 million to 2.42 million) in 2006 to 1.73 million deaths (1.64 million to 1.82 million) in 2016, and by 25.0%

(21.0-29.0) for age-standardised death rates (33.6 deaths [32.4-35.1] per 100000 in 2006 to 25.2 deaths [23.9-26.5] per 100000 in 2016). The largest decrease for neonatal disorders was for haemolytic disease and other neonatal jaundice, which caused 36 900 fewer deaths in 2016 than in 2006 (a reduction of 42.8% [95% UI 34.4-50.7]).

Deaths from nutritional deficiencies constituted 3·49% (95% UI 3·31–3·79) of total deaths due to CMNN causes, resulting in 368100 (334000–422700) in 2016. Proteinenergy malnutrition caused the largest number of deaths for nutritional deficiencies with 308000 deaths (95% UI 277000–356000) in 2016, followed by other nutritional deficiencies, which caused 54500 deaths (46000–65000). Progress toward reducing mortality rates associated with nutritional deficiencies was similar to maternal and neonatal disorders: age-standardised mortality rates for all nutritional deficiencies decreased by 23·7% (95% UI 15·4–30·8) from 7·26 deaths (6·75–7·86) per 100000 in 2006 to 5·54 deaths (5·04–6·34) per 100000 in 2016.

#### Non-communicable diseases

For NCDs in 2016, the largest number of deaths at Level 2 were caused by cardiovascular diseases (17·6 million deaths [95% UI 17·3 million to 18·1 million]) followed by neoplasms (8·93 million deaths [8·75 million to 9·09 million]), and chronic respiratory diseases (3·54 million deaths [3·40 million to  $3\cdot74$  million]; table 2).

Globally, deaths from cardiovascular disease increased by 14.5% (95% UI 12.1–17.1) between 2006 and 2016, though age-standardised death rates from cardiovascular disease decreased by 14.5% (12.5-16.2) over this same time period. Ischaemic heart disease and cerebrovascular disease (stroke) combined accounted for more than 85.1% of all cardiovascular disease deaths in 2016. Total deaths from ischaemic heart disease rose by 19.0% (16.2-22.1), increasing from 7.96 million deaths (7.81 million to 8.12 million) in 2006 to 9.48 million deaths (9.23 million to 9.76 million) in 2016, which largely accounts for the overall increase in total deaths from cardiovascular diseases. Declines in age-standardised cardiovascular disease mortality rates were primarily driven by declines in cerebrovascular disease death rates, which decreased 21.0% (95% UI 19.0-22.9) between 2006 and 2016, from an age-standardised death rate of 110 deaths per 100000 (106-113) in 2006 to 86.5 deaths (83.3-89.9) per 100000 in 2016. The absolute number of deaths and the total YLLs from diabetes both increased between 2006 and 2016 by 31.1% (95% UI 28.9–33.4) and 25.3% (23.2–27.7), respectively, while age-standardised YLL rates decreased 2.12% (0.29–3.81) over the same time period.

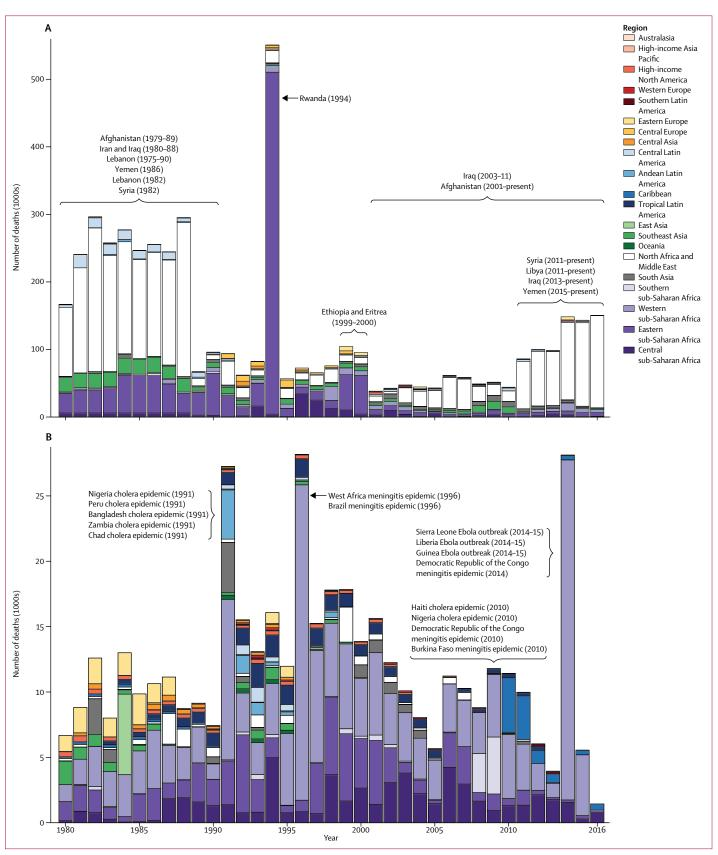
Deaths from neoplasms increased globally by 17.8% (95% UI 15.8-19.9), rising from 7.58 million deaths (7.46 million to 7.67 million) in 2006 to 8.93 million deaths (8.75 million to 9.09 million) in 2016. Over the same time period, the overall age-standardised neoplasm death rate fell by 9.38% (7.78-10.8) from 147.7 deaths per 100.000 (145.4 to 149.5) in 2006 to 133.9 deaths (131.3-136.3) per

100 000 in 2016. From 2006 to 2016, increases of greater than 30% occurred for several neoplasms that were large causes of deaths (greater than 200000 in 2016): prostate cancer (30.8% [95% UI 24.5-36.6], to 381000 deaths [321000–413000]); pancreatic cancer (30.2% [26.2-33.7],to 405000 deaths [394000-416000]); and other neoplasms (30.0% [24.5-33.0], to 431000 deaths [393000-444000]). Total global deaths decreased significantly for only one type of neoplasm from 2006 to 2016: Hodgkin's lymphoma (decreased 6.24% [95% UI 3.07-9.75]). Age-standardised death rates fell across most neoplasms, most notably for stomach cancer (decrease of 22.5% [95% UI 20.7-24.5]. to 12.6 deaths [12.3-12.9] per 100000 in 2016) and Hodgkin's lymphoma (decrease of 22.4% [19.9-25.3], to  $0.4 \text{ deaths } [0.4-0.5] \text{ per } 100\,000 \text{ in } 2016)$ . Both lung cancer and breast cancer deaths increased from 2006 to 2016, from 1.44 million deaths (95% UI 1.42 million to 1.47 million) to 1.71 million deaths (1.66 million to 1.75 million) for lung cancer and from 466 000 deaths (451000-486000) to 546000 deaths (517000-582000) for breast cancer, but age-standardised mortality rates for these causes decreased by 9.31% (6.9-11.8) and 9.92% $(4 \cdot 87 - 15 \cdot 4)$ , respectively, over the same time period.

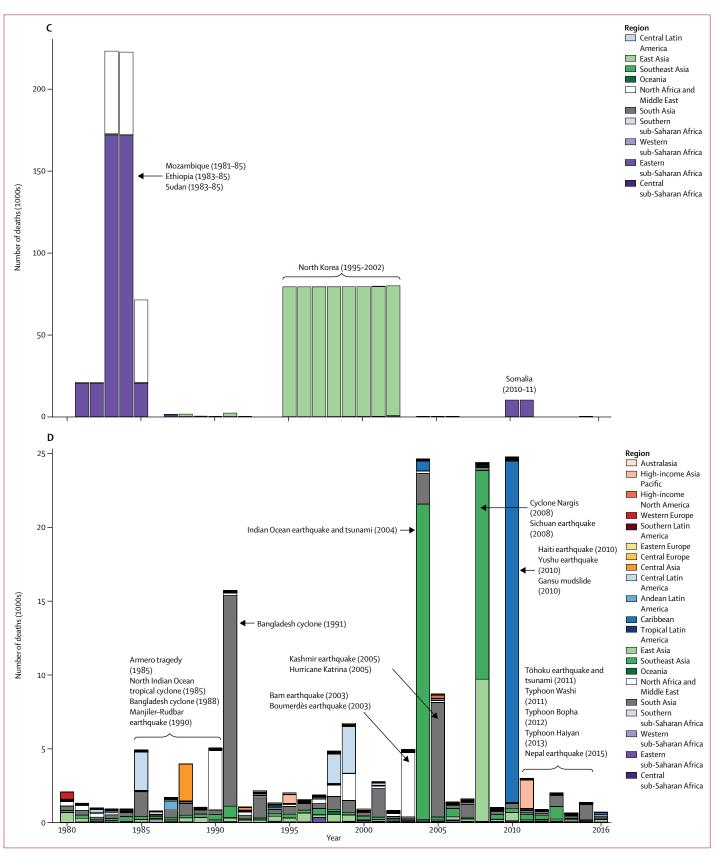
Chronic respiratory diseases contributed 8.96% of NCD deaths in 2016, with chronic obstructive pulmonary disease (COPD) leading to the most deaths from these conditions (2.93 million deaths [95% UI 2.82 million to 3.12 million)). Since 2006, age-standardised death rates from COPD significantly decreased (21.1% [18.2-23.3]), to 46.8 deaths (45.0-49.8) per 100000. Age standardised rates for asthma also decreased ( $24 \cdot 3\%$  [ $19 \cdot 1 - 30 \cdot 3$ ] to 6.29 deaths [5.08-7.77] per 100 000), but increased, although not significantly, for interstitial lung disease and pulmonary sarcoidosis (5.85% [-4.31 to 13.9], to 2.0deaths [1.42-2.31] per 100000). Among NCD causes included in the expansion of the GBD cause hierarchy for GBD 2016, age-standardised death rates fell globally between 2006 and 2016 for alcoholic cardiomyopathy, digestive congenital anomalies, and congenital musculoskeletal and limb anomalies, by 24.0% (95% UI 7.52-36.8), 19.0% (3.73-31.3), and 18.2% (1.11-31.4), respectively, while rates did not change significantly on a global scale for amphetamine use disorders, opioid use disorders, or other drug use disorders over that time period.

#### Injuries

Although global age-standardised death rates fell across all injuries by  $14\cdot4\%$  (95% UI  $12\cdot0-16\cdot5$ ) from  $75\cdot3$  deaths ( $71\cdot0-77\cdot3$ ) per 100000 in 2006 to  $64\cdot4$  deaths ( $60\cdot7-66\cdot6$ ) per 100000 in 2016, total injury deaths were largely unchanged from levels in 2006 (table 2). Unintentional injuries accounted for the most injury deaths in 2016, with  $1\cdot80$  million deaths (95% UI  $1\cdot59$  million to  $1\cdot89$  million) composed mainly of deaths from falls ( $678\cdot000$  deaths [ $559\cdot000-719\cdot000$ ]), drowning ( $302\cdot000$  deaths [ $273\cdot000-322\cdot000$ ]), and exposure to mechanical forces



(Figure 4 continues on next page)



(Figure 4 continues on next page)

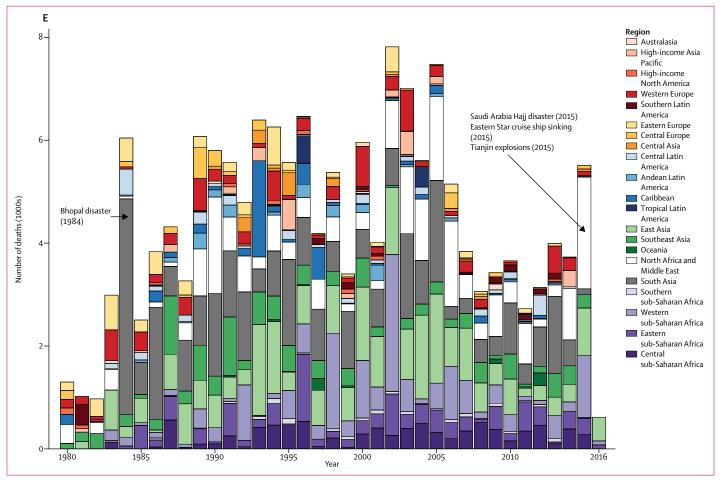


Figure 4: Deaths due to fatal discontinuities by category (A, conflict and terrorism; B, epidemics; C, famine; D, natural disasters; E, other injuries) and region from 1980 to 2016, both sexes combined Number of deaths due to fatal discontinuities are presented by region for each of the shock cause groups. Results are shown every year from 1980 to 2016; regions are colour-coded by super-region. Regions for which data were unavailable for specific causes are not presented. Specific events that cause a disproportionate number of deaths are identified. Conflict and terrorism includes military operations, civil conflicts, and terrorist attacks. Epidemics include outbreaks of cholera, meningococcal meningitis, and Ebola virus disease. Famine includes deaths due to protein-energy malnutrition. Natural disasters include exposure to forces of nature. Other injuries includes other transport injuries, fire, heat, and hot substances, poisonings, and other exposure to mechanical forces.

(155000 deaths [124000–165000]). Age-standardised rates for unintentional injuries overall decreased 16.1% (13.6-18.6) from 2006 to 2016 from 31.4 deaths (27.6-32.7)per 100000 to 26.3 deaths (23.1-27.6) per 100000. In terms of number of deaths in 2016, unintentional injuries were followed by transport injuries (1.44 million deaths [95% UI 1.40 million to 1.49 million]), and self-harm and interpersonal violence (1.21 million deaths [1.11 million to 1.29 million]). Deaths from physical violence by firearm were the largest portion (41.2%) of overall interpersonal violence in 2016; globally, age-standardised rates for deaths and for YLLs of physical violence by firearm decreased from 2006 to 2016 by 5.34% (95% UI 0.80-9.52) and 5.19% (0.51–9.71), respectively. Self-harm by firearm constituted 8.26% of global deaths from self-harm; agestandardised rates of both deaths and YLLs from self-harm by firearm decreased from 2006 to 2016 by 11.6% (95% UI 3.96-17.0) and 12.6% (3.87-18.4), respectively. The largest decreases in injury deaths from 2006 to 2016 occurred for exposure to forces of nature  $(49 \cdot 2\% [95\% \text{ UI } 35 \cdot 2 - 63 \cdot 2]$ , to 7060 deaths [4220–10100]) and drowning  $(19 \cdot 0\% [13 \cdot 3 - 22 \cdot 2]$ , to 303 000 deaths [273 000–322 000]), while the largest increase was for conflict and terrorism at  $143 \cdot 3\% (42 \cdot 6 - 370 \cdot 6)$ , from 61900 deaths (33 100 to 91 000) deaths to 150 000 deaths [101 400–202 700]).

Large, abrupt changes in mortality levels can result from a number of causes and these stochastic events are separately modelled as fatal discontinuities in the GBD study due to their departure from typically observed demographic or epidemiological trends (figure 4). From 1980 to 1988, conflict and terrorism resulted in 2·28 million deaths (95% UI 1·55 million to 3·11 million) worldwide (figure 4A). In 1994, deaths in Rwanda (504000 deaths [95% UI 180000– 826000]) dominated the highest single-year death toll from conflict and terrorism worldwide. The recent increase in global deaths from conflict and terrorism (2011–16) was dominated by mortality in North Africa and the

To download the data in this table, please visit the **Global Health Data Exchange (GHDx)** at: http://ghdx.healthdata.org/ node/311076 Middle East which ranged from a low of 77·2% (95% UI 63·0–83·9) in 2014 to a high of 90·9% (85·8–94·3) in 2016 of global conflict and terrorism deaths during this time period. Epidemic-prone infectious diseases also resulted in fatal discontinuities from 1980 to 2016 (figure 4B) with peak years in 1991, 1996, and 2014 dominated by mortality from infectious disease outbreaks in western sub-Saharan Africa. Protein-energy malnutrition resulted in 1·22 million (95% UI 670 000 to 1·81 million) deaths globally from 1980 to 2016

(figure 4C), a total that is largely composed of mortality in eastern sub-Saharan Africa and North Africa and the Middle East during the 1980s, and in countries in ast Asia from 1995 through 2002.

Natural disasters—categorised as exposure to forces of nature—were large contributors to fatal discontinuities between 1980 and 2016 (figure 4D). Generally reflecting single large events within regions, high mortality levels from exposure to forces of nature were estimated for the years 1991 (143 000 [95% UI

	Neonates aged 0-27	days	Post-neonates aged 2	28-364 days	Children aged 1-4 y	ears	Under-5 totals		
	2016 (thousands)	Percent change 2006-16	2016 (thousands)	Percent change 2006–16	2016 (thousands)	Percent change 2006–16	2016 (thousands)	Percent change 2006–16	
All causes	2163·4 (2064·2 to 2265·4)	-28·9 (-32·1 to -25·5)*	1485·2 (1420·1 to 1550·8)	-34·5 (-37·4 to -31·3)*	1350·6 (1280·0 to 1428·9)	-37·2 (-40·5 to -33·3)*	4999·3 (4775·5 to 5234·7)	-33·0 (-36·2 to -29·7)*	
Communicable, maternal, neonatal, and nutritional disorders	1929·9 (1838·0 to 2027·2)	-29·8 (-32·9 to -26·3)*	1163·2 (1103·1 to 1225·2)	-37·9 (-40·9 to -34·6)*	1036.9 (970.7 to 1111.8)	-40·3 (-44·0 to -35·9)*	4130·1 (3921·6 to 4343·0)	-35·0 (-38·2 to -31·5)*	
HIV/AIDS and tuberculosis			54·6 (49·8 to 60·2)	-55·3 (-59·1 to -50·6)*	33·1 (29·8 to 37·0)	-60·2 (-64·3 to -54·5)*	87·7 (80·3 to 96·4)	-57·2 (-60· to -52·8)*	
HIV/AIDS			43·2 (39·2 to 48·0)	-58·6 (-62·4 to -53·9)*	18⋅5 (16⋅8 to 20⋅4)	-67·1 (-69·8 to -63·9)*	61·7 (56·0 to 68·0)	-61·6 (-64· to -57·6)*	
Diarrhoea, lower respiratory infections, and other common infectious diseases	227·0 (201·7 to 248·6)	-48·3 (-52·3 to -43·9)*	709·1 (657·6 to 763·9)	-42·2 (-46·4 to -37·7)*	510·3 (456·8 to 569·6)	-46·4 (-52·2 to -39·3)*	1446·5 (1339·9 to 1564·0)	-44·7 (-49·1 to -39·9)*	
Diarrhoeal diseases			1·1 (0·3 to 3·4)	-34·4 (-86·5 to 235·6)	22·6 (11·0 to 41·2)	–20·8 (–34·5 to –6·0)*	23·7 (11·8 to 42·2)	-21·6 (-38·1 to -5·1)*	
Intestinal infectious diseases	154·2 (132·9 to 171·9)	-44·5 (-49·6 to -38·9)*	337·7 (306·4 to 377·3)	-40·4 (-45·5 to -34·5)*	160·7 (137·5 to 186·9)	-44·8 (-53·1 to -35·9)*	652-6 (586-5 to 720-6)	-42·5 (-47·5 to -37·1)*	
Lower respiratory infections	19·1 (14·4 to 26·6)	-22⋅3 (-35⋅4 to -3⋅7)*	70·8 (55·0 to 104·5)	-15·9 (-32·3 to 13·5)	56·4 (42·3 to 88·6)	-24·7 (-43·4 to 10·6)	146·3 (114·6 to 216·4)	-20·3 (-35·4 to 8·3)	
Meningitis			34·3 (18·2 to 59·6)	-35·5 (-63·5 to 19·7)	33⋅6 (18⋅0 to 57⋅6)	-36·4 (-64·0 to 20·1)	68-0 (36-3 to 117-3)	-35·9 (-63· to 18·0)	
Whooping cough	15.0 (8.3 to 20.4)	-67·6 (-75·3 to -57·9)*	2·5 (1·4 to 3·9)	-65·5 (-77·7 to -47·2)*	1·3 (0·6 to 2·3)	-61·4 (-75·6 to -39·5)*	18·8 (10·6 to 24·9)	-67·0 (-73· to -57·9)*	
Tetanus			17·7 (6·5 to 39·3)	-72·0 (-76·5 to -66·6)*	41·3 (15·7 to 87·3)	-72·0 (-76·9 to -66·7)*	59·0 (22·1 to 126·0)	-72·0 (-76· to -66·9)*	
Measles	17·2 (12·4 to 23·4)	-40·1 (-59·1 to -12·4)*	178·1 (134·5 to 228·3)	-26·3 (-47·2 to 2·0)	355·0 (284·5 to 4 31·9)	-29·7 (-46·2 to -8·2)*	550·2 (433·1 to 679·9)	-29·0 (-46· to -5·4)*	
Neglected tropical diseases and malaria	15·4 (10·7 to 21·4)	-42·5 (-62·4 to -13·5)*	167-3 (123-2 to 217-4)	-27·4 (-49·1 to 2·8)	334·3 (261·4 to 410·3)	-30·0 (-47·6 to -6·8)*	516·9 (398·2 to 647·9)	-29·7 (-48 to -4·6)*	
Malaria	1639·1 (1556·1 to 1726·2)	-25·9 (-29·7 to -22·0)*	82·2 (70·4 to 93·1)	-15·0 (-30·4 to -0·2)*	9·7 (7·7 to 11·4)	-8·0 (-31·8 to 11·2)	1731-0 (1644-1 to 1822-9)	-25·3 (-29· to -21·3)*	
Neonatal disorders	590·6 (541·3 to 643·4)	-27·9 (-33·7 to -22·1)*	27·4 (22·0 to 32·0)	-19·3 (-37·8 to -1·8)*	2·4 (1·7 to 3·0)	-8·8 (-40·0 to 18·3)	620·4 (568·7 to 674·7)	-27·5 (-33· to -21·5)*	
Neonatal preterm birth complications	504·2 (449·2 to 552·2)	-23·5 (-30·7 to -15·7)*	16·5 (12·3 to 20·5)	-15·0 (-32·7 to 6·8)	4·1 (3·2 to 4·9)	-7·9 (-28·4 to 11·3)	524·9 (466·7 to 576·2)	-23·1 (-30· to -15·6)*	
Neonatal encephalopathy due to birth asphyxia and trauma	224·9 (190·1 to 298·3)	-12·5 (-22·6 to 0·7)	17·2 (12·9 to 21·8)	-1·3 (-24·8 to 23·2)	0.9 (0.5 to 1.3)	11·0 (-29·8 to 71·6)	243·0 (205·0 to 317·7)	-11·8 (-21· to 1·5)	
							(Table 3 continue	es on next pag	

	Neonates aged 0-27	days	Post-neonates aged 2	28-364 days	Children aged 1–4 y	ears	Under-5 totals	
	2016 (thousands)	Percent change 2006–16	2016 (thousands)	Percent change 2006–16	2016 (thousands)	Percent change 2006–16	2016 (thousands)	Percent change 2006–16
(Continued from previou	us page)							
Neonatal sepsis and other neonatal infections	45·8 (39·7 to 53·5)	-43·1 (-50·8 to -34·8)*	3·3 (2·4 to 4·4)	–39·6 (–55·9 to –17·6)*	0·2 (0·1 to 0·2)	-39·5 (-57·4 to -14·1)*	49·2 (42·6 to 57·0)	-42·8 (-50·7 to -34·4)*
Haemolytic disease and other neonatal jaundice	273.6 (246.8 to 301.2)	-30·7 (-37·4 to -22·4)*	17·8 (14·4 to 20·9)	-12·9 (-32·9 to 7·0)	2·1 (1·8 to 2·5)	-9·9 (-36·4 to 13·9)	293.6 (265.6 to 322.8)	-29·7 (-36·6 to -21·3)*
Other neonatal disorders	273·6 (246·8 to 301·2)	-30·7 (-37·4 to -22·4)	17·8 (14·4 to 20·9)	-12·9 (-32·9 to 7·0)	2·1 (1·8 to 2·5)	-9.9 (-36.4 to 13.9)	293·6 (265·6 to 322·8)	-29·7 (-36·6 to -21·3)
Nutritional deficiencies			80·6 (69·6 to 95·5)	-26·5 (-37·1 to -11·3)*	91·8 (74·9 to 114·0)	-31·0 (-46·2 to -10·7)*	172·5 (147·7 to 204·5)	-29·0 (-41·2 to -13·3)*
Other communicable maternal neonatal and nutritional diseases	46·6 (29·0 to 69·3)	-31·7 (-40·6 to -20·6)*	58·6 (38·8 to 82·8)	-21·7 (-34·3 to -4·0)*	37·0 (26·2 to 50·5)	-29·8 (-42·3 to -11·9)*	142·2 (95·4 to 201·8)	-27·3 (-36·7 to -15·8)*
Sexually transmitted diseases excluding HIV	38-4 (21-6 to 60-5)	-33·9 (-42·8 to -22·9)*	39-5 (22-2 to 6 2-2)	-21·2 (-32·2 to -7·8)*	21·7 (11·9 to 34·0)	-24·7 (-37·6 to -9·8)*	99·6 (56·4 to 156·5)	-27·3 (-36·9 to -15·5)*
Syphilis	38·4 (21·6 to 60·5)	-33·9 (-42·8 to -22·9)*	39·5 (22·2 to 62·2)	-21·2 (-32·2 to -7·8)*	21·7 (11·9 to 34·0)	-24·7 (-37·6 to -9·8)*	99·6 (56·4 to 156·5)	-27·3 (-36·9 to -15·5)*
Non-communicable diseases	216·8 (191·7 to 239·3)	-20·6 (-28·2 to -10·7)*	249·0 (224·6 to 273·8)	-18·5 (-25·3 to -11·0)*	153·9 (131·5 to 175·4)	-21·2 (-29·5 to -12·2)*	619·6 (555·4 to 680·8)	-19·9 (-26·7 to -12·9)*
Other non- communicable diseases	202·8 (178·5 to 224·6)	-20·3 (-28·1 to -9·7)*	187·9 (163·9 to 211·7)	-17·1 (-24·9 to -8·3)*	60·9 (45·2 to 75·3)	-17·0 (-28·7 to -4·3)*	451·6 (393·6 to 505·7)	-18·6 (-26·1 to -9·8)*
Congenital birth defects	200·0 (175·9 to 221·9)	-20·2 (-28·2 to -9·6)*	156·8 (135·4 to 178·3)	-18·0 (-26·8 to -7·3)*	58·4 (42·9 to 72·5)	-17·9 (-29·8 to -5·0)*	415·2 (360·0 to 465·5)	-19·0 (-27·0 to -9·5)*
Sudden infant death syndrome	2·8 (2·2 to 3·3)	-25·0 (-40·2 to -12·1)*	26·3 (21·2 to 31·7)	-16·5 (-32·8 to 1·1)			29·1 (23·4 to 34·9)	-17·4 (-33·2 to -1·1)*
Injuries	16·8 (14·4 to 18·3)	-25·3 (-32·0 to -17·1)*	73·0 (64·9 to 80·3)	-19·9 (-26·9 to -12·1)*	159·8 (145·8 to 175·3)	-27·4 (-34·7 to -17·6)*	249·6 (227·3 to 270·5)	-25·2 (-32·0 to -17·2)*
Transport injuries	2·2 (1·9 to 2·7)	-37·8 (-48·2 to -23·5)*	9-7 (8-6 to 11-3)	-26·4 (-36·3 to -12·8)*	32·7 (28·9 to 36·8)	–27·2 (–36·4 to –16·3)*	44·6 (40·3 to 50·0)	-27·6 (-36·0 to -18·0)*
Road injuries	1·9 (1·7 to 2·4)	-37·5 (-47·9 to -23·7)*	8-9 (7-9 to 10-3)	-26·5 (-36·5 to -13·4)*	30·9 (27·3 to 34·9)	-27·2 (-35·9 to -16·5)*	41·7 (37·4 to 46·7)	-27·6 (-35·8 to -18·0)*
Unintentional injuries	11-4 (9-3 to 12-6)	-28·5 (-35·4 to -20·2)*	58·3 (50·3 to 65·3)	-20·0 (-27·9 to -11·7)*	107·3 (95·9 to 119·7)	-33⋅3 (-40⋅3 to -23⋅5)*	177·0 (157·1 to 196·1)	-29·1 (-35·8 to -20·8)*
Drowning	0.6 (0.5 to 0.7)	–27·8 (–37·0 to –16·3)*	5·5 (4·6 to 6·6)	-35·1 (-42·8 to -19·1)*	44·6 (38·8 to 50·7)	-44·4 (-51·3 to -32·8)*	50·7 (44·0 to 57·3)	-43·4 (-50·2 to -31·4)*

Asterisks denote statistically significant changes. Data in parenthesis are 95% uncertainty intervals. This table shows major causes of death within each Level 1 group that accounted for deaths in children younger than 5 years. Under 5=between birth and age 5 years.

Table 3: Selected causes of global neonatal, childhood, and under-5 deaths in 2016 with mean percent change between 2006 and 2016 for both sexes combined

65 000–222 000] deaths in South Asia), 2004 (214 000 [127 000–297 000] deaths in Southeast Asia), 2008 (141 000 [73 400–209 000] deaths in Southeast Asia, and 96 300 [15 300–185 000] deaths in East Asia), and 2010 (231 000 [36 700–443 000] deaths in the Caribbean). Fatal discontinuities from other injuries were more evenly

distributed between regions, and total mortality in each year represents the accumulation of many smaller events relative to other forms of fatal discontinuity (figure 4E). Additional details on fatal discontinuities by location can be found in the additional supplemental results (appendix 2 p 1297).

See Online for appendix 2

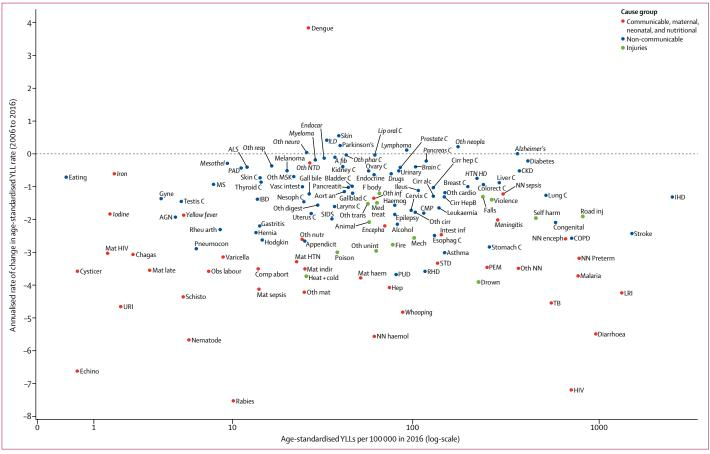


Figure 5: Annualised rate of change in age-standardised YLLs from 2006 to 2016 versus global age-standardised YLLs per 100 000 due to each Level 3 cause

Causes with 100 000 YLLs or more are presented. YLLs are represented on a logarithmic scale. Italicised causes highlight changes that are not statistically significant. Level 3 causes related to fatal discontinuities (conflict and terrorism, executions and police conflict, and exposures to forces of nature) are excluded. Not shown in figure: Afr tryp: YLL=1.69 ARC=-15-23, Measles: YLL=80-99 ARC=-13-32, Zika virus disease: YLL=0-01 ARC=48-47, Ebola virus disease: YLL=0-003 ARC=32-57, Diphtheria: YLL=1-23 ARC=-11-58, Otitus: YLL=0-7 ARC=-7-32, tetanus: YLL=33-52 ARC=-10-24, Leish: YLL=9·73 ARC=-9·44. ARC=annualised rate of change. A fib=atrial fibrillation and flutter. Afr tryp=African trypanosomiasis. AGN=acute glomerulonephritis. Alcohol=alcohol use disorders. ALS=motor neuron disease, Alzheimer=Alzheimer's disease and other dementias, Animal=animal contact, Aort an=aortic aneurysm, Appendicit=appendicitis, Bladder C=bladder cancer. Brain C=brain and nervous system cancer. Breast C=breast cancer. Cervix C=cervical cancer. Chagas=Chagas disease. Cirr alc=cirrhosis and other chronic liver diseases due to alcohol use. Cirr HepB=cirrhosis and other chronic liver diseases due to hepatitis B. Cirr hep C=cirrhosis and other chronic liver diseases due to hepatitis C. CKD=chronic kidney disease. CMP=cardiomyopathy and myocarditis. Colorect C=colon and rectum cancer. Comp abort=maternal abortion, miscarriage, and ectopic pregnancy. Congenital=congenital birth defects. COPD=chronic obstructive pulmonary disease. Cysticer=cysticercosis. Diabetes=diabetes mellitus. Diarrhoea=diarrhoeal diseases. Disaster=exposure to forces of nature. Drown=drowning. Drugs=drug use disorders. Eating=eating disorders. Echino=cystic echinococcosis. Encepha=encephalitis. Endocar=endocarditis. Endocrine=endocrine, metabolic, blood, and immune disorders. Oesophag C=oesophageal cancer. F body=foreign body. Fire=fire, heat, and hot substances. Gall bile=gallbladder and biliary diseases. Gallblad C=gallbladder and biliary tract cancer. Gastritis=gastritis and duodenitis. Gyne=Gynecological diseases. Heat + cold=environmental heat and cold exposure. Haemog=haemoglobinopathies and haemolytic anaemias. Hep=hepatitis. Hernia=inquinal, femoral, and abdominal hernia. HIV=HIV/AIDS. Hodgkin=Hodgkin's lymphoma. HTN HD=hypertensive heart disease. IBD=inflammatory bowel disease. IHD=ischaemic heart disease. ILD=interstitial lung disease and pulmonary sarcoidosis. Ileus=paralytic ileus and intestinal obstruction. Intest inf=intestinal infectious diseases. Iodine=iodine deficiency. Iron=iron-deficiency anaemia. Kidney C=kidney cancer. Larynx C=larynx cancer, Leish=leishmaniasis, Lip oral C=lip and oral cavity cancer, Liver C=liver cancer, LRI=lower respiratory infections, Lung C=tracheal, bronchus, and lung cancer. Lymphoma=non-Hodgkin lymphoma. Mat haem=maternal haemorrhage. Mat HIV=maternal deaths aggravated by HIV/AIDS. Mat HTN=maternal hypertensive disorders. Mat indir=indirect maternal deaths. Mat late=late maternal deaths. Mat sepsis=maternal sepsis and other maternal infections. Mech=exposure to mechanical forces. Med treat=adverse effects of medical treatment. Melanoma=malignant skin melanoma. Mesothel=mesothelioma. MS=multiple sclerosis. Myeloma=multiple myeloma. Nasoph C=nasopharynx cancer. Nematode=intestinal nematode infections. NN enceph=neonatal encephalopathy due to birth asphyxia and trauma. NN haemol=haemolytic disease and other neonatal jaundice. NN Preterm=neonatal preterm birth complications NN sepsis=neonatal sepsis and other neonatal infections. Obst labor=maternal obstructed labor and uterine ruptures. Oth cardio=other cardiovascular and circulatory diseases. Oth cirr=cirrhosis and other chronic liver diseases due to other causes. Other digest=other digestive diseases. Oth inf=other infectious diseases. Oth mat=other maternal disorders. Oth MSK=other musculoskeletal disorders. Oth neopla=other neoplasms. Oth neuro=other neurological disorders. Oth NN=other neoplatal disorders. Oth NTD=other neglected tropical diseases. Oth nutr =other nutritional deficiencies. Oth phar C=other pharynx cancer. Oth resp=other chronic respiratory diseases. Oth trans=other transport injuries. Oth unint=other unintentional injuries. Otitis=otitis media. Ovary C=ovarian cancer. PAD=peripheral artery disease. Pancreas C=pancreatic cancer. Pancreatit=pancreatitis. Parkinson's=Parkinson's disease. PEM=protein-energy malnutrition. Pneumocon=pneumoconiosis. Poison=poisonings. Prostate C=prostate cancer. PUD=peptic ulcer disease. RHD=rheumatic heart disease. Rheu arth=rheumatoid arthritis. Road inj=road injuries. Schisto=schistosomiasis. SIDS=sudden infant death syndrome. Skin=skin and subcutaneous diseases. Skin C=non-melanoma skin cancer. State viol=executions and police conflict. STD=sexually transmitted diseases excluding HIV. Stomach C=stomach cancer. Stroke=cerebrovascular disease. TB=tuberculosis. Testis C=testicular cancer. Thyroid C=thyroid cancer. URI=upper respiratory infections. Urinary=urinary diseases and male infertility. Uterus C=uterine cancer. Varicella=varicella and herpes zoster. Vasc intest=vascular intestinal disorders. Violence=interpersonal violence. Whooping=whooping cough. YLLs=years of life lost.

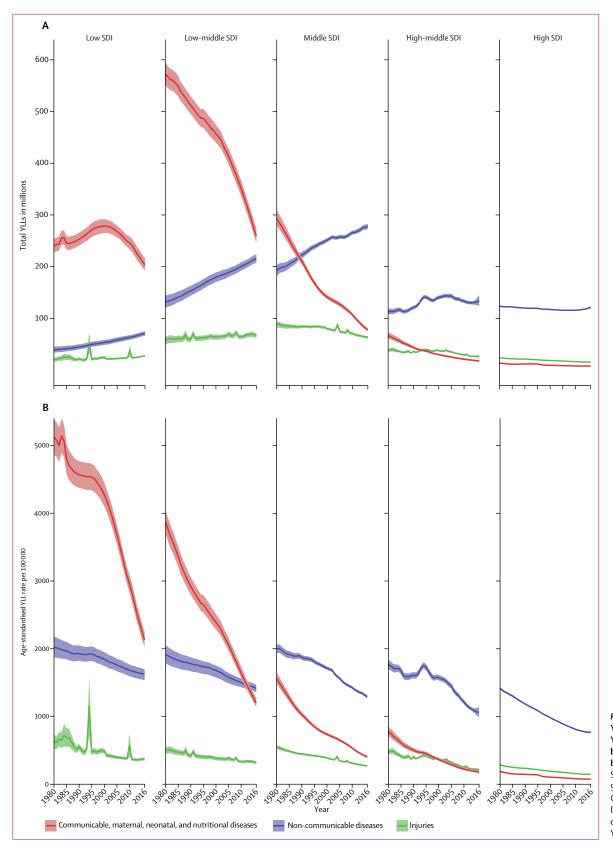


Figure 6: Trends of (A) total
YLLs and (B) age-standardised
YLL rates from 1980 to 2016,
by GBD Level 1 cause,
by SDI quintile
Shaded areas show
95% uncertainty intervals.
GBD=Global Burden of
Disease. SDI=Sociodemographic Index.
YLLs=years of life lost.

# Causes of child death

Table 3 shows the major causes of under-5 deaths within each Level 1 cause grouping for 2006 and 2016 in addition to the median percent change over that time period. In 2016 there were 5.00 million deaths (95% UI 4.78 million to 5.23 million) in children under 5, a decrease of 33.0% $(29 \cdot 7 - 36 \cdot 2)$  from 2006, when  $7 \cdot 46$  million  $(7 \cdot 27$  million to 7.66 million) children died. Deaths in neonates (0–27 days of age) composed the largest proportion, 43.3% (95% UI  $42 \cdot 7 - 43 \cdot 8$ ), of total under-5 deaths in 2016. Deaths in this group decreased by 28.9% (95% UI 25.5-32.1) from 2006 to 2016, from 3.04 million (2.97 million to 3.12 million) to 2.16 million (2.06 million to 2.27 million); these decreases occurred across all mortality sources, although differences were not significant for neonatal sepsis and other neonatal infections. The largest percent change for neonates was in deaths due to tetanus, which decreased 67.6% (95% UI 57.9-75.3) from 46300 deaths (24000-62100) in 2006 to 15000 deaths (8330-20400) in 2016, followed by diarrhoeal diseases, which decreased 58.3% (51.8-63.6) from 88400 deaths (79200-99600) to 36 900 deaths (32 700 - 41 300), then by lower respiratory infections, which decreased 44.5% (38.9-49.6) from 278 000 deaths (245 000 – 305 000) to 154 000 deaths (133 000-172 000).

Total deaths among post-neonates (aged 28–364 days) and children aged 1-4 years decreased between 2006 and 2016 by 34.5% (95% UI 31.3-37.4) to 1.49 million deaths (1.42 million to 1.55 million) and 37.2% (33.3-40.5) to 1.35 million deaths (1.28 million to 1.43 million), respectively. Among post-neonates, half of deaths in 2016 were caused by lower respiratory infections (22.7% [95% UI 20·7-25·3], 338 000 deaths [306 000-377 000]), diarrhoeal diseases (15.5% [13.7-17.5], 231000 deaths [202000-263000]), and malaria (11.3% [8.35-14.53], 167000 deaths [123000-217000]). Injuries contributed relatively more to mortality among children aged 1-4 years compared with children younger than 1 year, accounting for 160 000 deaths in 2016 [146 000-175 000]. Deaths from measles decreased the most from 2006 to 2016 among both post-neonates and children aged 1-4 years, dropping by 72.0% (95% UI 66.6-76.5) from 63100 deaths (23700 to 140 000) to 17700 deaths (6470-39 300) and by 72 · 0% (66·7-76·9) from 147 000 deaths (59 600 to 302 000) to 41 300 (15 700 – 87 300), respectively.

# Global YLLs (by cause)

Figure 5 shows both the level of age-standardised YLL rates for each cause and the trend since 2006 represented as the annualised rate of change in the age-standardised YLL rate. Two causes had statistically significant, positive annualised rates of change in age-standardised YLL rates since 2006: dengue (3.8% [95% UI 1.4-6.4]); and Parkinson's disease (0.25% [0.054-0.46]). Among the leading ten causes of YLLs, the median rate of change was a decrease of 2.89%, higher than the median rate of change (decrease of 1.59%) for causes below the leading ten for YLLs.

Total YLLs by SDI quintile for Level 1 causes within the GBD cause hierarchy are shown in figure 6A. The greatest total burden of YLLs for CMNN causes in 2016 were in low and low-middle SDI, at 204 million (95% UI 193 million to 217 million) and 259 million (246 million to 274 million), respectively. The largest decrease in total YLLs from 1990 to 2016 was for CMNN causes in middle SDI, which decreased by 36·9% (95% UI 34·7–39·2). The largest increase in total YLLs was for injuries in low SDI 21·2% (95% UI 11·7–31·9).

Trends in age-standardised YLL rates (figure 6B) further illustrate the epidemiological transition within and across locations by SDI quintiles. Across quintiles, the greatest difference between SDI quintiles in YLL age-standardised rates in each time period was for CMNN causes, which ranged from 1875 · 4 (95% UI 1793 · 1–2032 · 5) per 100000 in high SDI to 51247 · 8 (48 640 · 9–53887 · 2) per 100000 in low SDI in 1980, and in 2016 from 739 · 0 (707 · 7–761 · 7) per 100000 in high SDI to 21299 · 6 (20220 · 9–22549 · 4) per 100000 in low SDI. Declines in age-standardised YLL rates for CMNN causes over the 37 years examined ranged from  $60 \cdot 6\%$  (95% UI  $58 \cdot 2$ –64 · 7) for high SDI locations,  $77 \cdot 0\%$  (73 · 4–79 · 9) for high-middle SDI,  $74 \cdot 1\%$  ( $72 \cdot 3$ – $76 \cdot 0$ ) for middle SDI,  $69 \cdot 0\%$  ( $66 \cdot 9$ – $70 \cdot 9$ ) for low-middle SDI, and  $58 \cdot 5\%$  ( $55 \cdot 6$ – $61 \cdot 0$ ) for low SDI.

Although not as large as the gradient between SDI quintiles observed for CMNN causes, age-standardised YLL rates for NCDs were generally higher at lower increments of SDI in each year examined. In all quintiles, age-standardised rates for NCDs have decreased; by contrast with trends for CMNN causes, the pace of decline for NCD rates was slowest in low SDI and fastest in high SDI. Age-standardised YLL rates due to injuries varied the least across quintiles and over time but were highest in the low-SDI quintile. The primary exception was the large increase in age-standardised YLL rates from injuries among low-SDI locations in 1994, a finding driven by deaths from conflict and terror in Rwanda. Reflecting the availability of data for causes of death, the UIs for each of the cause groupings are larger in the lower SDI quintiles.

The number of communicable diseases in the leading 30 causes of YLLs in each quintile of SDI decreased with increasing SDI, reflecting the ongoing epidemiological transition (figure 7). In 2016, the leading 30 causes of all-age YLLs for high-SDI locations were predominantly from NCDs and injuries, with one CMNN cause—lower respiratory infections—within the leading 30 causes (figure 7A). There was no change from 2006 to 2016 in the leading three causes of YLLs for high-SDI, high-middle-SDI, and middle-SDI locations, although age-standardised YLL rates decreased for each of these causes (figure 7A-C). The largest reduction in age-standardised YLL rates for high-SDI locations came from road injuries, which fell by 25.2% (95% UI 22.5-27.6), while the largest increase was for drug use disorders (rising by 18.9% [13.8-23.3]). For both lowmiddle-SDI and low-SDI quintiles, age-standardised

Mean %

Mean %

Mean %

Leading causes 1990	Leading causes 2006	number of YLLs 1990–2006	change all-age YLL rate 1990–2006	change age- standardised YLL rate 1990–2006		Leading causes 2016	change number of YLLs 2006–16	change all-age YLL rate 2006–16	change age- standardised YLL rate 2006–16
1 Ischaemic heart disease	1 Ischaemic heart disease	-28-2	-34-6	-46-6		1 Ischaemic heart disease	-4.6	-9.4	-22-2
2 Cerebrovascular disease	2 Lung cancer	9.0	-0.7	-16-9		2 Lung cancer	4.5	-0.8	-13-2
3 Lung cancer	3 Cerebrovascular disease	-22-2	-29-2	-42.1		3 Cerebrovascular disease	-6.1	-10-8	-23.7
4 Road injuries	4 Self-harm	4.9	-4.5	-5.7		4 Alzheimer's disease	30.5	23-9	-1.4
5 Self-harm	5 Alzheimer's disease	49.0	35.7	0.8	***	5 Self-harm	-2.6	-7·5	-6.3
6 Colorectal cancer			-40.8	-38-9		6 COPD	13.7	7.9	-8.0
	6 Road injuries	-35.0			``. /				
7 COPD	7 Colorectal cancer	9.7	-0.1	-16-2		7 Colorectal cancer	6.2	0.8	-11-2
8 Alzheimer's disease	8 COPD	10-6	0.7	-18-2		8 Lower respiratory infections	8.5	3.0	-12-6
9 Lower respiratory infections	9 Lower respiratory infections	1.4	-7.7	-25.6	``	9 Road injuries	-22.1	-26-0	-25-2
10 Stomach cancer	10 Breast cancer	0.5	-8.5	-22-2		10 Breast cancer	0.8	-4·4	-12-4
11 Breast cancer	11 Diabetes	14.7	4.4	-12-3		11 Diabetes	1.5	-3.7	-14-9
12 Congenital anomalies	12 Stomach cancer	-21.7	-28.7	-40-3		12 Pancreatic cancer	17.5	11.6	-2:3
					```				
13 Diabetes	13 Pancreatic cancer	33.9	21.9	2.2		13 Chronic kidney disease	21.0	14-9	-1.4
14 Neonatal preterm birth	14 Chronic kidney disease	25.5	14-3	-6⋅7	``	14 Stomach cancer	-5⋅5	-10-3	-21-4
15 Other cardiovascular diseases	15 Liver cancer	38.9	26.5	6.1		15 Liver cancer	11.6	6.0	-6.3
16 Pancreatic cancer	-16 Other cardiovascular diseases	6.9	-2.7	-19.0		16 Other cardiovascular diseases	5.7	0.3	-12-7
17 Chronic kidney disease	17 Congenital anomalies	-42.7	-47.8	-40-9		17 Drug use disorders	20.8	14.7	18.9
		-42.7	-10.6		\				
18 Interpersonal violence	18 Leukaemia			-21.1	3	18 Other neoplasms	13.0	7-2	-2.2
19 Leukaemia	19 Drug use disorders	158.7	135.5	139.7		19 Leukaemia	0-4	-4.7	-13.6
20 HIV/AIDS	20 Other neoplasms	13.0	2.9	-9.4		20 Prostate cancer	15.5	9.7	-7.6
21 Cardiomyopathy	21 Cirrhosis alcohol	6.7	-2.8	-16-5		21 Cirrhosis alcohol	2.7	-2.5	-9.4
22 Liver cancer	-22 Cardiomyopathy	-9.5	-17-6	-27.4	i. X	22 Hypertensive heart disease	16.9	10.9	-4.0
23 Cirrhosis alcohol					~/. \/				
	23 Falls	3.0	-6-3	-20.7	1 /2	23 Falls	7-4	1.9	-11-0
24 Other neoplasms	24 Prostate cancer	15.9	5.5	-14-0	/ / X	24 Cardiomyopathy	2.9	-2.3	-11.9
25 Falls	25 Interpersonal violence	-21.6	-28-6	-22-9	` '	25 Congenital anomalies	-16-6	-20-8	-15.8
26 Cirrhosis hepatitis C	26 Hypertensive heart disease	9.1	-0.6	-18.7	<b>/</b> \ .	26 Non-Hodgkin lymphoma	8.1	2.6	-8.5
27 Prostate cancer	27 Neonatal preterm birth	-43.8	-48-9	-39.5	`\ /	27 Cirrhosis hepatitis C	2.0	-3.2	-9.8
					1				
28 Hypertensive heart disease	28 Cirrhosis hepatitis C	5-9	-3.6	-16-8	×. `_	28 Brain cancer	8.8	3.3	-2.6
29 Non-Hodgkin lymphoma	29 Non-Hodgkin lymphoma	8.7	-1.1	-15-4		29 Oesophageal cancer	8.6	3.1	-8.8
30 Brain cancer	30 Brain cancer	10.9	1.0	-8.1		30 Interpersonal violence	-9.8	-14-4	-10.6
	-31 Oesophageal cancer				·	35 Neonatal preterm birth			
31 Oesophageal cancer 48 Drug use disorders	39 HIV/AIDS	22.0	44.0			60 HIV/AIDS		157	26.0
48 Drug use disorders  B  1 Ischaemic heart disease 2 Cerebrovascular disease	1 Ischaemic heart disease 2 Cerebrovascular disease	32.8	11·8 -4·7	-6·3 -19·0		1 Ischaemic heart disease 2 Cerebrovascular disease	-6·3 -16·3	-15·7 -24·7	-26·8 -34·4
48 Drug use disorders  B  1 Ischaemic heart disease 2 Cerebrovascular disease 3 Lower respiratory infections	1 Ischaemic heart disease 2 Cerebrovascular disease 3 Road injuries	13·2 6·9	-4·7 -10·0	-6·3 -19·0 -12·3		1 Ischaemic heart disease 2 Cerebrovascular disease 3 Road injuries	-16·3 -23·2	-24·7 -30·9	-34·4 -30·1
48 Drug use disorders  B  1 Ischaemic heart disease 2 Cerebrovascular disease	1 Ischaemic heart disease 2 Cerebrovascular disease	13-2	-4.7	-6·3 -19·0		1 Ischaemic heart disease 2 Cerebrovascular disease	-16-3	-24-7	-34-4
48 Drug use disorders  B  1 Ischaemic heart disease 2 Cerebrovascular disease 3 Lower respiratory infections	1 Ischaemic heart disease 2 Cerebrovascular disease 3 Road injuries	13·2 6·9	-4·7 -10·0	-6·3 -19·0 -12·3		1 Ischaemic heart disease 2 Cerebrovascular disease 3 Road injuries	-16·3 -23·2	-24·7 -30·9	-34·4 -30·1
48 Drug use disorders  B  1 Ischaemic heart disease 2 Cerebrovascular disease 3 Lower respiratory infections 4 Neonatal preterm birth 5 Road injuries	1 Ischaemic heart disease 2 Cerebrovascular disease 3 Road injuries 4 Lung cancer	13·2 6·9 17·0	-4·7 -10·0 -1·5	-6·3 -19·0 -12·3 -13·1		1 Ischaemic heart disease 2 Cerebrovascular disease 3 Road injuries 4 Lung cancer 5 Lower respiratory infections	-16·3 -23·2 5·4 -20·3	-24·7 -30·9 -5·2 -28·3	-34·4 -30·1 -17·5
48 Drug use disorders  B  1 Ischaemic heart disease 2 Cerebrovascular disease 3 Lower respiratory infections 4 Neonatal preterm birth 5 Road injuries 6 Congenital anomalies	1 Ischaemic heart disease 2 Cerebrovascular disease 3 Road injuries 4 Lung cancer 5 Lower respiratory infections 6 Self-harm	13·2 6·9 17·0 -42·6 20·0	-4·7 -10·0 -1·5 -51·7 1·0	-6·3 -19·0 -12·3 -13·1 -46·5 -8·2		1 Ischaemic heart disease 2 Cerebrovascular disease 3 Road injuries 4 Lung cancer 5 Lower respiratory infections 6 Self-harm	-16·3 -23·2 5·4 -20·3 -19·0	-24·7 -30·9 -5·2 -28·3 -27·1	-34·4 -30·1 -17·5 -34·2 -28·0
48 Drug use disorders  B  1 Ischaemic heart disease 2 Cerebrovascular disease 3 Lower respiratory infections 4 Neonatal preterm birth 5 Road injuries 6 Congenital anomalies 7 COPD	1 Ischaemic heart disease 2 Cerebrovascular disease 3 Road injuries 4 Lung cancer 5 Lower respiratory infections 6 Self-harm 7 COPD	13·2 6·9 17·0 -42·6 20·0 -19·6	-4·7 -10·0 -1·5 -51·7 1·0 -32·3	-6·3 -19·0 -12·3 -13·1 -46·5 -8·2 -42·1		1 Ischaemic heart disease 2 Cerebrovascular disease 3 Road injuries 4 Lung cancer 5 Lower respiratory infections 6 Self-harm 7 COPD	-16·3 -23·2 5·4 -20·3 -19·0 -14·3	-24·7 -30·9 -5·2 -28·3 -27·1 -22·9	-34·4 -30·1 -17·5 -34·2 -28·0 -33·4
48 Drug use disorders  B  1 Ischaemic heart disease 2 Cerebrovascular disease 3 Lower respiratory infections 4 Neonatal preterm birth 5 Road injuries 6 Congenital anomalies 7 COPD 8 Lung cancer	1 Ischaemic heart disease 2 Cerebrovascular disease 3 Road injuries 4 Lung cancer 5 Lower respiratory infections 6 Self-harm 7 COPD 8 Congenital anomalies	13·2 6·9 17·0 -42·6 20·0 -19·6	-4·7 -10·0 -1·5 -51·7 1·0 -32·3 -52·2	-6·3 -19·0 -12·3 -13·1 -46·5 -8·2 -42·1 -36·3		1 Ischaemic heart disease 2 Cerebrovascular disease 3 Road injuries 4 Lung cancer 5 Lower respiratory infections 6 Self-harm 7 COPD 8 Alzheimer's disease	-16·3 -23·2 5·4 -20·3 -19·0 -14·3 34·2	-24·7 -30·9 -5·2 -28·3 -27·1 -22·9 20·8	-34·4 -30·1 -17·5 -34·2 -28·0 -33·4 -1·6
48 Drug use disorders  B  1 Ischaemic heart disease 2 Cerebrovascular disease 3 Lower respiratory infections 4 Neonatal preterm birth 5 Road injuries 6 Congenital anomalies 7 COPD 8 Lung cancer 9 Self-harm	1 Ischaemic heart disease 2 Cerebrovascular disease 3 Road injuries 4 Lung cancer 5 Lower respiratory infections 6 Self-harm 7 COPD 8 Congenital anomalies 9 Neonatal preterm birth	13·2 6·9 17·0 -42·6 20·0 -19·6 -43·2 -56·7	-4·7 -10·0 -1·5 -51·7 1·0 -32·3 -52·2 -63·5	-6·3 -19·0 -12·3 -13·1 -46·5 -8·2 -42·1 -36·3 -50·8		1 Ischaemic heart disease 2 Cerebrovascular disease 3 Road injuries 4 Lung cancer 5 Lower respiratory infections 6 Self-harm 7 COPD 8 Alzheimer's disease 9 Congenital anomalies	-16·3 -23·2 5·4 -20·3 -19·0 -14·3 34·2 -29·5	-24·7 -30·9 -5·2 -28·3 -27·1 -22·9 20·8 -36·5	-34·4 -30·1 -17·5 -34·2 -28·0 -33·4 -1·6 -31·1
48 Drug use disorders  B  1 Ischaemic heart disease 2 Cerebrovascular disease 3 Lower respiratory infections 4 Neonatal preterm birth 5 Road injuries 6 Congenital anomalies 7 COPD 8 Lung cancer	1 Ischaemic heart disease 2 Cerebrovascular disease 3 Road injuries 4 Lung cancer 5 Lower respiratory infections 6 Self-harm 7 COPD 8 Congenital anomalies	13·2 6·9 17·0 -42·6 20·0 -19·6 -43·2 -56·7 11·3	-4·7 -10·0 -1·5 -51·7 1·0 -32·3 -52·2 -63·5	-6·3 -19·0 -12·3 -13·1 -46·5 -8·2 -42·1 -36·3 -50·8 -11·2		1 Ischaemic heart disease 2 Cerebrovascular disease 3 Road injuries 4 Lung cancer 5 Lower respiratory infections 6 Self-harm 7 COPD 8 Alzheimer's disease 9 Congenital anomalies 10 Colorectal cancer	-16·3 -23·2 5·4 -20·3 -19·0 -14·3 34·2 -29·5 11·6	-24·7 -30·9 -5·2 -28·3 -27·1 -22·9 20·8 -36·5 0·4	-34·4 -30·1 -17·5 -34·2 -28·0 -33·4 -1·6 -31·1 -12·2
48 Drug use disorders  B  1 Ischaemic heart disease 2 Cerebrovascular disease 3 Lower respiratory infections 4 Neonatal preterm birth 5 Road injuries 6 Congenital anomalies 7 COPD 8 Lung cancer 9 Self-harm	1 Ischaemic heart disease 2 Cerebrovascular disease 3 Road injuries 4 Lung cancer 5 Lower respiratory infections 6 Self-harm 7 COPD 8 Congenital anomalies 9 Neonatal preterm birth	13·2 6·9 17·0 -42·6 20·0 -19·6 -43·2 -56·7	-4·7 -10·0 -1·5 -51·7 1·0 -32·3 -52·2 -63·5	-6·3 -19·0 -12·3 -13·1 -46·5 -8·2 -42·1 -36·3 -50·8		1 Ischaemic heart disease 2 Cerebrovascular disease 3 Road injuries 4 Lung cancer 5 Lower respiratory infections 6 Self-harm 7 COPD 8 Alzheimer's disease 9 Congenital anomalies	-16·3 -23·2 5·4 -20·3 -19·0 -14·3 34·2 -29·5	-24·7 -30·9 -5·2 -28·3 -27·1 -22·9 20·8 -36·5	-34·4 -30·1 -17·5 -34·2 -28·0 -33·4 -1·6 -31·1
48 Drug use disorders  B  1 Ischaemic heart disease 2 Cerebrovascular disease 3 Lower respiratory infections 4 Neonatal preterm birth 5 Road injuries 6 Congenital anomalies 7 COPD 8 Lung cancer 9 Self-harm 10 Stomach cancer	1 Ischaemic heart disease 2 Cerebrovascular disease 3 Road injuries 4 Lung cancer 5 Lower respiratory infections 6 Self-harm 7 COPD 8 Congenital anomalies 9 Neonatal preterm birth 10 Interpersonal violence	13·2 6·9 17·0 -42·6 20·0 -19·6 -43·2 -56·7 11·3	-4·7 -10·0 -1·5 -51·7 1·0 -32·3 -52·2 -63·5	-6·3 -19·0 -12·3 -13·1 -46·5 -8·2 -42·1 -36·3 -50·8 -11·2		1 Ischaemic heart disease 2 Cerebrovascular disease 3 Road injuries 4 Lung cancer 5 Lower respiratory infections 6 Self-harm 7 COPD 8 Alzheimer's disease 9 Congenital anomalies 10 Colorectal cancer	-16·3 -23·2 5·4 -20·3 -19·0 -14·3 34·2 -29·5 11·6	-24·7 -30·9 -5·2 -28·3 -27·1 -22·9 20·8 -36·5 0·4	-34·4 -30·1 -17·5 -34·2 -28·0 -33·4 -1·6 -31·1 -12·2
48 Drug use disorders  B  1 Ischaemic heart disease 2 Cerebrovascular disease 3 Lower respiratory infections 4 Neonatal preterm birth 5 Road injuries 6 Congenital anomalies 7 COPD 8 Lung cancer 9 Self-harm 10 Stomach cancer 11 Drowning 12 Diarrhoeal diseases	1 Ischaemic heart disease 2 Cerebrovascular disease 3 Road injuries 4 Lung cancer 5 Lower respiratory infections 6 Self-harm 7 COPD 8 Congenital anomalies 9 Neonatal preterm birth 10 Interpersonal violence 11 Stomach cancer	13·2 6·9 17·0 -42·6 20·0 -19·6 -43·2 -56·7 11·3 -12·1 55·6	-4·7 -10·0 -1·5 -51·7 1·0 -32·3 -52·2 -63·5 -6·3 -26·0 31·0	-6·3 -19·0 -12·3 -13·1 -46·5 -8·2 -42·1 -36·3 -50·8 -11·2 -35·4		1 Ischaemic heart disease 2 Cerebrovascular disease 3 Road injuries 4 Lung cancer 5 Lower respiratory infections 6 Self-harm 7 COPD 8 Alzheimer's disease 9 Congenital anomalies 10 Colorectal cancer 11 Stomach cancer	-16·3 -23·2 5·4 -20·3 -19·0 -14·3 34·2 -29·5 11·6 -11·3 14·5	-24·7 -30·9 -5·2 -28·3 -27·1 -22·9 20·8 -36·5 0·4 -20·1 3·1	-34·4 -30·1 -17·5 -34·2 -28·0 -33·4 -1·6 -31·1 -12·2 -29·9 -8·7
48 Drug use disorders  B  1 Ischaemic heart disease 2 Cerebrovascular disease 3 Lower respiratory infections 4 Neonatal preterm birth 5 Road injuries 6 Congenital anomalies 7 COPD 8 Lung cancer 9 Self-harm 10 Stomach cancer 11 Drowning 12 Diarrhoeal diseases 13 Neonatal encephalopathy	1 Ischaemic heart disease 2 Cerebrovascular disease 3 Road injuries 4 Lung cancer 5 Lower respiratory infections 6 Self-harm 7 COPD 8 Congenital anomalies 9 Neonatal preterm birth 10 Interpersonal violence 11 Stomach cancer 12 Cardiomyopathy 13 Colorectal cancer	13·2 6·9 17·0 -42·6 20·0 -19·6 -43·2 -56·7 11·3 -12·1 55·6 34·0	-4·7 -10·0 -1·5 -51·7 1·0 -32·3 -52·2 -63·5 -6·3 -26·0 31·0 12·8	-6·3 -19·0 -12·3 -13·1 -46·5 -8·2 -42·1 -36·3 -50·8 -11·2 -35·4 13·1 -1·7		1 Ischaemic heart disease 2 Cerebrovascular disease 3 Road injuries 4 Lung cancer 5 Lower respiratory infections 6 Self-harm 7 COPD 8 Alzheimer's disease 9 Congenital anomalies 10 Colorectal cancer 11 Stomach cancer 12 Liver cancer	-16·3 -23·2 5·4 -20·3 -19·0 -14·3 34·2 -29·5 11·6 -11·3 14·5 -6·1	-24·7 -30·9 -5·2 -28·3 -27·1 -22·9 20·8 -36·5 0·4 -20·1 3·1 -15·5	-34·4 -30·1 -17·5 -34·2 -28·0 -33·4 -1·6 -31·1 -12·2 -29·9 -8·7 -22·6
48 Drug use disorders  B  1 Ischaemic heart disease 2 Cerebrovascular disease 3 Lower respiratory infections 4 Neonatal preterm birth 5 Road injuries 6 Congenital anomalies 7 COPD 8 Lung cancer 9 Self-harm 10 Stomach cancer 11 Drowning 12 Diarrhoeal diseases 13 Neonatal encephalopathy 14 Interpersonal violence	1 Ischaemic heart disease 2 Cerebrovascular disease 3 Road injuries 4 Lung cancer 5 Lower respiratory infections 6 Self-harm 7 COPD 8 Congenital anomalies 9 Neonatal preterm birth 10 Interpersonal violence 11 Stomach cancer 112 Cardiomyopathy 13 Colorectal cancer 14 Alzheimer's disease	13·2 6·9 17·0 -42·6 20·0 -19·6 -43·2 -56·7 11·3 -12·1 55·6 34·0 55·8	-4-7 -10-0 -1-5 -51-7 1-0 -32-3 -52-2 -63-5 -6-3 -26-0 31-0 12-8	-6·3 -19·0 -12·3 -13·1 -46·5 -8·2 -42·1 -36·3 -50·8 -11·2 -35·4 -1·7 -5·0		1 Ischaemic heart disease 2 Cerebrovascular disease 3 Road injuries 4 Lung cancer 5 Lower respiratory infections 6 Self-harm 7 COPD 8 Alzheimer's disease 9 Congenital anomalies 10 Colorectal cancer 11 Stomach cancer 12 Liver cancer 13 Cardiomyopathy 14 Diabetes	-16·3 -23·2 5·4 -20·3 -19·0 -14·3 34·2 -29·5 11·6 -11·3 14·5 -6·1 11·8	-24·7 -30·9 -5·2 -28·3 -27·1 -22·9 20·8 -36·5 0·4 -20·1 3·1 -15·5 0·7	-34·4 -30·1 -17·5 -34·2 -28·0 -33·4 -1·6 -31·1 -12·2 -29·9 -8·7 -22·6 -12·0
48 Drug use disorders  B  1 Ischaemic heart disease 2 Cerebrovascular disease 3 Lower respiratory infections 4 Neonatal preterm birth 5 Road injuries 6 Congenital anomalies 7 COPD 8 Lung cancer 9 Self-harm 10 Stomach cancer 11 Drowning 12 Diarrhoeal diseases 13 Neonatal encephalopathy 14 Interpersonal violence 15 Other neonatal	1 Ischaemic heart disease 2 Cerebrovascular disease 3 Road injuries 4 Lung cancer 5 Lower respiratory infections 6 Self-harm 7 COPD 8 Congenital anomalies 9 Neonatal preterm birth 10 Interpersonal violence 11 Stomach cancer 12 Cardiomyopathy 13 Colorectal cancer 14 Alzheimer's disease	13·2 6·9 17·0 -42·6 20·0 -19·6 -43·2 -56·7 11·3 -12·1 55·6 34·0 55·8 22·5	-4-7 -10-0 -1-5 -51-7 1-0 -32-3 -52-2 -63-5 -6-3 -26-0 31-0 12-8 31-1 3-1	-6·3 -19·0 -12·3 -13·1 -46·5 -8·2 -42·1 -36·3 -50·8 -11·2 -35·4 13·1 -1·7 5·0 -10·4		1 Ischaemic heart disease 2 Cerebrovascular disease 3 Road injuries 4 Lung cancer 5 Lower respiratory infections 6 Self-harm 7 COPD 8 Alzheimer's disease 9 Congenital anomalies 10 Colorectal cancer 11 Stomach cancer 12 Liver cancer 13 Cardiomyopathy 14 Diabetes	-16·3 -23·2 5·4 -20·3 -19·0 -14·3 34·2 -29·5 11·6 -11·3 14·5 -6·1 11·8	-24·7 -30·9 -5·2 -28·3 -27·1 -22·9 20·8 -36·5 0·4 -20·1 3·1 -15·5 0·7 -40·7	-34·4 -30·1 -17·5 -34·2 -28·0 -33·4 -1·6 -31·1 -12·2 -29·9 -8·7 -22·6 -12·0 -34·1
48 Drug use disorders  B  1 Ischaemic heart disease 2 Cerebrovascular disease 3 Lower respiratory infections 4 Neonatal preterm birth 5 Road injuries 6 Congenital anomalies 7 COPD 8 Lung cancer 9 Self-harm 10 Stomach cancer 11 Drowning 12 Diarrhoeal diseases 13 Neonatal encephalopathy 14 Interpersonal violence 15 Other neonatal 16 Tuberculosis	1 Ischaemic heart disease 2 Cerebrovascular disease 3 Road injuries 4 Lung cancer 5 Lower respiratory infections 6 Self-harm 7 COPD 8 Congenital anomalies 9 Neonatal preterm birth 10 Interpersonal violence 11 Stomach cancer 12 Cardiomyopathy 13 Colorectal cancer 14 Alzheimer's disease 15 Liver cancer 16 Drowning	13·2 6·9 17·0 -42·6 20·0 -19·6 -43·2 -56·7 11·3 -12·1 55·6 34·0 52·8 22·5 -35·0	-4·7 -10·0 -1·5 -51·7 1·0 -32·3 -52·2 -6·3 -26·0 31·0 12·8 31·1 3·1 -45·3	-6·3 -19·0 -12·3 -13·1 -46·5 -8·2 -42·1 -36·3 -50·8 -11·2 -35·4 13·1 -17 5·0 -10·4 -40·7		1 Ischaemic heart disease 2 Cerebrovascular disease 3 Road injuries 4 Lung cancer 5 Lower respiratory infections 6 Self-harm 7 COPD 8 Alzheimer's disease 9 Congenital anomalies 10 Colorectal cancer 11 Stomach cancer 12 Liver cancer 13 Cardiomyopathy 14 Diabetes 15 Neonatal preterm birth 16 Interpersonal violence	-16·3 -23·2 5·4 -20·3 -19·0 -14·3 34·2 -29·5 11·6 -11·3 14·5 -6·1 11·8 -34·1 -26·1	-24·7 -30·9 -5·2 -28·3 -27·1 -22·9 20·8 -36·5 0·4 -20·1 3·1 -15·5 0·7 -40·7	-34·4 -30·1 -17·5 -34·2 -28·0 -33·4 -1·6 -31·1 -12·2 -29·9 -8·7 -22·6 -34·1 -31·8
48 Drug use disorders  B  1 Ischaemic heart disease 2 Cerebrovascular disease 3 Lower respiratory infections 4 Neonatal preterm birth 5 Road injuries 6 Congenital anomalies 7 COPD 8 Lung cancer 9 Self-harm 10 Stomach cancer 11 Drowning 12 Diarrhoeal diseases 13 Neonatal encephalopathy 14 Interpersonal violence	1 Ischaemic heart disease 2 Cerebrovascular disease 3 Road injuries 4 Lung cancer 5 Lower respiratory infections 6 Self-harm 7 COPD 8 Congenital anomalies 9 Neonatal preterm birth 10 Interpersonal violence 11 Stomach cancer 12 Cardiomyopathy 13 Colorectal cancer 14 Alzheimer's disease	13·2 6·9 17·0 -42·6 20·0 -19·6 -43·2 -56·7 11·3 -12·1 55·6 34·0 55·8 22·5	-4-7 -10-0 -1-5 -51-7 1-0 -32-3 -52-2 -63-5 -6-3 -26-0 31-0 12-8 31-1 3-1	-6·3 -19·0 -12·3 -13·1 -46·5 -8·2 -42·1 -36·3 -50·8 -11·2 -35·4 13·1 -1·7 5·0 -10·4		1 Ischaemic heart disease 2 Cerebrovascular disease 3 Road injuries 4 Lung cancer 5 Lower respiratory infections 6 Self-harm 7 COPD 8 Alzheimer's disease 9 Congenital anomalies 10 Colorectal cancer 11 Stomach cancer 12 Liver cancer 13 Cardiomyopathy 14 Diabetes	-16·3 -23·2 5·4 -20·3 -19·0 -14·3 34·2 -29·5 11·6 -11·3 14·5 -6·1 11·8	-24·7 -30·9 -5·2 -28·3 -27·1 -22·9 20·8 -36·5 0·4 -20·1 3·1 -15·5 0·7 -40·7	-34·4 -30·1 -17·5 -34·2 -28·0 -33·4 -1·6 -31·1 -12·2 -29·9 -8·7 -22·6 -12·0 -34·1
48 Drug use disorders  B  1 Ischaemic heart disease 2 Cerebrovascular disease 3 Lower respiratory infections 4 Neonatal preterm birth 5 Road injuries 6 Congenital anomalies 7 COPD 8 Lung cancer 9 Self-harm 10 Stomach cancer 11 Drowning 12 Diarrhoeal diseases 13 Neonatal encephalopathy 14 Interpersonal violence 15 Other neonatal 16 Tuberculosis	1 Ischaemic heart disease 2 Cerebrovascular disease 3 Road injuries 4 Lung cancer 5 Lower respiratory infections 6 Self-harm 7 COPD 8 Congenital anomalies 9 Neonatal preterm birth 10 Interpersonal violence 11 Stomach cancer 12 Cardiomyopathy 13 Colorectal cancer 14 Alzheimer's disease 15 Liver cancer 16 Drowning	13·2 6·9 17·0 -42·6 20·0 -19·6 -43·2 -56·7 11·3 -12·1 55·6 34·0 52·8 22·5 -35·0	-4·7 -10·0 -1·5 -51·7 1·0 -32·3 -52·2 -6·3 -26·0 31·0 12·8 31·1 3·1 -45·3	-6·3 -19·0 -12·3 -13·1 -46·5 -8·2 -42·1 -36·3 -50·8 -11·2 -35·4 13·1 -17 5·0 -10·4 -40·7		1 Ischaemic heart disease 2 Cerebrovascular disease 3 Road injuries 4 Lung cancer 5 Lower respiratory infections 6 Self-harm 7 COPD 8 Alzheimer's disease 9 Congenital anomalies 10 Colorectal cancer 11 Stomach cancer 12 Liver cancer 13 Cardiomyopathy 14 Diabetes 15 Neonatal preterm birth 16 Interpersonal violence	-16·3 -23·2 5·4 -20·3 -19·0 -14·3 34·2 -29·5 11·6 -11·3 14·5 -6·1 11·8 -34·1 -26·1	-24·7 -30·9 -5·2 -28·3 -27·1 -22·9 20·8 -36·5 0·4 -20·1 3·1 -15·5 0·7 -40·7	-34·4 -30·1 -17·5 -34·2 -28·0 -33·4 -1·6 -31·1 -12·2 -29·9 -8·7 -22·6 -11·0 -34·1 -31·8
48 Drug use disorders  B  1 Ischaemic heart disease 2 Cerebrovascular disease 3 Lower respiratory infections 4 Neonatal preterm birth 5 Road injuries 6 Congenital anomalies 7 COPD 8 Lung cancer 9 Self-harm 10 Stomach cancer 11 Drowning 12 Diarrhoeal diseases 13 Neonatal encephalopathy 14 Interpersonal violence 15 Other neonatal 16 Tuberculosis 17 Liver cancer 18 Nature disaster	1 Ischaemic heart disease 2 Cerebrovascular disease 3 Road injuries 4 Lung cancer 5 Lower respiratory infections 6 Self-harm 7 COPD 8 Congenital anomalies 9 Neonatal preterm birth 10 Interpersonal violence 11 Stomach cancer 12 Cardiomyopathy 13 Colorectal cancer 14 Alzheimer's disease 15 Liver cancer 16 Drowning 17 Diabetes 18 Chronic kidney disease	13·2 6·9 17·0 -42·6 20·0 -19·6 -43·2 -56·7 11·3 -12·1 55·6 34·0 55·8 22·5 -35·0 32·8 25·1	-4·7 -10·0 -1·5 -51·7 1·0 -32·3 -52·2 -63·5 -63 -26·0 31·0 12·8 31·1 -45·3 11·8 5·3	-6·3 -19·0 -12·3 -13·1 -46·5 -8·2 -42·1 -36·3 -50·8 -11·2 -35·4 13·1 -1·7 -5·0 -10·4 -40·7 -1·3 -4·2		1 Ischaemic heart disease 2 Cerebrovascular disease 3 Road injuries 4 Lung cancer 5 Lower respiratory infections 6 Self-harm 7 COPD 8 Alzheimer's disease 9 Congenital anomalies 10 Colorectal cancer 11 Stomach cancer 12 Liver cancer 13 Cardiomyopathy 14 Diabetes 15 Neonatal preterm birth 16 Interpersonal violence 17 Chronic kidney disease 18 Breast cancer	-16·3 -23·2 5·4 -20·3 -19·0 -14·3 34·2 -29·5 11·6 -11·3 14·5 -6·1 11·8 -34·1 -26·1 5·8	-24·7 -30·9 -5·2 -28·3 -27·1 -22·9 20·8 -36·5 0·4 -20·1 3·1 -15·5 0·7 -40·7 -33·5 -4·8 -7·4	-34·4 -30·1 -17·5 -34·2 -28·0 -33·4 -1·6 -31·1 -12·2 -29·9 -8·7 -22·6 -12·0 -34·1 -31·8 -14·8
48 Drug use disorders  B  1 Ischaemic heart disease 2 Cerebrovascular disease 3 Lower respiratory infections 4 Neonatal preterm birth 5 Road injuries 6 Congenital anomalies 7 COPD 8 Lung cancer 9 Self-harm 10 Stomach cancer 11 Drowning 12 Diarrhoeal diseases 13 Neonatal encephalopathy 14 Interpersonal violence 15 Other neonatal 16 Tuberculosis 17 Liver cancer 18 Nature disaster 19 Colorectal cancer	1 Ischaemic heart disease 2 Cerebrovascular disease 3 Road injuries 4 Lung cancer 5 Lower respiratory infections 6 Self-harm 7 COPD 8 Congenital anomalies 9 Neonatal preterm birth 10 Interpersonal violence 11 Stomach cancer 112 Cardiomyopathy 13 Colorectal cancer 14 Alzheimer's disease 15 Liver cancer 16 Drowning 17 Diabetes 18 Chronic kidney disease 19 Alcohol use disorders	13·2 6·9 17·0 -42·6 20·0 -19·6 -43·2 -56·7 11·3 -12·1 55·6 34·0 55·8 22·5 -35·0 32·8 25·1 59·9	-4·7 -10·0 -1·5 -51·7 1·0 -32·3 -52·2 -63·5 -6·3 -26·0 31·0 12·8 31·1 -45·3 11·8 5·3 34·6	-6·3 -19·0 -12·3 -13·1 -46·5 -8·2 -42·1 -36·3 -50·8 -11·2 -35·4 13·1 -1·7 5·0 -10·4 -40·7 -1·3 -4·2 16·4		1 Ischaemic heart disease 2 Cerebrovascular disease 3 Road injuries 4 Lung cancer 5 Lower respiratory infections 6 Self-harm 7 COPD 8 Alzheimer's disease 9 Congenital anomalies 10 Colorectal cancer 11 Stomach cancer 12 Liver cancer 13 Cardiomyopathy 14 Diabetes 15 Neonatal preterm birth 16 Interpersonal violence 17 Chronic kidney disease 18 Breast cancer	-16·3 -23·2 5·4 -20·3 -19·0 -14·3 34·2 -29·5 11·6 -11·3 14·5 -6·1 11·8 -34·1 -26·1 5·8 2·9 7·8	-24·7 -30·9 -5·2 -28·3 -27·1 -22·9 20·8 -36·5 0·4 -20·1 3·1 -15·5 0·7 -40·7 -33·5 -4·8 -7·4 -3·0	-34·4 -30·1 -17·5 -34·2 -28·0 -33·4 -1·6 -31·1 -12·2 -29·9 -8·7 -22·6 -12·0 -34·1 -31·8 -14·8 -18·3
48 Drug use disorders  B  1 Ischaemic heart disease 2 Cerebrovascular disease 3 Lower respiratory infections 4 Neonatal preterm birth 5 Road injuries 6 Congenital anomalies 7 COPD 8 Lung cancer 9 Self-harm 10 Stomach cancer 11 Drowning 12 Diarrhoeal diseases 13 Neonatal encephalopathy 14 Interpersonal violence 15 Other neonatal 16 Tuberculosis 17 Liver cancer 18 Nature disaster 19 Colorectal cancer 20 Cardiomyopathy	1 Ischaemic heart disease 2 Cerebrovascular disease 3 Road injuries 4 Lung cancer 5 Lower respiratory infections 6 Self-harm 7 COPD 8 Congenital anomalies 9 Neonatal preterm birth 10 Interpersonal violence 11 Stomach cancer 12 Cardiomyopathy 13 Colorectal cancer 14 Alzheimer's disease 15 Liver cancer 16 Drowning 17 Diabetes 18 Chronic kidney disease 19 Alcohol use disorders 20 Tuberculosis	13·2 6·9 17·0 -42·6 20·0 -19·6 -43·2 -56·7 11·3 -12·1 55·6 34·0 55·8 22·5 -35·0 32·8 25·1 59·9	-4·7 -10·0 -1·5 -51·7 1·0 -32·3 -52·2 -6·3 -6·3 -26·0 31·0 12·8 31·1 3·1 -45·3 11·8 5·3 34·6 -13·0	-6·3 -19·0 -12·3 -13·1 -46·5 -8·2 -42·1 -36·3 -50·8 -11·2 -35·4 13·1 -1·7 5·0 -10·4 -40·7 -13 -4·2 16·4 -23·6		1 Ischaemic heart disease 2 Cerebrovascular disease 3 Road injuries 4 Lung cancer 5 Lower respiratory infections 6 Self-harm 7 COPD 8 Alzheimer's disease 9 Congenital anomalies 10 Colorectal cancer 11 Stomach cancer 12 Liver cancer 13 Cardiomyopathy 14 Diabetes 15 Neonatal preterm birth 16 Interpersonal violence 17 Chronic kidney disease 18 Breast cancer 19 Hypertensive heart disease 20 Falls	-16·3 -23·2 5·4 -20·3 -19·0 -14·3 34·2 -29·5 11·6 -11·3 14·5 -6·1 11·8 -34·1 -26·1 5·8 2·9 7·8 -6·4	-24·7 -30·9 -5·2 -28·3 -27·1 -22·9 20·8 -36·5 0·4 -20·1 3·1 -15·5 0·7 -40·7 -33·5 -4·8 -7·4 -3·0 -15·7	-34·4 -30·1 -17·5 -34·2 -28·0 -33·4 -1-6 -31·1 -12·2 -29·9 -8·7 -22·6 -12·0 -34·1 -31·8 -14·8 -14·8 -16·1 -20·7
48 Drug use disorders  B  1 Ischaemic heart disease 2 Cerebrovascular disease 3 Lower respiratory infections 4 Neonatal preterm birth 5 Road injuries 6 Congenital anomalies 7 COPD 8 Lung cancer 9 Self-harm 10 Stomach cancer 11 Drowning 12 Diarrhoeal diseases 13 Neonatal encephalopathy 14 Interpersonal violence 15 Other neonatal 16 Tuberculosis 17 Liver cancer 18 Nature disaster 19 Colorectal cancer 20 Cardiomyopathy 21 Falls	1 Ischaemic heart disease 2 Cerebrovascular disease 3 Road injuries 4 Lung cancer 5 Lower respiratory infections 6 Self-harm 7 COPD 8 Congenital anomalies 9 Neonatal preterm birth 10 Interpersonal violence 11 Stomach cancer 12 Cardiomyopathy 13 Colorectal cancer 14 Alzheimer's disease 15 Liver cancer 16 Drowning 17 Diabetes 18 Chronic kidney disease 19 Alcohol use disorders 20 Tuberculosis 21 Breast cancer	13·2 6·9 17·0 -42·6 20·0 -19·6 -43·2 -56·7 11·3 -12·1 55·6 34·0 55·8 22·5 -35·0 32·8 25·1 59·9 3·3 32·3	-4·7 -10·0 -1·5 -51·7 1·0 -32·3 -52·2 -6·3 -26·0 31·0 12·8 31·1 3·1 -45·3 11·8 5·3 34·6 -13·0 11·4	-6·3 -19·0 -12·3 -13·1 -46·5 -8·2 -42·1 -36·3 -50·8 -11·2 -35·4 13·1 -1·7 5·0 -10·4 -40·7 -1·3 -4·2 16·4 -23·6 -4·1		1 Ischaemic heart disease 2 Cerebrovascular disease 3 Road injuries 4 Lung cancer 5 Lower respiratory infections 6 Self-harm 7 COPD 8 Alzheimer's disease 9 Congenital anomalies 10 Colorectal cancer 11 Stomach cancer 12 Liver cancer 13 Cardiomyopathy 14 Diabetes 15 Neonatal preterm birth 16 Interpersonal violence 17 Chronic kidney disease 18 Breast cancer 19 Hypertensive heart disease 20 Falls 21 HIV/AIDS	-16·3 -23·2 5·4 -20·3 -19·0 -14·3 34·2 -29·5 11·6 -11·3 14·5 -6·1 11·8 -34·1 -26·1 5·8 2·9 7·8 -6·4	-24·7 -30·9 -5·2 -28·3 -27·1 -22·9 20·8 -36·5 0·4 -20·1 3·1 -15·5 0·7 -40·7 -33·5 -4·8 -7·4 -30 -15·7 -8·6	-34-4 -30-1 -17-5 -34-2 -28-0 -33-4 -1-6 -31-1 -12-2 -29-9 -8-7 -22-6 -12-0 -34-1 -31-8 -14-8 -18-3 -16-1 -20-7 -10-8
48 Drug use disorders  B  1 Ischaemic heart disease 2 Cerebrovascular disease 3 Lower respiratory infections 4 Neonatal preterm birth 5 Road injuries 6 Congenital anomalies 7 COPD 8 Lung cancer 9 Self-harm 10 Stomach cancer 11 Drowning 12 Diarrhoeal diseases 13 Neonatal encephalopathy 14 Interpersonal violence 15 Other neonatal 16 Tuberculosis 17 Liver cancer 18 Nature disaster 19 Colorectal cancer 20 Cardiomyopathy 21 Falls 22 Chronic kidney disease	1 Ischaemic heart disease 2 Cerebrovascular disease 3 Road injuries 4 Lung cancer 5 Lower respiratory infections 6 Self-harm 7 COPD 8 Congenital anomalies 9 Neonatal preterm birth 10 Interpersonal violence 11 Stomach cancer 11 Cardiomyopathy 13 Colorectal cancer 14 Alzheimer's disease 15 Liver cancer 16 Drowning 17 Diabetes 18 Chronic kidney disease 19 Alcohol use disorders 20 Tuberculosis 21 Breast cancer	13·2 6·9 17·0 -42·6 20·0 -19·6 -43·2 -56·7 -12·1 55·6 34·0 55·8 22·5 -35·0 32·8 25·1 59·9 3·3 32·3 5·8	-4·7 -10·0 -1·5 -51·7 1·0 -32·3 -52·2 -63·5 -63 -26·0 31·0 12·8 31·1 -45·3 11·8 5·3 34·6 -13·0 11·4 -10·9	-6·3 -19·0 -12·3 -13·1 -46·5 -8·2 -42·1 -36·3 -50·8 -11·2 -35·4 13·1 -1·7 5·0 -10·4 -40·7 -13 -4·2 16·4 -23·6		1 Ischaemic heart disease 2 Cerebrovascular disease 3 Road injuries 4 Lung cancer 5 Lower respiratory infections 6 Self-harm 7 COPD 8 Alzheimer's disease 9 Congenital anomalies 10 Colorectal cancer 11 Stomach cancer 12 Liver cancer 13 Cardiomyopathy 14 Diabetes 15 Neonatal preterm birth 16 Interpersonal violence 17 Chronic kidney disease 18 Breast cancer 19 Hypertensive heart disease 20 Falls 21 HIV/AIDS	-16·3 -23·2 5·4 -20·3 -19·0 -14·3 34·2 -29·5 11·6 -11·3 14·5 -6·1 11·8 -34·1 -26·1 5·8 2·9 7·8 -6·4 1·6 -22·2	-24·7 -30·9 -5·2 -28·3 -27·1 -22·9 20·8 -36·5 0·4 -20·1 3·1 -15·5 0·7 -40·7 -33·5 -4·8 -7·4 -3·0 -15·7	-34·4 -30·1 -17·5 -34·2 -28·0 -33·4 -1·6 -31·1 -12·2 -29·9 -8·7 -22·6 -12·0 -34·1 -31·8 -18·3 -16·1 -20·7 -10·8
48 Drug use disorders  B  1 Ischaemic heart disease 2 Cerebrovascular disease 3 Lower respiratory infections 4 Neonatal preterm birth 5 Road injuries 6 Congenital anomalies 7 COPD 8 Lung cancer 9 Self-harm 10 Stomach cancer 11 Drowning 12 Diarrhoeal diseases 13 Neonatal encephalopathy 14 Interpersonal violence 15 Other neonatal 16 Tuberculosis 17 Liver cancer	1 Ischaemic heart disease 2 Cerebrovascular disease 3 Road injuries 4 Lung cancer 5 Lower respiratory infections 6 Self-harm 7 COPD 8 Congenital anomalies 9 Neonatal preterm birth 10 Interpersonal violence 11 Stomach cancer 12 Cardiomyopathy 13 Colorectal cancer 14 Alzheimer's disease 15 Liver cancer 16 Drowning 17 Diabetes 18 Chronic kidney disease 19 Alcohol use disorders 20 Tuberculosis 21 Breast cancer	13·2 6·9 17·0 -42·6 20·0 -19·6 -43·2 -56·7 11·3 -12·1 55·6 34·0 55·8 22·5 -35·0 32·8 25·1 59·9 3·3 32·3	-4·7 -10·0 -1·5 -51·7 1·0 -32·3 -52·2 -6·3 -26·0 31·0 12·8 31·1 3·1 -45·3 11·8 5·3 34·6 -13·0 11·4	-6·3 -19·0 -12·3 -13·1 -46·5 -8·2 -42·1 -36·3 -50·8 -11·2 -35·4 13·1 -1·7 5·0 -10·4 -40·7 -1·3 -4·2 16·4 -23·6 -4·1		1 Ischaemic heart disease 2 Cerebrovascular disease 3 Road injuries 4 Lung cancer 5 Lower respiratory infections 6 Self-harm 7 COPD 8 Alzheimer's disease 9 Congenital anomalies 10 Colorectal cancer 11 Stomach cancer 12 Liver cancer 13 Cardiomyopathy 14 Diabetes 15 Neonatal preterm birth 16 Interpersonal violence 17 Chronic kidney disease 18 Breast cancer 19 Hypertensive heart disease 20 Falls 21 HIV/AIDS	-16·3 -23·2 5·4 -20·3 -19·0 -14·3 34·2 -29·5 11·6 -11·3 14·5 -6·1 11·8 -34·1 -26·1 5·8 2·9 7·8 -6·4	-24·7 -30·9 -5·2 -28·3 -27·1 -22·9 20·8 -36·5 0·4 -20·1 3·1 -15·5 0·7 -40·7 -33·5 -4·8 -7·4 -30 -15·7 -8·6	-34·4 -30·1 -17·5 -34·2 -28·0 -33·4 -1·6 -31·1 -12·2 -29·9 -8·7 -22·6 -12·0 -34·1 -31·8 -14·8 -18·3 -16·1 -20·7 -10·8
48 Drug use disorders  B  1 Ischaemic heart disease 2 Cerebrovascular disease 3 Lower respiratory infections 4 Neonatal preterm birth 5 Road injuries 6 Congenital anomalies 7 COPD 8 Lung cancer 9 Self-harm 10 Stomach cancer 11 Drowning 12 Diarrhoeal diseases 13 Neonatal encephalopathy 14 Interpersonal violence 15 Other neonatal 16 Tuber culosis 17 Liver cancer 18 Nature disaster 19 Colorectal cancer 20 Cardiomyopathy 21 Falls 22 Chronic kidney disease 23 Diabetes	1 Ischaemic heart disease 2 Cerebrovascular disease 3 Road injuries 4 Lung cancer 5 Lower respiratory infections 6 Self-harm 7 COPD 8 Congenital anomalies 9 Neonatal preterm birth 10 Interpersonal violence 11 Stomach cancer 11 Cardiomyopathy 13 Colorectal cancer 14 Alzheimer's disease 15 Liver cancer 16 Drowning 17 Diabetes 18 Chronic kidney disease 19 Alcohol use disorders 20 Tuberculosis 21 Breast cancer	13·2 6·9 17·0 -42·6 20·0 -19·6 -43·2 -56·7 11·3 -12·1 55·6 34·0 55·8 22·5 -35·0 32·8 25·1 59·9 3·3 3·3 3·3 5·8 26·5	-4·7 -10·0 -1·5 -51·7 1·0 -32·3 -52·2 -63·5 -63 -26·0 31·0 12·8 31·1 3·1 -45·3 11·8 5·3 34·6 -13·0 11·4 -10·9 6·5	-6·3 -19·0 -12·3 -13·1 -46·5 -8·2 -42·1 -36·3 -50·8 -11·2 -35·4 13·1 -1·7 5·0 -10·4 -40·7 -1·3 -4·2 16·4 -23·6 -4·1 -15·2 -9·2		1 Ischaemic heart disease 2 Cerebrovascular disease 3 Road injuries 4 Lung cancer 5 Lower respiratory infections 6 Self-harm 7 COPD 8 Alzheimer's disease 9 Congenital anomalies 10 Colorectal cancer 11 Stomach cancer 12 Liver cancer 13 Cardiomyopathy 14 Diabetes 15 Neonatal preterm birth 16 Interpersonal violence 17 Chronic kidney disease 18 Breast cancer 19 Hypertensive heart disease 20 Falls 21 HIV/AIDS 22 Alcohol use disorders 23 Other neoplasms	-16·3 -23·2 5·4 -20·3 -19·0 -14·3 34·2 -29·5 11·6 -11·3 14·5 -6·1 11·8 -34·1 -26·1 5·8 2·9 7·8 -6·4 1·6 -22·2 9·8	-24·7 -30·9 -5·2 -28·3 -27·1 -22·9 20·8 -36·5 0·4 -20·1 3·1 -15·5 0.7 -40·7 -33·5 -4·8 -7·4 -3·0 -15·7 -8·6 -30·0 -1·1	-34·4 -30·1 -17·5 -34·2 -28·0 -33·4 -1·6 -31·1 -12·2 -29·9 -8·7 -22·6 -12·0 -34·1 -31·8 -14·8 -18·3 -16·1 -20·7 -10·8 -35·2 -7·4
48 Drug use disorders  B  1 Ischaemic heart disease 2 Cerebrovascular disease 3 Lower respiratory infections 4 Neonatal preterm birth 5 Road injuries 6 Congenital anomalies 7 COPD 8 Lung cancer 9 Self-harm 10 Stomach cancer 11 Drowning 12 Diarrhoeal diseases 13 Neonatal encephalopathy 14 Interpersonal violence 15 Other neonatal 16 Tuberculosis 17 Liver cancer 18 Nature disaster 19 Colorectal cancer 20 Cardiomyopathy 21 Falls 22 Chronic kidney disease 23 Diabetes 24 Alzheimer's disease	1 Ischaemic heart disease 2 Cerebrovascular disease 3 Road injuries 4 Lung cancer 5 Lower respiratory infections 6 Self-harm 7 COPD 8 Congenital anomalies 9 Neonatal preterm birth 10 Interpersonal violence 11 Stomach cancer 12 Cardiomyopathy 13 Colorectal cancer 14 Alzheimer's disease 15 Liver cancer 16 Drowning 17 Diabetes 18 Chronic kidney disease 19 Alcohol use disorders 20 Tuberculosis 21 Breast cancer 22 Falls 23 Hypertensive heart disease	13·2 6·9 17·0 -42·6 20·0 -19·6 -43·2 -56·7 11·3 -12·1 55·6 34·0 55·8 22·5 -35·0 32·8 22·5 -35·0 32·8 22·5 -35·1 59·9 3·3 32·3 56·5 187·1	-4·7 -10·0 -1·5 -51·7 1·0 -32·3 -52·2 -6·3 -6·3 -26·0 31·0 12·8 31·1 3·1 -45·3 11·8 5·3 34·6 -13·0 11·4 -10·9 6·5	-6·3 -19·0 -12·3 -13·1 -46·5 -8·2 -42·1 -36·3 -50·8 -11·2 -35·4 13·1 -1·7 5·0 -10·4 -40·7 -13 -4·2 16·4 -23·6 -4·1 -15·2 -9·2 126·8		1 Ischaemic heart disease 2 Cerebrovascular disease 3 Road injuries 4 Lung cancer 5 Lower respiratory infections 6 Self-harm 7 COPD 8 Alzheimer's disease 9 Congenital anomalies 10 Colorectal cancer 11 Stomach cancer 12 Liver cancer 13 Cardiomyopathy 14 Diabetes 15 Neonatal preterm birth 16 Interpersonal violence 17 Chronic kidney disease 18 Breast cancer 19 Hypertensive heart disease 20 Falls 21 HIV/AIDS 22 Alcohol use disorders 23 Other neoplasms 24 Drowning	-16·3 -23·2 5·4 -20·3 -19·0 -14·3 34·2 -29·5 11·6 -11·3 14·5 -6·1 11·8 -34·1 -26·1 5·8 2·9 7·8 -6·4 1·6 -22·2 9·8 -34·3	-24·7 -30·9 -5·2 -28·3 -27·1 -22·9 20·8 -36·5 0·4 -20·1 3·1 -15·5 0·7 -40·7 -33·5 -4·8 -7·4 -3·0 -15·7 -8·6 -30·0 -1·1 -40·9	-34·4 -30·1 -17·5 -34·2 -28·0 -33·4 -1·6 -31·1 -12·2 -29·9 -8·7 -22·6 -12·0 -34·1 -31·8 -14·8 -18·3 -16·1 -20·7 -10·8 -35·2 -7·4 -39·7
48 Drug use disorders  B  1 Ischaemic heart disease 2 Cerebrovascular disease 3 Lower respiratory infections 4 Neonatal preterm birth 5 Road injuries 6 Congenital anomalies 7 COPD 8 Lung cancer 9 Self-harm 10 Stomach cancer 11 Drowning 12 Diarrhoeal diseases 13 Neonatal encephalopathy 14 Interpersonal violence 15 Other neonatal 16 Tuberculosis 17 Liver cancer 18 Nature disaster 19 Colorectal cancer 20 Cardiomyopathy 21 Falls 22 Chronic kidney disease 23 Diabetes 24 Alzheimer's disease 25 Leukaemia	1 Ischaemic heart disease 2 Cerebrovascular disease 3 Road injuries 4 Lung cancer 5 Lower respiratory infections 6 Self-harm 7 COPD 8 Congenital anomalies 9 Neonatal preterm birth 10 Interpersonal violence 11 Stomach cancer 12 Cardiomyopathy 13 Colorectal cancer 14 Alzheimer's disease 15 Liver cancer 16 Drowning 17 Diabetes 18 Chronic kidney disease 19 Alcohol use disorders 20 Tuberculosis 21 Breast cancer 22 Falls 23 Hypertensive heart disease 24 HIV/AIDS 25 Neonatal encephalopathy	13·2 6·9 17·0 -42·6 20·0 -19·6 -43·2 -56·7 11·3 -12·1 55·6 34·0 52·5 -35·0 32·8 25·1 59·9 3·3 32·3 5·8 26·5 187·1 -46·7	-4·7 -10·0 -1·5 -51·7 1·0 -32·3 -52·2 -6·3 -26·0 31·0 12·8 31·1 3·1 -45·3 11·8 -53 34·6 -13·0 11·4 -10·9 6·5 144·7 -55·1	-6·3 -19·0 -12·3 -13·1 -46·5 -8·2 -42·1 -36·3 -50·8 -11·2 -35·4 13·1 -1·7 5·0 -10·4 -40·7 -13 -4·2 16·4 -23·6 -4·1 -15·2 -9·2 126·8 -39·3		1 Ischaemic heart disease 2 Cerebrovascular disease 3 Road injuries 4 Lung cancer 5 Lower respiratory infections 6 Self-harm 7 COPD 8 Alzheimer's disease 9 Congenital anomalies 10 Colorectal cancer 11 Stomach cancer 12 Liver cancer 13 Cardiomyopathy 14 Diabetes 15 Neonatal preterm birth 16 Interpersonal violence 17 Chronic kidney disease 18 Breast cancer 19 Hypertensive heart disease 20 Falls 21 HIV/AIDS 22 Alcohol use disorders 23 Other neoplasms 24 Drowning 25 Pancreatic cancer	-16·3 -23·2 5·4 -20·3 -19·0 -14·3 34·2 -29·5 11·6 -11·3 14·5 -6·1 5·8 2·9 7·8 -6·4 1·6 -22·2 9·8 -34·3 21·2	-24·7 -30·9 -5·2 -28·3 -27·1 -22·9 20·8 -36·5 0·4 -20·1 3·1 -15·5 -4·8 -7·4 -3·0 -15·7 -8·6 -30·0 -11 -40·9 9·1	-34·4 -30·1 -17·5 -34·2 -28·0 -33·4 -1-6 -31·1 -12·2 -29·9 -8·7 -22·6 -12·0 -34·1 -31·8 -14·8 -18·3 -16·1 -20·7 -10·8 -35·2 -7·4 -39·7 -5·1
48 Drug use disorders  B  1 Ischaemic heart disease 2 Cerebrovascular disease 3 Lower respiratory infections 4 Neonatal preterm birth 5 Road injuries 6 Congenital anomalies 7 COPD 8 Lung cancer 9 Self-harm 10 Stomach cancer 11 Drowning 12 Diarrhoeal diseases 13 Neonatal encephalopathy 14 Interpersonal violence 115 Other neonatal 16 Tuberculosis 17 Liver cancer 18 Nature disaster 19 Colorectal cancer 20 Cardiomyopathy 21 Falls 22 Chronic kidney disease 23 Diabetes 24 Alzheimer's disease 25 Leukaemia 26 Breast cancer	1 Ischaemic heart disease 2 Cerebrovascular disease 3 Road injuries 4 Lung cancer 5 Lower respiratory infections 6 Self-harm 7 COPD 8 Congenital anomalies 9 Neonatal preterm birth 10 Interpersonal violence 11 Stomach cancer 12 Cardiomyopathy 13 Colorectal cancer 14 Alzheimer's disease 15 Liver cancer 16 Drowning 17 Diabetes 18 Chronic kidney disease 19 Alcohol use disorders 20 Tuberculosis 21 Breast cancer 22 Falls 23 Hypertensive heart disease 24 HIV/AIDS 25 Neonatal encephalopathy 26 Leukaemia	13·2 6·9 17·0 -42·6 20·0 -19·6 -43·2 -56·7 11·3 -12·1 55·6 34·0 55·8 22·5 -35·0 32·8 25·1 59·9 33 32·3 5·8 26·5 187·1 -46·7 -5·4	-4·7 -10·0 -1·5 -51·7 1·0 -32·3 -52·2 -6·3 -26·0 31·0 12·8 31·1 3·1 -45·3 11·8 5·3 34·6 -13·0 11·4 -10·9 6·5 141·7 -55·1 -20·4	-6·3 -19·0 -12·3 -13·1 -46·5 -8·2 -42·1 -36·3 -50·8 -11·2 -35·4 13·1 -1·7 -5·0 -10·4 -40·7 -1·3 -4·2 16·4 -23·6 -4·1 -15·2 -9·2 126·8 -39·3 -19·4		1 Ischaemic heart disease 2 Cerebrovascular disease 3 Road injuries 4 Lung cancer 5 Lower respiratory infections 6 Self-harm 7 COPD 8 Alzheimer's disease 9 Congenital anomalies 10 Colorectal cancer 11 Stomach cancer 12 Liver cancer 13 Cardiomyopathy 14 Diabetes 15 Neonatal preterm birth 16 Interpersonal violence 17 Chronic kidney disease 18 Breast cancer 19 Hypertensive heart disease 20 Falls 21 HIV/AIDS 22 Alcohol use disorders 23 Other neoplasms 24 Drowning 25 Pancreatic cancer 26 Leukaemia	-16·3 -23·2 5·4 -20·3 -19·0 -14·3 34·2 -29·5 -11·6 -11·3 14·5 -6·1 11·8 -34·1 -26·1 5·8 2·9 7·8 -6·4 1·6 -22·2 9·8 -34·3 21·2 -5·0	-24·7 -30·9 -5·2 -28·3 -27·1 -22·9 20·8 -36·5 0·4 -20·1 3·1 -15·5 -4·8 -7·4 -3·0 -15·7 -8·6 -30·0 -1·1 -40·9 9·1 -14·5	-34·4 -30·1 -17·5 -34·2 -28·0 -33·4 -1·6 -31·1 -12·2 -29·9 -8·7 -22·6 -12·0 -34·1 -31·8 -14·8 -18·3 -16·1 -20·7 -10·8 -35·2 -7·4 -39·7 -5·1 -16·9
48 Drug use disorders  B  1 Ischaemic heart disease 2 Cerebrovascular disease 3 Lower respiratory infections 4 Neonatal preterm birth 5 Road injuries 6 Congenital anomalies 7 COPD 8 Lung cancer 9 Self-harm 10 Stomach cancer 11 Drowning 12 Diarrhoeal diseases 13 Neonatal encephalopathy 14 Interpersonal violence 15 Other neonatal 16 Tuberculosis 17 Liver cancer 18 Nature disaster 19 Colorectal cancer 20 Cardiomyopathy 21 Falls 22 Chronic kidney disease 23 Diabetes 24 Alzheimer's disease 25 Leukaemia 26 Breast cancer 27 Hypertensive heart disease	1 Ischaemic heart disease 2 Cerebrovascular disease 3 Road injuries 4 Lung cancer 5 Lower respiratory infections 6 Self-harm 7 COPD 8 Congenital anomalies 9 Neonatal preterm birth 10 Interpersonal violence 11 Stomach cancer 112 Cardiomyopathy 13 Colorectal cancer 14 Alzheimer's disease 15 Liver cancer 16 Drowning 17 Diabetes 18 Chronic kidney disease 19 Alcohol use disorders 20 Tuberculosis 21 Breast cancer 22 Falls 23 Hypertensive heart disease 24 HIV/AIDS 25 Neonatal encephalopathy 26 Leukaemia 27 Cirrhosis alcohol	13·2 6·9 17·0 -42·6 20·0 -19·6 -43·2 -56·7 11·3 -12·1 55·6 34·0 55·8 22·5 -35·0 32·8 25·1 59·9 3·3 32·3 5·8 26·5 187·1 -46·7 -5·4 67·2	-4·7 -10·0 -1·5 -51·7 1·0 -32·3 -52·2 -63·5 -63 -26·0 31·0 12·8 31·1 -45·3 11·8 5·3 34·6 -13·0 11·4 -10·9 6·5 14·1.7 -55·1 -20·4 40·7	-6·3 -19·0 -12·3 -13·1 -46·5 -8·2 -42·1 -36·3 -50·8 -11·2 -35·4 -13·1 -1·7 -5·0 -10·4 -40·7 -1·3 -4·2 -16·4 -23·6 -4·1 -15·2 -9·2 -9·2 -126·8 -39·3 -19·4 -18·5		1 Ischaemic heart disease 2 Cerebrovascular disease 3 Road injuries 4 Lung cancer 5 Lower respiratory infections 6 Self-harm 7 COPD 8 Alzheimer's disease 9 Congenital anomalies 10 Colorectal cancer 11 Stomach cancer 12 Liver cancer 13 Cardiomyopathy 14 Diabetes 15 Neonatal preterm birth 16 Interpersonal violence 17 Chronic kidney disease 18 Breast cancer 19 Hypertensive heart disease 20 Falls 21 HIV/AIDS 22 Alcohol use disorders 23 Other neoplasms 24 Drowning 25 Pancreatic cancer 26 Leukaemia 27 Other cardiovascular diseases	-16·3 -23·2 5·4 -20·3 -19·0 -14·3 34·2 -29·5 11·6 -11·3 14·5 -6·1 11·8 -34·1 -26·1 5·8 2·9 7·8 -6·4 1·6 -22·2 9·8 -34·3 -34·3 -2-5·0 2·8	-24·7 -30·9 -5·2 -28·3 -27·1 -22·9 20·8 -36·5 0·4 -20·1 3·1 -15·5 0·7 -40·7 -33·5 -4·8 -7·4 -3·0 -15·7 -8·6 -30·0 -1·1 -40·9 9·1 -14·5 -7·5	-34·4 -30·1 -17·5 -34·2 -28·0 -33·4 -1·6 -31·1 -12·2 -29·9 -8·7 -22·6 -12·0 -34·1 -31·8 -14·8 -18·3 -16·1 -20·7 -10·8 -35·2 -7·4 -39·7 -5·1 -16·9 -17·4
48 Drug use disorders  B  1 Ischaemic heart disease 2 Cerebrovascular disease 3 Lower respiratory infections 4 Neonatal preterm birth 5 Road injuries 6 Congenital anomalies 7 COPD 8 Lung cancer 9 Self-harm 10 Stomach cancer 11 Drowning 12 Diarrhoeal diseases 13 Neonatal encephalopathy 14 Interpersonal violence 15 Other neonatal 16 Tuberculosis 17 Liver cancer 18 Nature disaster 19 Colorectal cancer 20 Cardiomyopathy 21 Falls 22 Chronic kidney disease 23 Diabetes 24 Alzheimer's disease 25 Leukaemia 26 Breast cancer 27 Hypertensive heart disease 28 Alcohol use disorders	1 Ischaemic heart disease 2 Cerebrovascular disease 3 Road injuries 4 Lung cancer 5 Lower respiratory infections 6 Self-harm 7 COPD 8 Congenital anomalies 9 Neonatal preterm birth 10 Interpersonal violence 11 Stomach cancer 12 Cardiomyopathy 13 Colorectal cancer 14 Alzheimer's disease 15 Liver cancer 16 Drowning 17 Diabetes 18 Chronic kidney disease 19 Alcohol use disorders 20 Tuberculosis 21 Breast cancer 22 Falls 23 Hypertensive heart disease 24 HIV/AIDS 25 Neonatal encephalopathy 26 Leukaemia 27 Cirrhosis alcohol 28 Other cardiovascular diseases	13·2 6·9 17·0 -42·6 20·0 -19·6 -43·2 -56·7 11·3 -12·1 55·6 34·0 55·8 22·5 -35·0 32·8 22·5 -35·0 32·8 22·5 -35·0 46·7 -46·7 -5-4 -67·2 4·8	-4·7 -10·0 -1·5 -51·7 1·0 -32·3 -52·2 -6·3 -6·3 -26·0 31·0 12·8 31·1 3·1 -45·3 11·8 -13·0 11·4 -10·9 6·5 141·7 -55·1 -20·4 40·7 -11·8	-6·3 -19·0 -12·3 -13·1 -46·5 -8·2 -42·1 -36·3 -50·8 -11·2 -35·4 -11·7 -5·0 -10·4 -40·7 -1·3 -4·2 -16·4 -23·6 -4·1 -15·2 -9·2 -126·8 -39·3 -19·4 -18·5 -19·1		1 Ischaemic heart disease 2 Cerebrovascular disease 3 Road injuries 4 Lung cancer 5 Lower respiratory infections 6 Self-harm 7 COPD 8 Alzheimer's disease 9 Congenital anomalies 10 Colorectal cancer 11 Stomach cancer 11 Stomach cancer 12 Liver cancer 13 Cardiomyopathy 14 Diabetes 15 Neonatal preterm birth 16 Interpersonal violence 17 Chronic kidney disease 18 Breast cancer 19 Hypertensive heart disease 20 Falls 21 HIV/AIDS 22 Alcohol use disorders 23 Other neoplasms 24 Drowning 25 Pancreatic cancer 26 Leukaemia 27 Other cardiovascular diseases 28 Cirrhosis alcohol	-16·3 -23·2 5·4 -20·3 -19·0 -14·3 34·2 -29·5 11·6 -11·3 14·5 -6·1 11·8 -34·1 -26·1 5·8 2·9 7·8 -6·4 1·6 -22·2 9·8 -34·3 21·2 -5·0 2·8 -5·6	-24·7 -30·9 -5·2 -28·3 -27·1 -22·9 20·8 -36·5 0·4 -20·1 3·1 -15·5 0·7 -40·7 -33·5 -4·8 -7·4 -3·0 -15·7 -8·6 -30·0 -1·1 -40·9 -9·1 -14·5 -7·5 -15·0	-34.4 -30.1 -17.5 -34.2 -28.0 -33.4 -1.6 -31.1 -12.2 -29.9 -8.7 -22.6 -12.0 -34.1 -31.8 -14.8 -18.3 -16.1 -20.7 -10.8 -35.2 -7.4 -39.7 -5:1 -16.9
48 Drug use disorders  B  1 Ischaemic heart disease 2 Cerebrovascular disease 3 Lower respiratory infections 4 Neonatal preterm birth 5 Road injuries 6 Congenital anomalies 7 COPD 8 Lung cancer 9 Self-harm 10 Stomach cancer 11 Drowning 12 Diarrhoeal diseases 13 Neonatal encephalopathy 14 Interpersonal violence 15 Other neonatal 16 Tuberculosis 17 Liver cancer 18 Nature disaster 19 Colorectal cancer 20 Cardiomyopathy 21 Falls 22 Chronic kidney disease 23 Diabetes 24 Alzheimer's disease 25 Leukaemia 26 Breast cancer 27 Hypertensive heart disease	1 Ischaemic heart disease 2 Cerebrovascular disease 3 Road injuries 4 Lung cancer 5 Lower respiratory infections 6 Self-harm 7 COPD 8 Congenital anomalies 9 Neonatal preterm birth 10 Interpersonal violence 11 Stomach cancer 112 Cardiomyopathy 13 Colorectal cancer 14 Alzheimer's disease 15 Liver cancer 16 Drowning 17 Diabetes 18 Chronic kidney disease 19 Alcohol use disorders 20 Tuberculosis 21 Breast cancer 22 Falls 23 Hypertensive heart disease 24 HIV/AIDS 25 Neonatal encephalopathy 26 Leukaemia 27 Cirrhosis alcohol	13·2 6·9 17·0 -42·6 20·0 -19·6 -43·2 -56·7 11·3 -12·1 55·6 34·0 55·8 22·5 -35·0 32·8 25·1 59·9 3·3 32·3 5·8 26·5 187·1 -46·7 -5·4 67·2	-4·7 -10·0 -1·5 -51·7 1·0 -32·3 -52·2 -63·5 -63 -26·0 31·0 12·8 31·1 -45·3 11·8 5·3 34·6 -13·0 11·4 -10·9 6·5 14·1.7 -55·1 -20·4 40·7	-6·3 -19·0 -12·3 -13·1 -46·5 -8·2 -42·1 -36·3 -50·8 -11·2 -35·4 -13·1 -1·7 -5·0 -10·4 -40·7 -1·3 -4·2 -16·4 -23·6 -4·1 -15·2 -9·2 -9·2 -126·8 -39·3 -19·4 -18·5		1 Ischaemic heart disease 2 Cerebrovascular disease 3 Road injuries 4 Lung cancer 5 Lower respiratory infections 6 Self-harm 7 COPD 8 Alzheimer's disease 9 Congenital anomalies 10 Colorectal cancer 11 Stomach cancer 12 Liver cancer 13 Cardiomyopathy 14 Diabetes 15 Neonatal preterm birth 16 Interpersonal violence 17 Chronic kidney disease 18 Breast cancer 19 Hypertensive heart disease 20 Falls 21 HIV/AIDS 22 Alcohol use disorders 23 Other neoplasms 24 Drowning 25 Pancreatic cancer 26 Leukaemia 27 Other cardiovascular diseases	-16·3 -23·2 5·4 -20·3 -19·0 -14·3 34·2 -29·5 11·6 -11·3 14·5 -6·1 11·8 -34·1 -26·1 5·8 2·9 7·8 -6·4 1·6 -22·2 9·8 -34·3 -34·3 -2-5·0 2·8	-24·7 -30·9 -5·2 -28·3 -27·1 -22·9 20·8 -36·5 0·4 -20·1 3·1 -15·5 0·7 -40·7 -33·5 -4·8 -7·4 -3·0 -15·7 -8·6 -30·0 -1·1 -40·9 9·1 -14·5 -7·5	-34·4 -30·1 -17·5 -34·2 -28·0 -33·4 -1·6 -31·1 -12·2 -29·9 -8·7 -22·6 -12·0 -34·1 -31·8 -14·8 -18·3 -16·1 -20·7 -10·8 -35·2 -7·4 -39·7 -5·1 -16·9 -17·4
48 Drug use disorders  B  1 Ischaemic heart disease 2 Cerebrovascular disease 3 Lower respiratory infections 4 Neonatal preterm birth 5 Road injuries 6 Congenital anomalies 7 COPD 8 Lung cancer 9 Self-harm 10 Stomach cancer 11 Drowning 12 Diarrhoeal diseases 13 Neonatal encephalopathy 14 Interpersonal violence 15 Other neonatal 16 Tuberculosis 17 Liver cancer 18 Nature disaster 19 Colorectal cancer 20 Cardiomyopathy 21 Falls 22 Chronic kidney disease 23 Diabetes 24 Alzheimer's disease 25 Leukaemia 26 Breast cancer 27 Hypertensive heart disease 28 Alcohol use disorders 29 Other cardiovascular diseases	1 Ischaemic heart disease 2 Cerebrovascular disease 3 Road injuries 4 Lung cancer 5 Lower respiratory infections 6 Self-harm 7 COPD 8 Congenital anomalies 9 Neonatal preterm birth 10 Interpersonal violence 11 Stomach cancer 12 Cardiomyopathy 13 Colorectal cancer 14 Alzheimer's disease 15 Liver cancer 16 Drowning 17 Diabetes 18 Chronic kidney disease 19 Alcohol use disorders 20 Tuberculosis 21 Breast cancer 22 Falls 23 Hypertensive heart disease 24 HIV/AIDS 25 Neonatal encephalopathy 26 Leukaemia 27 Cirrhosis alcohol 28 Other cardiovascular diseases 29 Other neoplasms	13·2 6·9 17·0 -42·6 20·0 -19·6 -43·2 -56·7 11·3 -12·1 55·6 34·0 55·8 22·5 -35·0 32·8 22·5 -35·0 32·8 25·1 59·9 3·3 24·3 5·8 26·5 187·1 -46·7 -5·4 67·2 4·8 17·8	-4·7 -10·0 -1·5 -51·7 1·0 -32·3 -52·2 -6·3 -26·0 31·0 12·8 31·1 3·1 -45·3 11·8 -45·3 11·4 -10·9 -6·5 141·7 -55·1 -20·4 40·7 -11·8 -0·8	-6·3 -19·0 -12·3 -13·1 -46·5 -8·2 -42·1 -36·3 -50·8 -11·2 -35·4 13·1 -1·7 5·0 -10·4 -40·7 -1·3 -4·2 16·4 -23·6 -4·1 -15·2 -9·2 126·8 -39·3 -19·4 18·5 -19·1 -6·4		1 Ischaemic heart disease 2 Cerebrovascular disease 3 Road injuries 4 Lung cancer 5 Lower respiratory infections 6 Self-harm 7 COPD 8 Alzheimer's disease 9 Congenital anomalies 10 Colorectal cancer 11 Stomach cancer 12 Liver cancer 13 Cardiomyopathy 14 Diabetes 15 Neonatal preterm birth 16 Interpersonal violence 17 Chronic kidney disease 18 Breast cancer 19 Hypertensive heart disease 20 Falls 21 HIV/AIDS 22 Alcohol use disorders 23 Other neoplasms 24 Drowning 25 Pancreatic cancer 26 Leukaemia 27 Other cardiovascular diseases 28 Cirrhosis alcohol 29 Oesophageal cancer	-16·3 -23·2 5·4 -20·3 -19·0 -14·3 34·2 -29·5 11·6 -11·3 14·5 -6·1 11·8 -34·1 -26·1 5·8 2·9 7·8 -6·4 1·6 -22·2 9·8 -34·3 21·2 -5·0 2·8 -5·6 -1·3	-24·7 -30·9 -5·2 -28·3 -27·1 -22·9 20·8 -36·5 0·4 -20·1 3·1 -15·5 0·7 -40·7 -33·5 -4·8 -7·4 -3·0 -15·7 -8·6 -30·0 -1·1 -40·9 9·1 -14·5 -15·0 -11·2	-34·4 -30·1 -17·5 -34·2 -28·0 -33·4 -1.6 -31·1 -12·2 -29·9 -8·7 -22·6 -12·0 -34·1 -31·8 -14·8 -14·8 -14·8 -35·2 -7·4 -39·7 -5·1 -16·9 -17·4 -23·9 -23·4
48 Drug use disorders  B  1 Ischaemic heart disease 2 Cerebrovascular disease 3 Lower respiratory infections 4 Neonatal preterm birth 5 Road injuries 6 Congenital anomalies 7 COPD 8 Lung cancer 9 Self-harm 10 Stomach cancer 11 Drowning 12 Diarrhoeal diseases 13 Neonatal encephalopathy 14 Interpersonal violence 15 Other neonatal 16 Tuberculosis 17 Liver cancer 18 Nature disaster 19 Colorectal cancer 20 Cardiomyopathy 21 Falls 22 Chronic kidney disease 23 Diabetes 24 Alzheimer's disease 25 Leukaemia 26 Breast cancer 27 Hypertensive heart disease 28 Alcohol use disorders 29 Other cardiovascular diseases 30 Meningitis	1 Ischaemic heart disease 2 Cerebrovascular disease 3 Road injuries 4 Lung cancer 5 Lower respiratory infections 6 Self-harm 7 COPD 8 Congenital anomalies 9 Neonatal preterm birth 10 Interpersonal violence 11 Stomach cancer 12 Cardiomyopathy 13 Colorectal cancer 14 Alzheimer's disease 15 Liver cancer 16 Drowning 17 Diabetes 18 Chronic kidney disease 19 Alcohol use disorders 20 Tuberculosis 21 Breast cancer 22 Falls 23 Hypertensive heart disease 24 HIV/AIDS 25 Neonatal encephalopathy 26 Leukaemia 27 Cirrhosis alcohol 28 Other cardiovascular diseases 29 Other neoplasms 30 Drug use disorders	13·2 6·9 17·0 -42·6 20·0 -19·6 -43·2 -56·7 11·3 -12·1 55·6 34·0 55·8 22·5 -35·0 32·8 22·5 -35·0 32·8 22·5 -35·0 46·7 -46·7 -5-4 -67·2 4·8	-4·7 -10·0 -1·5 -51·7 1·0 -32·3 -52·2 -6·3 -6·3 -26·0 31·0 12·8 31·1 3·1 -45·3 11·8 -13·0 11·4 -10·9 6·5 141·7 -55·1 -20·4 40·7 -11·8	-6·3 -19·0 -12·3 -13·1 -46·5 -8·2 -42·1 -36·3 -50·8 -11·2 -35·4 -11·7 -5·0 -10·4 -40·7 -1·3 -4·2 -16·4 -23·6 -4·1 -15·2 -9·2 -126·8 -39·3 -19·4 -18·5 -19·1		1 Ischaemic heart disease 2 Cerebrovascular disease 3 Road injuries 4 Lung cancer 5 Lower respiratory infections 6 Self-harm 7 COPD 8 Alzheimer's disease 9 Congenital anomalies 10 Colorectal cancer 11 Stomach cancer 12 Liver cancer 13 Cardiomyopathy 14 Diabetes 15 Neonatal preterm birth 16 Interpersonal violence 17 Chronic kidney disease 18 Breast cancer 19 Hypertensive heart disease 20 Falls 21 HIV/AIDS 22 Alcohol use disorders 23 Other neoplasms 24 Drowning 25 Pancreatic cancer 26 Leukaemia 27 Other cardiovascular diseases 28 Cirrhosis alcohol 29 Oesophageal cancer 30 Brain cancer	-16·3 -23·2 5·4 -20·3 -19·0 -14·3 34·2 -29·5 11·6 -11·3 14·5 -6·1 11·8 -34·1 -26·1 5·8 2·9 7·8 -6·4 1·6 -22·2 9·8 -34·3 21·2 -5·0 2·8 -5·6	-24·7 -30·9 -5·2 -28·3 -27·1 -22·9 20·8 -36·5 0·4 -20·1 3·1 -15·5 0·7 -40·7 -33·5 -4·8 -7·4 -3·0 -15·7 -8·6 -30·0 -1·1 -40·9 -9·1 -14·5 -7·5 -15·0	-34·4 -30·1 -17·5 -34·2 -28·0 -33·4 -1·6 -31·1 -12·2 -29·9 -8·7 -22·6 -12·0 -34·1 -31·8 -14·8 -14·8 -18·3 -16·1 -20·7 -10·8 -35·2 -7·4 -39·7 -5·1 -16·9 -17·4 -23·9
48 Drug use disorders  B  1 Ischaemic heart disease 2 Cerebrovascular disease 3 Lower respiratory infections 4 Neonatal preterm birth 5 Road injuries 6 Congenital anomalies 7 COPD 8 Lung cancer 9 Self-harm 10 Stomach cancer 11 Drowning 12 Diarrhoeal diseases 13 Neonatal encephalopathy 14 Interpersonal violence 15 Other neonatal 16 Tuberculosis 17 Liver cancer 18 Nature disaster 19 Colorectal cancer 20 Cardiomyopathy 21 Falls 22 Chronic kidney disease 23 Diabetes 24 Alzheimer's disease 25 Leukaemia 26 Breast cancer 27 Hypertensive heart disease 28 Alcohol use disorders 29 Other cardiovascular diseases 29 Other cardiovascular diseases 29 Other cardiovascular diseases 30 Meningitis 31 Other neoplasms	1 Ischaemic heart disease 2 Cerebrovascular disease 3 Road injuries 4 Lung cancer 5 Lower respiratory infections 6 Self-harm 7 COPD 8 Congenital anomalies 9 Neonatal preterm birth 10 Interpersonal violence 11 Stomach cancer 12 Cardiomyopathy 13 Colorectal cancer 14 Alzheimer's disease 15 Liver cancer 16 Drowning 17 Diabetes 18 Chronic kidney disease 19 Alcohol use disorders 20 Tuberculosis 21 Breast cancer 22 Falls 23 Hypertensive heart disease 24 HIV/AIDS 15 Neonatal encephalopathy 26 Leukaemia 27 Cirrhosis alcohol 28 Other cardiovascular diseases 29 Other neoplasms 30 Drug use disorders	13·2 6·9 17·0 -42·6 20·0 -19·6 -43·2 -56·7 11·3 -12·1 55·6 34·0 55·8 22·5 -35·0 32·8 22·5 -35·0 32·8 25·1 59·9 3·3 24·3 5·8 26·5 187·1 -46·7 -5·4 67·2 4·8 17·8	-4·7 -10·0 -1·5 -51·7 1·0 -32·3 -52·2 -6·3 -26·0 31·0 12·8 31·1 3·1 -45·3 11·8 -45·3 11·4 -10·9 -6·5 141·7 -55·1 -20·4 40·7 -11·8 -0·8	-6·3 -19·0 -12·3 -13·1 -46·5 -8·2 -42·1 -36·3 -50·8 -11·2 -35·4 13·1 -1·7 5·0 -10·4 -40·7 -1·3 -4·2 16·4 -23·6 -4·1 -15·2 -9·2 126·8 -39·3 -19·4 18·5 -19·1 -6·4		1 Ischaemic heart disease 2 Cerebrovascular disease 3 Road injuries 4 Lung cancer 5 Lower respiratory infections 6 Self-harm 7 COPD 8 Alzheimer's disease 9 Congenital anomalies 10 Colorectal cancer 11 Stomach cancer 12 Liver cancer 13 Cardiomyopathy 14 Diabetes 15 Neonatal preterm birth 16 Interpersonal violence 17 Chronic kidney disease 18 Breast cancer 19 Hypertensive heart disease 20 Falls 21 HIV/AIDS 22 Alcohol use disorders 23 Other neoplasms 24 Drowning 25 Pancreatic cancer 26 Leukaemia 27 Other cardiovascular diseases 28 Cirrhosis alcohol 29 Oesophageal cancer 30 Brain cancer	-16·3 -23·2 5·4 -20·3 -19·0 -14·3 34·2 -29·5 11·6 -11·3 14·5 -6·1 11·8 -34·1 -26·1 5·8 2·9 7·8 -6·4 1·6 -22·2 9·8 -34·3 21·2 -5·0 2·8 -5·6 -1·3	-24·7 -30·9 -5·2 -28·3 -27·1 -22·9 20·8 -36·5 0·4 -20·1 3·1 -15·5 0·7 -40·7 -33·5 -4·8 -7·4 -3·0 -15·7 -8·6 -30·0 -1·1 -40·9 9·1 -14·5 -15·0 -11·2	-34·4 -30·1 -17·5 -34·2 -28·0 -33·4 -1-6 -31·1 -12·2 -29·9 -8·7 -22·6 -12·0 -34·1 -31·8 -14·8 -14·8 -18·3 -16·1 -20·7 -10·8 -35·2 -7·4 -39·7 -5·1 -16·9 -17·4 -23·9 -23·4
48 Drug use disorders  B  1 Ischaemic heart disease 2 Cerebrovascular disease 3 Lower respiratory infections 4 Neonatal preterm birth 5 Road injuries 6 Congenital anomalies 7 COPD 8 Lung cancer 9 Self-harm 10 Stomach cancer 11 Drowning 12 Diarrhoeal diseases 13 Neonatal encephalopathy 14 Interpersonal violence 15 Other neonatal 16 Tuberculosis 17 Liver cancer 19 Colorectal cancer 20 Cardiomyopathy 21 Falls 22 Chronic kidney disease 23 Diabetes 24 Alzheimer's disease 23 Diabetes 24 Alzheimer's disease 25 Leukaemia 26 Breast cancer 27 Hypertensive heart disease 28 Alcohol use disorders 29 Other cardiovascular diseases 30 Meningitis 31 Other neoplasms 34 Oesophageal cancer	1 Ischaemic heart disease 2 Cerebrovascular disease 3 Road injuries 4 Lung cancer 5 Lower respiratory infections 6 Self-harm 7 COPD 8 Congenital anomalies 9 Neonatal preterm birth 10 Interpersonal violence 11 Stomach cancer 12 Cardiomyopathy 13 Colorectal cancer 14 Alzheimer's disease 15 Liver cancer 16 Drowning 17 Diabetes 18 Chronic kidney disease 19 Alcohol use disorders 20 Tuberculosis 21 Breast cancer 22 Falls 23 Hypertensive heart disease 24 HIV/AIDS 25 Neonatal encephalopathy 26 Leukaemia 27 Cirrhosis alcohol 28 Other neoplasms 30 Drug use disorders 31 Other neopnatal disorders	13·2 6·9 17·0 -42·6 20·0 -19·6 -43·2 -56·7 11·3 -12·1 55·6 34·0 55·8 22·5 -35·0 32·8 22·5 -35·0 32·8 25·1 59·9 3·3 32·3 5·8 26·5 187·1 -46·7 -5·4 67·2 4·8 17·8	-4·7 -10·0 -1·5 -51·7 1·0 -32·3 -52·2 -6·3 -26·0 31·0 12·8 31·1 3·1 -45·3 11·8 -45·3 11·4 -10·9 -6·5 141·7 -55·1 -20·4 40·7 -11·8 -0·8	-6·3 -19·0 -12·3 -13·1 -46·5 -8·2 -42·1 -36·3 -50·8 -11·2 -35·4 13·1 -1·7 5·0 -10·4 -40·7 -1·3 -4·2 16·4 -23·6 -4·1 -15·2 -9·2 126·8 -39·3 -19·4 18·5 -19·1 -6·4		1 Ischaemic heart disease 2 Cerebrovascular disease 3 Road injuries 4 Lung cancer 5 Lower respiratory infections 6 Self-harm 7 COPD 8 Alzheimer's disease 9 Congenital anomalies 10 Colorectal cancer 11 Stomach cancer 12 Liver cancer 13 Cardiomyopathy 14 Diabetes 15 Neonatal preterm birth 16 Interpersonal violence 17 Chronic kidney disease 18 Breast cancer 19 Hypertensive heart disease 20 Falls 21 HIV/AIDS 22 Alcohol use disorders 23 Other neoplasms 24 Drowning 25 Pancreatic cancer 26 Leukaemia 27 Other cardiovascular diseases 28 Cirrhosis alcohol 29 Oesophageal cancer 31 Drug use disorders 32 Tuberculosis	-16·3 -23·2 5·4 -20·3 -19·0 -14·3 34·2 -29·5 11·6 -11·3 14·5 -6·1 11·8 -34·1 -26·1 5·8 2·9 7·8 -6·4 1·6 -22·2 9·8 -34·3 21·2 -5·0 2·8 -5·6 -1·3	-24·7 -30·9 -5·2 -28·3 -27·1 -22·9 20·8 -36·5 0·4 -20·1 3·1 -15·5 0·7 -40·7 -33·5 -4·8 -7·4 -3·0 -15·7 -8·6 -30·0 -1·1 -40·9 9·1 -14·5 -15·0 -11·2	-34·4 -30·1 -17·5 -34·2 -28·0 -33·4 -1-6 -31·1 -12·2 -29·9 -8·7 -22·6 -12·0 -34·1 -31·8 -14·8 -18·3 -16·1 -20·7 -10·8 -35·2 -7·4 -39·7 -5·1 -16·9 -17·4 -23·9 -23·4
48 Drug use disorders  B  1 Ischaemic heart disease 2 Cerebrovascular disease 3 Lower respiratory infections 4 Neonatal preterm birth 5 Road injuries 6 Congenital anomalies 7 COPD 8 Lung cancer 9 Self-harm 10 Stomach cancer 11 Drowning 12 Diarrhoeal diseases 13 Neonatal encephalopathy 14 Interpersonal violence 15 Other neonatal 16 Tuberculosis 17 Liver cancer 19 Colorectal cancer 20 Cardiomyopathy 21 Falls 22 Chronic kidney disease 23 Diabetes 24 Alzheimer's disease 23 Diabetes 24 Alzheimer's disease 25 Leukaemia 26 Breast cancer 27 Hypertensive heart disease 28 Alcohol use disorders 29 Other cardiovascular diseases 30 Meningitis 31 Other neoplasms 34 Oesophageal cancer	1 Ischaemic heart disease 2 Cerebrovascular disease 3 Road injuries 4 Lung cancer 5 Lower respiratory infections 6 Self-harm 7 COPD 8 Congenital anomalies 9 Neonatal preterm birth 10 Interpersonal violence 11 Stomach cancer 12 Cardiomyopathy 13 Colorectal cancer 14 Alzheimer's disease 15 Liver cancer 16 Drowning 17 Diabetes 18 Chronic kidney disease 19 Alcohol use disorders 20 Tuberculosis 21 Breast cancer 22 Falls 23 Hypertensive heart disease 24 HIV/AIDS 15 Neonatal encephalopathy 26 Leukaemia 27 Cirrhosis alcohol 28 Other cardiovascular diseases 29 Other neoplasms 30 Drug use disorders	13·2 6·9 17·0 -42·6 20·0 -19·6 -43·2 -56·7 11·3 -12·1 55·6 34·0 55·8 22·5 -35·0 32·8 22·5 -35·0 32·8 25·1 59·9 3·3 32·3 5·8 26·5 187·1 -46·7 -5·4 67·2 4·8 17·8	-4·7 -10·0 -1·5 -51·7 1·0 -32·3 -52·2 -6·3 -26·0 31·0 12·8 31·1 3·1 -45·3 11·8 -45·3 11·4 -10·9 -6·5 141·7 -55·1 -20·4 40·7 -11·8 -0·8	-6·3 -19·0 -12·3 -13·1 -46·5 -8·2 -42·1 -36·3 -50·8 -11·2 -35·4 13·1 -1·7 5·0 -10·4 -40·7 -1·3 -4·2 16·4 -23·6 -4·1 -15·2 -9·2 126·8 -39·3 -19·4 18·5 -19·1 -6·4		1 Ischaemic heart disease 2 Cerebrovascular disease 3 Road injuries 4 Lung cancer 5 Lower respiratory infections 6 Self-harm 7 COPD 8 Alzheimer's disease 9 Congenital anomalies 10 Colorectal cancer 11 Stomach cancer 12 Liver cancer 13 Cardiomyopathy 14 Diabetes 15 Neonatal preterm birth 16 Interpersonal violence 17 Chronic kidney disease 18 Breast cancer 19 Hypertensive heart disease 20 Falls 21 HIV/AIDS 22 Alcohol use disorders 23 Other neoplasms 24 Drowning 25 Pancreatic cancer 26 Leukaemia 27 Other cardiovascular diseases 28 Cirrhosis alcohol 29 Oesophageal cancer 30 Brain cancer	-16·3 -23·2 5·4 -20·3 -19·0 -14·3 34·2 -29·5 11·6 -11·3 14·5 -6·1 11·8 -34·1 -26·1 5·8 2·9 7·8 -6·4 1·6 -22·2 9·8 -34·3 21·2 -5·0 2·8 -5·6 -1·3	-24·7 -30·9 -5·2 -28·3 -27·1 -22·9 20·8 -36·5 0·4 -20·1 3·1 -15·5 0·7 -40·7 -33·5 -4·8 -7·4 -3·0 -15·7 -8·6 -30·0 -1·1 -40·9 9·1 -14·5 -15·0 -11·2	-34·4 -30·1 -17·5 -34·2 -28·0 -33·4 -1-6 -31·1 -12·2 -29·9 -8·7 -22·6 -12·0 -34·1 -31·8 -14·8 -18·3 -16·1 -20·7 -10·8 -35·2 -7·4 -39·7 -5·1 -16·9 -17·4 -23·9 -23·4
48 Drug use disorders  B  1 Ischaemic heart disease 2 Cerebrovascular disease 3 Lower respiratory infections 4 Neonatal preterm birth 5 Road injuries 6 Congenital anomalies 7 COPD 8 Lung cancer 9 Self-harm 10 Stomach cancer 11 Drowning 12 Diarrhoeal diseases 13 Neonatal encephalopathy 14 Interpersonal violence 15 Other neonatal 16 Tuberculosis 17 Liver cancer 18 Nature disaster 19 Colorectal cancer 20 Cardiomyopathy 21 Falls 22 Chronic kidney disease 23 Diabetes 24 Alzheimer's disease 25 Leukaemia 26 Breast cancer 27 Hypertensive heart disease 28 Alcohol use disorders 29 Other cardiovascular diseases 29 Other cardiovascular diseases 29 Other cardiovascular diseases 30 Meningitis 31 Other neoplasms	1 Ischaemic heart disease 2 Cerebrovascular disease 3 Road injuries 4 Lung cancer 5 Lower respiratory infections 6 Self-harm 7 COPD 8 Congenital anomalies 9 Neonatal preterm birth 10 Interpersonal violence 11 Stomach cancer 12 Cardiomyopathy 13 Colorectal cancer 14 Alzheimer's disease 15 Liver cancer 16 Drowning 17 Diabetes 18 Chronic kidney disease 19 Alcohol use disorders 20 Tuberculosis 21 Breast cancer 22 Falls 23 Hypertensive heart disease 24 HIV/AIDS 25 Neonatal encephalopathy 26 Leukaemia 27 Cirrhosis alcohol 28 Other neoplasms 30 Drug use disorders 31 Other neopnatal disorders	13·2 6·9 17·0 -42·6 20·0 -19·6 -43·2 -56·7 11·3 -12·1 55·6 34·0 55·8 22·5 -35·0 32·8 22·5 -35·0 32·8 25·1 59·9 3·3 32·3 5·8 26·5 187·1 -46·7 -5·4 67·2 4·8 17·8	-4·7 -10·0 -1·5 -51·7 1·0 -32·3 -52·2 -6·3 -26·0 31·0 12·8 31·1 3·1 -45·3 11·8 -45·3 11·4 -10·9 -6·5 141·7 -55·1 -20·4 40·7 -11·8 -0·8	-6·3 -19·0 -12·3 -13·1 -46·5 -8·2 -42·1 -36·3 -50·8 -11·2 -35·4 13·1 -1·7 5·0 -10·4 -40·7 -1·3 -4·2 16·4 -23·6 -4·1 -15·2 -9·2 126·8 -39·3 -19·4 18·5 -19·1 -6·4		1 Ischaemic heart disease 2 Cerebrovascular disease 3 Road injuries 4 Lung cancer 5 Lower respiratory infections 6 Self-harm 7 COPD 8 Alzheimer's disease 9 Congenital anomalies 10 Colorectal cancer 11 Stomach cancer 12 Liver cancer 13 Cardiomyopathy 14 Diabetes 15 Neonatal preterm birth 16 Interpersonal violence 17 Chronic kidney disease 18 Breast cancer 19 Hypertensive heart disease 20 Falls 21 HIV/AIDS 22 Alcohol use disorders 23 Other neoplasms 24 Drowning 25 Pancreatic cancer 26 Leukaemia 27 Other cardiovascular diseases 28 Cirrhosis alcohol 29 Oesophageal cancer 31 Drug use disorders 32 Tuberculosis	-16·3 -23·2 5·4 -20·3 -19·0 -14·3 34·2 -29·5 11·6 -11·3 14·5 -6·1 11·8 -34·1 -26·1 5·8 2·9 7·8 -6·4 1·6 -22·2 9·8 -34·3 21·2 -5·0 2·8 -5·6 -1·3	-24·7 -30·9 -5·2 -28·3 -27·1 -22·9 20·8 -36·5 0·4 -20·1 3·1 -15·5 0·7 -40·7 -33·5 -4·8 -7·4 -3·0 -15·7 -8·6 -30·0 -1·1 -40·9 9·1 -14·5 -7·5 -15·0 -11·2 -0·1	-34·4 -30·1 -17·5 -34·2 -28·0 -33·4 -1-6 -31·1 -12·2 -29·9 -8·7 -22·6 -12·0 -34·1 -31·8 -14·8 -14·8 -18·3 -16·1 -20·7 -10·8 -35·2 -7·4 -39·7 -5·1 -16·9 -17·4 -23·9 -23·4 -5·9
48 Drug use disorders  B  1 Ischaemic heart disease 2 Cerebrovascular disease 3 Lower respiratory infections 4 Neonatal preterm birth 5 Road injuries 6 Congenital anomalies 7 COPD 8 Lung cancer 9 Self-harm 10 Stomach cancer 11 Drowning 12 Diarrhoeal diseases 13 Neonatal encephalopathy 14 Interpersonal violence 15 Other neonatal 16 Tuberculosis 17 Liver cancer 18 Nature disaster 19 Colorectal cancer 20 Cardiomyopathy 21 Falls 22 Chronic kidney disease 23 Diabetes 24 Alzheimer's disease 25 Leukaemia 26 Breast cancer 27 Hypertensive heart disease 28 Alcohol use disorders 29 Other cardiovascular diseases 30 Meningitis 31 Other neoplasms 34 Oesophageal cancer 37 Brain cancer 39 Drug use disorders	1 Ischaemic heart disease 2 Cerebrovascular disease 3 Road injuries 4 Lung cancer 5 Lower respiratory infections 6 Self-harm 7 COPD 8 Congenital anomalies 9 Neonatal preterm birth 10 Interpersonal violence 11 Stomach cancer 12 Cardiomyopathy 13 Colorectal cancer 14 Alzheimer's disease 15 Liver cancer 16 Drowning 17 Diabetes 18 Chronic kidney disease 19 Alcohol use disorders 20 Tuberculosis 21 Breast cancer 22 Falls 23 Hypertensive heart disease 24 HIV/AIDS 25 Neonatal encephalopathy 26 Leukaemia 27 Cirrhosis alcohol 28 Other cardiovascular diseases 29 Other neoplasms 30 Drug use disorders 31 Other neonatal disorders 32 Oesophageal cancer 33 Pancreatic cancer	13·2 6·9 17·0 -42·6 20·0 -19·6 -43·2 -56·7 11·3 -12·1 55·6 34·0 55·8 22·5 -35·0 32·8 22·5 -35·0 32·8 25·1 59·9 3·3 32·3 5·8 26·5 187·1 -46·7 -5·4 67·2 4·8 17·8	-4·7 -10·0 -1·5 -51·7 1·0 -32·3 -52·2 -6·3 -26·0 31·0 12·8 31·1 3·1 -45·3 11·8 -45·3 11·4 -10·9 -6·5 141·7 -55·1 -20·4 40·7 -11·8 -0·8	-6·3 -19·0 -12·3 -13·1 -46·5 -8·2 -42·1 -36·3 -50·8 -11·2 -35·4 13·1 -1·7 5·0 -10·4 -40·7 -1·3 -4·2 16·4 -23·6 -4·1 -15·2 -9·2 126·8 -39·3 -19·4 18·5 -19·1 -6·4		1 Ischaemic heart disease 2 Cerebrovascular disease 3 Road injuries 4 Lung cancer 5 Lower respiratory infections 6 Self-harm 7 COPD 8 Alzheimer's disease 9 Congenital anomalies 10 Colorectal cancer 11 Stomach cancer 12 Liver cancer 13 Cardiomyopathy 14 Diabetes 15 Neonatal preterm birth 16 Interpersonal violence 17 Chronic kidney disease 18 Breast cancer 19 Hypertensive heart disease 20 Falls 21 HIV/AIDS 22 Alcohol use disorders 23 Other neoplasms 24 Drowning 25 Pancreatic cancer 26 Leukaemia 27 Other cardiovascular diseases 28 Cirrhosis alcohol 29 Oesophageal cancer 30 Brain cancer 31 Drug use disorders 32 Tuberculosis 35 Neonatal encephalopathy 36 Other neonatal disorders	-16·3 -23·2 5·4 -20·3 -19·0 -14·3 34·2 -29·5 11·6 -11·3 14·5 -6·1 11·8 -34·1 -26·1 5·8 2·9 7·8 -6·4 1·6 -22·2 9·8 -34·3 21·2 -5·0 2·8 -5·6 -1·3	-24·7 -30·9 -5·2 -28·3 -27·1 -22·9 20·8 -36·5 -0·4 -20·1 -3·1 -15·5 -4·8 -7·4 -3·0 -15·7 -8·6 -30·0 -11·1 -40·9 -9·1 -14·5 -7·5 -15·0 -11·2 -0·1	-34·4 -30·1 -17·5 -34·2 -28·0 -33·4 -1-6 -31·1 -12·2 -29·9 -8·7 -22·6 -12·0 -34·1 -31·8 -14·8 -18·3 -16·1 -20·7 -10·8 -35·2 -7·4 -39·7 -5·1 -16·9 -17·4 -23·9 -23·4 -5·9
48 Drug use disorders  B  1 Ischaemic heart disease 2 Cerebrovascular disease 3 Lower respiratory infections 4 Neonatal preterm birth 5 Road injuries 6 Congenital anomalies 7 COPD 8 Lung cancer 9 Self-harm 10 Stomach cancer 11 Drowning 12 Diarrhoeal diseases 13 Neonatal encephalopathy 14 Interpersonal violence 15 Other neonatal 16 Tuberculosis 17 Liver cancer 18 Nature disaster 19 Colorectal cancer 20 Cardiomyopathy 21 Falls 22 Chronic kidney disease 23 Diabetes 24 Alzheimer's disease 25 Leukaemia 26 Breast cancer 27 Hypertensive heart disease 29 Other cardiovascular diseases 30 Meningitis 31 Other neoplasms 34 Oesophageal cancer 39 Drug use disorders 40 Cirrhosis alcohol	1 Ischaemic heart disease 2 Cerebrovascular disease 3 Road injuries 4 Lung cancer 5 Lower respiratory infections 6 Self-harm 7 COPD 8 Congenital anomalies 9 Neonatal preterm birth 10 Interpersonal violence 11 Stomach cancer 12 Cardiomyopathy 13 Colorectal cancer 14 Alzheimer's disease 15 Liver cancer 16 Drowning 17 Diabetes 18 Chronic kidney disease 19 Alcohol use disorders 20 Tuberculosis 21 Breast cancer 22 Falls 23 Hypertensive heart disease 24 HIV/AIDS 25 Neonatal encephalopathy 26 Leukaemia 27 Cirrhosis alcohol 28 Other cardiovascular diseases 29 Other neoplasms 30 Drug use disorders 31 Other neonatal disorders 32 Oesophageal cancer 33 Pancreatic cancer 36 Brain cancer	13·2 6·9 17·0 -42·6 20·0 -19·6 -43·2 -56·7 11·3 -12·1 55·6 34·0 55·8 22·5 -35·0 32·8 22·5 -35·0 32·8 25·1 59·9 3·3 32·3 5·8 26·5 187·1 -46·7 -5·4 67·2 4·8 17·8	-4·7 -10·0 -1·5 -51·7 1·0 -32·3 -52·2 -6·3 -26·0 31·0 12·8 31·1 3·1 -45·3 11·8 -45·3 11·4 -10·9 -6·5 141·7 -55·1 -20·4 40·7 -11·8 -0·8	-6·3 -19·0 -12·3 -13·1 -46·5 -8·2 -42·1 -36·3 -50·8 -11·2 -35·4 13·1 -1·7 5·0 -10·4 -40·7 -1·3 -4·2 16·4 -23·6 -4·1 -15·2 -9·2 126·8 -39·3 -19·4 18·5 -19·1 -6·4		1 Ischaemic heart disease 2 Cerebrovascular disease 3 Road injuries 4 Lung cancer 5 Lower respiratory infections 6 Self-harm 7 COPD 8 Alzheimer's disease 9 Congenital anomalies 10 Colorectal cancer 11 Stomach cancer 12 Liver cancer 13 Cardiomyopathy 14 Diabetes 15 Neonatal preterm birth 16 Interpersonal violence 17 Chronic kidney disease 18 Breast cancer 19 Hypertensive heart disease 20 Falls 21 HIV/AIDS 22 Alcohol use disorders 23 Other neoplasms 24 Drowning 25 Pancreatic cancer 26 Leukaemia 27 Other cardiovascular diseases 28 Cirrhosis alcohol 29 Oesophageal cancer 30 Brain cancer 31 Drug use disorders 32 Tuberculosis 35 Neonatal encephalopathy 36 Other neonatal disorders 66 Diarrhoeal diseases	-16·3 -23·2 5·4 -20·3 -19·0 -14·3 34·2 -29·5 11·6 -11·3 14·5 -6·1 11·8 -34·1 -26·1 5·8 2·9 7·8 -6·4 1·6 -22·2 9·8 -34·3 21·2 -5·0 2·8 -5·6 -1·3	-24·7 -30·9 -5·2 -28·3 -27·1 -22·9 20·8 -36·5 -0·4 -20·1 3·1 -15·5 -4·8 -7·4 -3·0 -15·7 -8·6 -30·0 -1·1 -40·9 9·1 -14·5 -7·5 -15·0 -11·2 -0·1	-34·4 -30·1 -17·5 -34·2 -28·0 -33·4 -1-6 -31·1 -12·2 -29·9 -8·7 -22·6 -12·0 -34·1 -31·8 -14·8 -18·3 -16·1 -20·7 -10·8 -35·2 -7·4 -39·7 -5·1 -16·9 -17·4 -23·9 -23·4 -5·9
48 Drug use disorders  B  1 Ischaemic heart disease 2 Cerebrovascular disease 3 Lower respiratory infections 4 Neonatal preterm birth 5 Road injuries 6 Congenital anomalies 7 COPD 8 Lung cancer 9 Self-harm 10 Stomach cancer 11 Drowning 12 Diarrhoeal diseases 13 Neonatal encephalopathy 14 Interpersonal violence 15 Other neonatal 16 Tuberculosis 17 Liver cancer 18 Nature disaster 19 Colorectal cancer 20 Cardiomyopathy 21 Falls 22 Chronic kidney disease 23 Diabetes 24 Alzheimer's disease 25 Leukaemia 26 Breast cancer 27 Hypertensive heart disease 28 Alcohol use disorders 29 Other cardiovascular diseases 30 Meningitis 31 Other neoplasms 34 Oesophageal cancer 37 Brain cancer 39 Drug use disorders	1 Ischaemic heart disease 2 Cerebrovascular disease 3 Road injuries 4 Lung cancer 5 Lower respiratory infections 6 Self-harm 7 COPD 8 Congenital anomalies 9 Neonatal preterm birth 10 Interpersonal violence 11 Stomach cancer 12 Cardiomyopathy 13 Colorectal cancer 14 Alzheimer's disease 15 Liver cancer 16 Drowning 17 Diabetes 18 Chronic kidney disease 19 Alcohol use disorders 20 Tuberculosis 21 Breast cancer 22 Falls 23 Hypertensive heart disease 24 HIV/AIDS 25 Neonatal encephalopathy 26 Leukaemia 27 Cirrhosis alcohol 28 Other cardiovascular diseases 29 Other neoplasms 30 Drug use disorders 31 Other neonatal disorders 32 Oesophageal cancer 33 Pancreatic cancer	13·2 6·9 17·0 -42·6 20·0 -19·6 -43·2 -56·7 11·3 -12·1 55·6 34·0 55·8 22·5 -35·0 32·8 22·5 -35·0 32·8 25·1 59·9 3·3 32·3 5·8 26·5 187·1 -46·7 -5·4 67·2 4·8 17·8	-4·7 -10·0 -1·5 -51·7 1·0 -32·3 -52·2 -6·3 -26·0 31·0 12·8 31·1 3·1 -45·3 11·8 -45·3 11·4 -10·9 -6·5 141·7 -55·1 -20·4 40·7 -11·8 -0·8	-6·3 -19·0 -12·3 -13·1 -46·5 -8·2 -42·1 -36·3 -50·8 -11·2 -35·4 13·1 -1·7 5·0 -10·4 -40·7 -1·3 -4·2 16·4 -23·6 -4·1 -15·2 -9·2 126·8 -39·3 -19·4 18·5 -19·1 -6·4 8·4		1 Ischaemic heart disease 2 Cerebrovascular disease 3 Road injuries 4 Lung cancer 5 Lower respiratory infections 6 Self-harm 7 COPD 8 Alzheimer's disease 9 Congenital anomalies 10 Colorectal cancer 11 Stomach cancer 12 Liver cancer 13 Cardiomyopathy 14 Diabetes 15 Neonatal preterm birth 16 Interpersonal violence 17 Chronic kidney disease 18 Breast cancer 19 Hypertensive heart disease 20 Falls 21 HIV/AIDS 22 Alcohol use disorders 23 Other neoplasms 24 Drowning 25 Pancreatic cancer 26 Leukaemia 27 Other cardiovascular diseases 28 Cirrhosis alcohol 29 Oesophageal cancer 30 Brain cancer 31 Drug use disorders 32 Tuberculosis 35 Neonatal encephalopathy 36 Other neonatal disorders	-16·3 -23·2 5·4 -20·3 -19·0 -14·3 34·2 -29·5 11·6 -11·3 14·5 -6·1 11·8 -34·1 -26·1 5·8 2·9 7·8 -6·4 1·6 -22·2 9·8 -34·3 21·2 -5·0 2·8 -5·6 -1·3	-24·7 -30·9 -5·2 -28·3 -27·1 -22·9 20·8 -36·5 -0·4 -20·1 -3·1 -15·5 -4·8 -7·4 -3·0 -15·7 -8·6 -30·0 -11·1 -40·9 -9·1 -14·5 -7·5 -15·0 -11·2 -0·1	-34·4 -30·1 -17·5 -34·2 -28·0 -33·4 -1-6 -31·1 -12·2 -29·9 -8·7 -22·6 -12·0 -34·1 -31·8 -14·8 -18·3 -16·1 -20·7 -10·8 -35·2 -7·4 -39·7 -5·1 -16·9 -17·4 -23·9 -23·4 -5·9

Mean %

Mean %

Mean %

## **Global Health Metrics**

		Mean % change number of YLLs	Mean % change all-age YLL rate	Mean % change age- standardised YLL rate			Mean % change number of YLLs	Mean % change all-age YLL rate	Mean % change age standardise YLL rate
ading causes 1990	Leading causes 2006	1990-2006	1990-2006	1990-2006	_		2006-16	2006–16	2006-16
Lower respiratory infections	1 Ischaemic heart disease	58.7	32.0	1.9		1 Ischaemic heart disease	23.4	15.0	-7.0
? Cerebrovascular disease	2 Cerebrovascular disease	18.2	-1.7	-22.9		2 Cerebrovascular disease	2.9	-4.1	-23⋅1
Neonatal preterm birth	3 Road injuries	12.7	-6.3	-5.6	Ī	3 Road injuries	-12.7	-18.7	-18.7
1 Diarrhoeal diseases	4 HIV/AIDS	3465.4	2865-2	2794-2	į .	4 COPD	-11.1	-17-2	-34.5
SIschaemic heart disease	5 Lower respiratory infections		-65.1	-52.3	```.	5 Lower respiratory infections		-36.2	
									-33.8
Road injuries	6 COPD	-17.8	-31.6	-46.7	\ \\\	6 Lung cancer	19.5	11.4	-10.0
'Congenital anomalies	7 Neonatal preterm birth	-52∙0	-60.1	-41.3	\	7 HIV/AIDS	-46.9	-50∙6	-49.8
COPD	8 Congenital anomalies	-33.4	-44.6	-21.4	I.)./	8 Liver cancer	12.2	4.5	-12.8
Neonatal encephalopathy	9 Lung cancer	63.9	36.3	6.7		9 Diabetes	26.8	18.2	-4.5
Tuberculosis	10 Self-harm				**.//	10 Chronic kidney disease			-6.3
		-19.3	-32.9	-35.7	March Sink		17.5	9.4	
Drowning	11 Tuberculosis	-33.9	-45.1	-53.7	h. %. //.	11 Congenital anomalies	-31.8	-36.5	-24.3
Self-harm /	12 Neonatal encephalopathy	-43.8	-53-3	-31.3	X / X . `	12 Neonatal preterm birth	-36.5	-40⋅8	-27.2
Interpersonal violence	13 Liver cancer	38.6	15.3	-8.7	Y. // `	13 Self-harm	-13.6	-19⋅5	-21.4
Stomach cancer	14 Diarrhoeal diseases	-68-2	-73.6	-65.2	$\times / \sim$	14 Interpersonal violence	-4.8	-11.3	-8.1
Other neonatal disorders	15 Chronic kidney disease			0.6		15 Stomach cancer		-12.3	-28.8
		41.3	17.5				-5.9		
Measles	16 Interpersonal violence	6.9	-11.1	-11.1		16 Tuberculosis	-33∙4	-38∙0	-44∙2
Liver cancer	17 Diabetes	79.7	49.4	18-2		17 Alzheimer's disease	43.8	34.0	0.5
Lung cancer	18 Stomach cancer	7.1	-10.9	-30-2	$\vee$	18 Hypertensive heart disease	26.0	17.3	-5.6
Chronic kidney disease	19 Drowning	-48.9	-57.5	-49.3	i //	19 Neonatal encephalopathy	-43.9	-47.7	-35.7
					~~//\				
Hypertensive heart disease	20 Other neonatal disorders	-32.5	-43.9	-17.5	1 //-	20 Diarrhoeal diseases	-43.4	-47-3	-44.7
Meningitis	21 Falls	11.7	-7.1	-8.9	1-/-/-	21 Drowning	-30.6	-35⋅3	-31⋅2
Diabetes	22 Alzheimer's disease	74.6	45.2	0.1	YX *****	22 Falls	2.2	-4.8	-12⋅3
Rheumatic heart disease	23 Hypertensive heart disease	-6.2	-22.0	-41.1	γ \	23 Colorectal cancer	25.8	17.2	-3.8
Neonatal sepsis	24 Oesophageal cancer	11.4	-7.4	-28.5	/	24 Oesophageal cancer	-8.1	-14.4	-31.9
78.1									
Falls	25 Leukaemia	-10.3	-25·4	-20.5	h. /\ /	25 Breast cancer	18.5	10.4	-6.2
Protein-energy malnutrition	26 Neonatal sepsis	-16.1	-30-2	2.4	1.X.Y.	26 Other neoplasms	16.7	8.7	-0.3
Leukaemia	27 Colorectal cancer	55.5	29.4	2.2	バ、メン	27 Cirrhosis hepatitis B	5.1	-2.1	-16.6
Oesophageal cancer	28 Cirrhosis hepatitis B	23.5	2.7	-20.6	1	28 Leukaemia	-8.6	-14.8	-15.2
					//、、、、				-23.6
Mechanical forces	29 Breast cancer	64.9	37-2	5.6		29 Other neonatal disorders	-33.3	-37.9	
Other cardiovascular	30 Other neoplasms	30.6	8.6	2.1	ľ	30 Cirrhosis hepatitis C	16.1	8.2	-8.9
Cirrhosis hepatitis B	31 Mechanical forces				· · · · · · · · · · · · · · · · · · ·	31 Neonatal sepsis			
Alzheimer's disease	32 Rheumatic heart disease					35 Mechanical forces			
						37 Other cardiovascular diseases	5		
Other neoplasms	34 Cirrhosis hepatitis C				Commenced to				
Other neoplasms Ocolorectal cancer	34 Cirrhosis hepatitis C 35 Meningitis					38 Rheumatic heart disease			
Other neoplasms Colorectal cancer Breast cancer	35 Meningitis 39 Other cardiovascular disease:	s				38 Rheumatic heart disease -41 Meningitis			
Other neoplasms Colorectal cancer Breast cancer Cirrhosis hepatitis C HIV/AIDS	35 Meningitis 39 Other cardiovascular disease 45 Protein-energy malnutrition 59 Measles					38 Rheumatic heart disease -41 Meningitis -57 Protein-energy malnutrition -92 Measles			
Other neoplasms Colorectal cancer Breast cancer Cirrhosis hepatitis C HIV/AIDS  Diarrhoeal diseases	35 Meningitis 39 Other cardiovascular diseases 45 Protein-energy malnutrition 59 Measles  1 Lower respiratory infections	-34·0	51·4 54·2	-39·2 -45·2		38 Rheumatic heart disease 41 Meningitis 57 Protein-energy malnutrition 92 Measles 1 Ischaemic heart disease	27-9	9.7	-2·6 -37·7
Other neoplasms Colorectal cancer Breast cancer Cirrhosis hepatitis C HIV/AIDS  Diarrhoeal diseases Lower respiratory infections	35 Meningitis 39 Other cardiovascular diseases 45 Protein-energy malnutrition 59 Measles  1 Lower respiratory infections 2 Diarrhoeal diseases	-34·0 -37·8	-54-2	-45-2		38 Rheumatic heart disease 41 Meningitis 57 Protein-energy malnutrition 92 Measles  1 Ischaemic heart disease 2 Lower respiratory infections	27·9 -38·4	-47.1	-37.7
Other neoplasms Colorectal cancer Breast cancer Cirrhosis hepatitis C HIV/AIDS  Diarrhoeal diseases Lower respiratory infections Neonatal preterm birth	35 Meningitis 39 Other cardiovascular diseases 45 Protein-energy malnutrition 59 Measles  1 Lower respiratory infections 2 Diarrhoeal diseases 3 HIV/AIDS	-34·0 -37·8 654·1	-54·2 454·9	-45·2 440·6		38 Rheumatic heart disease 41 Meningitis 57 Protein-energy malnutrition 92 Measles  1 Ischaemic heart disease 2 Lower respiratory infections 3 Diarrhoeal diseases	27·9 -38·4 -40·9	-47·1 -49·3	-37·7 -44·4
Other neoplasms Colorectal cancer Breast cancer Cirrhosis hepatitis C HIV/AIDS  Diarrhoeal diseases Lower respiratory infections Neonatal preterm birth Measles	35 Meningitis 39 Other cardiovascular disease 45 Protein-energy malnutrition 59 Measles  1 Lower respiratory infections 2 Diarrhoeal diseases 3 HIV/AIDS 4 Neonatal preterm birth	-34·0 -37·8 654·1 -22·2	-54·2 454·9 -42·7	-45·2 440·6 -28·9		38 Rheumatic heart disease 41 Meningitis 57 Protein-energy malnutrition 92 Measles  1 Ischaemic heart disease 2 Lower respiratory infections 3 Diarrhoeal diseases 4 Malaria	27-9 -38-4 -40-9 -21-8	-47·1 -49·3 -33·0	-37·7 -44·4 -25·8
Other neoplasms Colorectal cancer Breast cancer Cirrhosis hepatitis C HIV/AIDS  Diarrhoeal diseases Lower respiratory infections Neonatal preterm birth Measles Tuberculosis	35 Meningitis 39 Other cardiovascular disease 45 Protein-energy malnutrition 59 Measles  1 Lower respiratory infections 2 Diarrhoeal diseases 3 HIV/AIDS 4 Neonatal preterm birth 5 Ischaemic heart disease	-34·0 -37·8 654·1	-54·2 454·9 -42·7 14·9	-45·2 440·6 -28·9		38 Rheumatic heart disease 41 Meningitis 57 Protein-energy malnutrition 92 Measles  1 Ischaemic heart disease 2 Lower respiratory infections 3 Diarrhoeal diseases 4 Malaria 5 Cerebrovascular disease	27·9 -38·4 -40·9	-47·1 -49·3	-37·7 -44·4
Other neoplasms Colorectal cancer Breast cancer Cirrhosis hepatitis C HIV/AIDS  Diarrhoeal diseases Lower respiratory infections Measles Tuberculosis	35 Meningitis 39 Other cardiovascular disease 45 Protein-energy malnutrition 59 Measles  1 Lower respiratory infections 2 Diarrhoeal diseases 3 HIV/AIDS 4 Neonatal preterm birth	-34·0 -37·8 654·1 -22·2	-54·2 454·9 -42·7	-45·2 440·6 -28·9		38 Rheumatic heart disease 41 Meningitis 57 Protein-energy malnutrition 92 Measles  1 Ischaemic heart disease 2 Lower respiratory infections 3 Diarrhoeal diseases 4 Malaria	27-9 -38-4 -40-9 -21-8	-47·1 -49·3 -33·0	-37·7 -44·4 -25·8
Other neoplasms Colorectal cancer Breast cancer Cirrhosis hepatitis C HIV/AIDS  Diarrhoeal diseases Lower respiratory infections Neonatal preterm birth Measles Tuberculosis Neonatal encephalopathy	35 Meningitis 39 Other cardiovascular disease: 45 Protein-energy malnutrition 59 Measles  1 Lower respiratory infections 2 Diarrhoeal diseases 3 HIV/AIDS 4 Neonatal preterm birth 5 Ischaemic heart disease 6 Malaria	-34·0 -37·8 654·1 -22·2 56·1 31·2	-54·2 454·9 -42·7 14·9 -3·5	-45·2 440·6 -28·9 2·5 12·5		38 Rheumatic heart disease 41 Meningitis 57 Protein-energy malnutrition 92 Measles  1 Ischaemic heart disease 2 Lower respiratory infections 3 Diarrhoeal diseases 4 Malaria 5 Cerebrovascular disease 6 Neonatal preterm birth	27-9 -38-4 -40-9 -21-8 10-4 -31-8	-47·1 -49·3 -33·0 -5·3 -41·5	-37·7 -44·4 -25·8 -16·5 -30·1
Other neoplasms Colorectal cancer Breast cancer Cirrhosis hepatitis C HIV/AIDS  Diarrhoeal diseases Lower respiratory infections Neonatal preterm birth Measles Tuberculosis Neonatal encephalopathy Malaria	35 Meningitis 39 Other cardiovascular diseases 45 Protein-energy malnutrition 59 Measles  1 Lower respiratory infections 2 Diarrhoeal diseases 3 HIV/AIDS 4 Neonatal preterm birth 5 Ischaemic heart disease 6 Malaria 7 Neonatal encephalopathy	-34·0 -37·8 654·1 -22·2 56·1 31·2 -3·4	-54·2 454·9 -42·7 14·9 -3·5 -28·9	-45·2 440·6 -28·9 2·5 12·5 -11·7		38 Rheumatic heart disease 41 Meningitis 57 Protein-energy malnutrition 92 Measles  1 Ischaemic heart disease 2 Lower respiratory infections 3 Diarrhoeal diseases 4 Malaria 5 Cerebrovascular disease 6 Neonatal preterm birth 7 Neonatal encephalopathy	27-9 -38-4 -40-9 -21-8 10-4 -31-8 -25-9	-47·1 -49·3 -33·0 -5·3 -41·5 -36·4	-37·7 -44·4 -25·8 -16·5 -30·1 -24·0
Other neoplasms Colorectal cancer Breast cancer Cirrhosis hepatitis C HIV/AIDS  Diarrhoeal diseases Lower respiratory infections Neonatal preterm birth Measles Tuberculosis Neonatal encephalopathy Malaria Other neonatal disorders	35 Meningitis 39 Other cardiovascular diseases 45 Protein-energy malnutrition 59 Measles  1 Lower respiratory infections 2 Diarrhoeal diseases 3 HIV/AIDS 4 Neonatal preterm birth 5 Ischaemic heart disease 6 Malaria 7 Neonatal encephalopathy 8 Tuberculosis	-34·0 -37·8 654·1 -22·2 56·1 31·2 -3·4 -22·3	-54·2 454·9 -42·7 14·9 -3·5 -28·9 -42·9	-45·2 440·6 -28·9 2·5 12·5 -11·7 -46·7		38 Rheumatic heart disease 41 Meningitis 57 Protein-energy malnutrition 92 Measles  1 Ischaemic heart disease 2 Lower respiratory infections 3 Diarrhoeal diseases 4 Malaria 5 Cerebrovascular disease 6 Neonatal preterm birth 7 Neonatal encephalopathy 8 HIV/AIDS	27·9 -38·4 -40·9 -21·8 10·4 -31·8 -25·9 -46·3	-47·1 -49·3 -33·0 -5·3 -41·5 -36·4 -53·9	-37·7 -44·4 -25·8 -16·5 -30·1 -24·0 -56·1
Other neoplasms Colorectal cancer Breast cancer Cirrhosis hepatitis C HIV/AIDS  Diarrhoeal diseases Lower respiratory infections Neonatal preterm birth Measles Tuberculosis Neonatal encephalopathy Malaria Other neonatal disorders Ischaemic heart disease	35 Meningitis 39 Other cardiovascular diseases 45 Protein-energy malnutrition 59 Measles  1 Lower respiratory infections 2 Diarrhoeal diseases 3 HIV/AIDS 4 Neonatal preterm birth 5 Ischaemic heart disease 6 Malaria 7 Neonatal encephalopathy 8 Tuberculosis 9 Cerebrovascular disease	-34·0 -37·8 654·1 -22·2 56·1 31·2 -3·4 -22·3 32·6	-54·2 454·9 -42·7 14·9 -3·5 -28·9 -42·9 -2·5	-45·2 440·6 -28·9 2·5 12·5 -11·7 -46·7 -11·7		38 Rheumatic heart disease 41 Meningitis 57 Protein-energy malnutrition 92 Measles  1 Ischaemic heart disease 2 Lower respiratory infections 3 Diarrhoeal diseases 4 Malaria 5 Cerebrovascular disease 6 Neonatal preterm birth 7 Neonatal encephalopathy 8 HIV/AIDS 9 Tuberculosis	27·9 -38·4 -40·9 -21·8 10·4 -31·8 -25·9 -46·3 -27·0	-47·1 -49·3 -33·0 -5·3 -41·5 -36·4 -53·9 -37·4	-37·7 -44·4 -25·8 -16·5 -30·1 -24·0 -56·1 -41·0
Other neoplasms Colorectal cancer Breast cancer Cirrhosis hepatitis C HIV/AIDS  Diarrhoeal diseases Lower respiratory infections Neonatal preterm birth Measles Tuberculosis Neonatal encephalopathy Malaria Other neonatal disorders Ischaemic heart disease Cerebrovascular disease	35 Meningitis 39 Other cardiovascular diseases 45 Protein-energy malnutrition 59 Measles  1 Lower respiratory infections 2 Diarrhoeal diseases 3 HIV/AIDS 4 Neonatal preterm birth 5 Ischaemic heart disease 6 Malaria 7 Neonatal encephalopathy 8 Tuberculosis	-34·0 -37·8 654·1 -22·2 56·1 31·2 -3·4 -22·3	-54·2 454·9 -42·7 14·9 -3·5 -28·9 -42·9	-45·2 440·6 -28·9 2·5 12·5 -11·7 -46·7		38 Rheumatic heart disease 41 Meningitis 57 Protein-energy malnutrition 92 Measles  1 Ischaemic heart disease 2 Lower respiratory infections 3 Diarrhoeal diseases 4 Malaria 5 Cerebrovascular disease 6 Neonatal preterm birth 7 Neonatal encephalopathy 8 HIV/AIDS	27·9 -38·4 -40·9 -21·8 10·4 -31·8 -25·9 -46·3	-47·1 -49·3 -33·0 -5·3 -41·5 -36·4 -53·9	-37·7 -44·4 -25·8 -16·5 -30·1 -24·0 -56·1
Other neoplasms Colorectal cancer Breast cancer Cirrhosis hepatitis C HIV/AIDS  Diarrhoeal diseases Lower respiratory infections Neonatal preterm birth Measles Tuberculosis Neonatal encephalopathy Malaria Other neonatal disorders Ischaemic heart disease Cerebrovascular disease	35 Meningitis 39 Other cardiovascular diseases 45 Protein-energy malnutrition 59 Measles  1 Lower respiratory infections 2 Diarrhoeal diseases 3 HIV/AIDS 4 Neonatal preterm birth 5 Ischaemic heart disease 6 Malaria 7 Neonatal encephalopathy 8 Tuberculosis 9 Cerebrovascular disease	-34·0 -37·8 654·1 -22·2 56·1 31·2 -3·4 -22·3 32·6 -16·5	-54·2 454·9 -42·7 14·9 -3·5 -28·9 -42·9 -2·5 -38·5	-45·2 440·6 -28·9 2·5 12·5 -11·7 -46·7 -11·7 -23·7		38 Rheumatic heart disease 41 Meningitis 57 Protein-energy malnutrition 92 Measles  1 Ischaemic heart disease 2 Lower respiratory infections 3 Diarrhoeal diseases 4 Malaria 5 Cerebrovascular disease 6 Neonatal preterm birth 7 Neonatal encephalopathy 8 HIV/AIDS 9 Tuberculosis	27-9 -38-4 -40-9 -21-8 10-4 -31-8 -25-9 -46-3 -27-0 6-4	-47·1 -49·3 -33·0 -5·3 -41·5 -36·4 -53·9 -37·4 -8·8	-37·7 -44·4 -25·8 -16·5 -30·1 -24·0 -56·1 -41·0 -8·9
Other neoplasms Colorectal cancer Breast cancer Cirrhosis hepatitis C HIV/AIDS  Diarrhoeal diseases Lower respiratory infections Neonatal preterm birth Measles Tuberculosis Neonatal encephalopathy Malaria Other neonatal disorders Ischaemic heart disease Cerebrovascular disease Congenital anomalies	35 Meningitis 39 Other cardiovascular disease: 45 Protein-energy malnutrition 59 Measles  1 Lower respiratory infections 2 Diarrhoeal diseases 3 HIV/AID5 4 Neonatal preterm birth 5 Ischaemic heart disease 6 Malaria 7 Neonatal encephalopathy 8 Tuberculosis 9 Cerebrovascular disease 10 Other neonatal disorders 11 Congenital anomalies	-34·0 -37·8 -654·1 -22·2 -56·1 -3·4 -22·3 -3·4 -22·3 -3·4 -3·4	-54·2 454·9 -42·7 14·9 -3·5 -28·9 -42·9 -2·5 -38·5 -23·9	-45·2 440·6 -28·9 2·5 12·5 -11·7 -46·7 -11·7 -23·7 -7·7		38 Rheumatic heart disease 41 Meningitis 57 Protein-energy malnutrition 92 Measles  1 Ischaemic heart disease 2 Lower respiratory infections 3 Diarrhoeal diseases 4 Malaria 5 Cerebrovascular disease 6 Neonatal preterm birth 7 Neonatal encephalopathy 8 HIV/AIDS 9 Tuberculosis 10 Road injuries 11 COPD	27-9 -38-4 -40-9 -21-8 10-4 -31-8 -25-9 -46-3 -27-0 6-4 13-1	-47·1 -49·3 -33·0 -5·3 -41·5 -36·4 -53·9 -37·4 -8·8 -3·0	-37·7 -44·4 -25·8 -16·5 -30·1 -24·0 -56·1 -41·0 -8·9 -14·5
Other neoplasms Colorectal cancer Breast cancer Cirrhosis hepatitis C HIV/AIDS  Diarrhoeal diseases Lower respiratory infections Neonatal preterm birth Measles Tuberculosis Neonatal encephalopathy Malaria Other neonatal disorders Ischaemic heart disease Cerebrovascular disease Cerebrovascular disease Cengenital anomalies Tetanus	35 Meningitis 39 Other cardiovascular diseases 45 Protein-energy malnutrition 59 Measles  1 Lower respiratory infections 2 Diarrhoeal diseases 3 HIV/AIDS 4 Neonatal preterm birth 5 Ischaemic heart disease 6 Malaria 7 Neonatal encephalopathy 8 Tuberculosis 9 Cerebrovascular disease 10 Other neonatal disorders 11 Congenital anomalies 12 Road injuries	-34·0 -37·8 -654·1 -22·2 -56·1 -31·2 -3·4 -22·3 -3·6 -16·5 -3·4 -35·1	-54·2 454·9 -42·7 14·9 -3·5 -28·9 -42·9 -2·5 -38·5 -23·9 -0·6	-45·2 440·6 -28·9 2·5 12·5 -11·7 -46·7 -11·7 -23·7 -7·7 1·2		38 Rheumatic heart disease 41 Meningitis 57 Protein-energy malnutrition 92 Measles  1 Ischaemic heart disease 2 Lower respiratory infections 3 Diarrhoeal diseases 4 Malaria 5 Cerebrovascular disease 6 Neonatal preterm birth 7 Neonatal encephalopathy 8 HIV/AIDS 9 Tuberculosis 10 Road injuries 11 COPD 12 Congenital anomalies	27-9 -38-4 -40-9 -21-8 10-4 -31-8 -25-9 -46-3 -27-0 6-4 13-1 -13-6	-47·1 -49·3 -33·0 -5·3 -41·5 -36·4 -53·9 -3·4 -8·8 -3·0 -25·9	-37·7 -44·4 -25·8 -16·5 -30·1 -24·0 -56·1 -41·0 -8·9 -14·5 -13·8
Other neoplasms Colorectal cancer Breast cancer Cirrhosis hepatitis C HIV/AIDS  Diarrhoeal diseases Lower respiratory infections Neonatal preterm birth Measles Tuberculosis Neonatal encephalopathy Malaria Other neonatal disorders Ischaemic heart disease Cerebrovascular disease Cerebrovascular disease Tetanus COPD	35 Meningitis 39 Other cardiovascular diseases 45 Protein-energy malnutrition 59 Measles  1 Lower respiratory infections 2 Diarrhoeal diseases 3 HIV/AIDS 4 Neonatal preterm birth 5 Ischaemic heart disease 6 Malaria 7 Neonatal encephalopathy 8 Tuberculosis 9 Cerebrovascular disease 10 Other neonatal disorders 11 Congenital anomalies 12 Road injuries 13 COPD	-34·0 -37·8 -654·1 -22·2 -56·1 -31·2 -3·4 -22·3 -3·6 -16·5 -3·4 -35·1 -3·5	-54·2 454·9 -42·7 14·9 -3·5 -28·9 -42·9 -2·5 -38·5 -23·9 -0·6 -23·9	-45·2 440·6 -28·9 -25 12·5 -11·7 -46·7 -11·7 -23·7 -27·7 1·2 -32·0		38 Rheumatic heart disease 41 Meningitis 57 Protein-energy malnutrition 92 Measles  1 Ischaemic heart disease 2 Lower respiratory infections 3 Diarrhoeal diseases 4 Malaria 5 Cerebrovascular disease 6 Neonatal preterm birth 7 Neonatal encephalopathy 8 HIV/AIDS 9 Tuberculosis 10 Road injuries 11 COPD 12 Congenital anomalies 13 Other neonatal disorders	27·9 -38·4 -40·9 -21·8 10·4 -31·8 -25·9 -46·3 -27·0 6·4 13·1 -13·6 -36·8	-47·1 -49·3 -33·0 -5·3 -41·5 -36·4 -53·9 -37·4 -8·8 -3·0 -25·9 -45·8	-37.7 -44.4 -25.8 -16.5 -30.1 -24.0 -56.1 -41.0 -8.9 -14.5 -13.8 -35.2
Other neoplasms Colorectal cancer Breast cancer Cirrhosis hepatitis C HIV/AIDS  Diarrhoeal diseases Lower respiratory infections Neonatal preterm birth Measles Tuberculosis Neonatal encephalopathy Malaria Other neonatal disorders Ischaemic heart disease Cerebrovascular disease Congenital anomalies Tetanus COPD Protein-energy malnutrition	35 Meningitis 39 Other cardiovascular diseases 45 Protein-energy malnutrition 59 Measles  1 Lower respiratory infections 2 Diarrhoeal diseases 3 HIV/AIDS 4 Neonatal preterm birth 5 Ischaemic heart disease 6 Malaria 7 Neonatal encephalopathy 8 Tuberculosis 9 Cerebrovascular disease 10 Other neonatal disorders 11 Congenital anomalies 12 Road injuries 13 COPD 14 Measles	-34·0 -37·8 -654·1 -22·2 -56·1 -3·4 -22·3 -3·6 -16·5 -3·4 -3·5 -64·3	-54·2 454·9 -42·7 14·9 -3·5 -28·9 -42·9 -2·5 -38·5 -38·5 -38·5 -39 -0·6 -23·9 -73·7	-45·2 440·6 -28·9 2·5 12·5 -11·7 -46·7 -11·7 -23·7 -7·7 1·2 -32·0 -68·8		38 Rheumatic heart disease 41 Meningitis 57 Protein-energy malnutrition 92 Measles  1 Ischaemic heart disease 2 Lower respiratory infections 3 Diarrhoeal diseases 4 Malaria 5 Cerebrovascular disease 6 Neonatal preterm birth 7 Neonatal encephalopathy 8 HIV/AIDS 9 Tuberculosis 10 Road injuries 11 COPD 12 Congenital anomalies 13 Other neonatal disorders 14 Self-harm	27-9 -38-4 -40-9 -21-8 10-4 -31-8 -25-9 -6-4 13-1 -13-6 -36-8 0-0	-47·1 -49·3 -33·0 -5·3 -41·5 -36·4 -53·9 -37·4 -8·8 -3·0 -25·9 -45·8 -14·2	-37.7 -44.4 -25.8 -16.5 -30.1 -24.0 -56.1 -41.0 -8.9 -14.5 -13.8 -35.2 -15.6
Other neoplasms Colorectal cancer Breast cancer Cirrhosis hepatitis C HIV/AIDS  Diarrhoeal diseases Lower respiratory infections Neonatal preterm birth Measles Tuberculosis Neonatal encephalopathy Malaria Other neonatal disorders Ischaemic heart disease Cerebrovascular disease Congenital anomalies Tetanus COPD Protein-energy malnutrition	35 Meningitis 39 Other cardiovascular disease: 45 Protein-energy malnutrition 59 Measles  1 Lower respiratory infections 2 Diarrhoeal diseases 3 HIV/AID5 4 Neonatal preterm birth 5 Ischaemic heart disease 6 Malaria 7 Neonatal encephalopathy 8 Tuberculosis 9 Cerebrovascular disease 10 Other neonatal disorders 11 Congenital anomalies 12 Road injuries 13 COPD 14 Measles 15 Self-harm	-34·0 -37·8 -654·1 -22·2 -56·1 -31·2 -3·4 -22·3 -3·6 -16·5 -3·4 -35·1 -3·5	-54·2 454·9 -42·7 14·9 -3·5 -28·9 -42·9 -2·5 -38·5 -23·9 -0·6 -23·9	-45·2 440·6 -28·9 -25 12·5 -11·7 -46·7 -11·7 -23·7 -27·7 1·2 -32·0		38 Rheumatic heart disease 41 Meningitis 57 Protein-energy malnutrition 92 Measles  1 Ischaemic heart disease 2 Lower respiratory infections 3 Diarrhoeal diseases 4 Malaria 5 Cerebrovascular disease 6 Neonatal preterm birth 7 Neonatal encephalopathy 8 HIV/AIDS 9 Tuberculosis 10 Road injuries 11 COPD 12 Congenital anomalies 13 Other neonatal disorders 14 Self-harm 15 Meningitis	27·9 -38·4 -40·9 -21·8 10·4 -31·8 -25·9 -46·3 -27·0 6·4 13·1 -13·6 -36·8	-47·1 -49·3 -33·0 -5·3 -41·5 -36·4 -53·9 -37·4 -8·8 -3·0 -25·9 -45·8	-37.7 -44.4 -25.8 -16.5 -30.1 -24.0 -56.1 -41.0 -8.9 -14.5 -13.8 -35.2
Other neoplasms Colorectal cancer Breast cancer Cirrhosis hepatitis C HIV/AIDS  Diarrhoeal diseases Lower respiratory infections Neonatal preterm birth Measles Tuberculosis Neonatal encephalopathy Malaria Other neonatal disorders Ischaemic heart disease Cerebrovascular disease Congenital anomalies Tetanus COPD Protein-energy malnutrition Meningitis	35 Meningitis 39 Other cardiovascular diseases 45 Protein-energy malnutrition 59 Measles  1 Lower respiratory infections 2 Diarrhoeal diseases 3 HIV/AIDS 4 Neonatal preterm birth 5 Ischaemic heart disease 6 Malaria 7 Neonatal encephalopathy 8 Tuberculosis 9 Cerebrovascular disease 10 Other neonatal disorders 11 Congenital anomalies 12 Road injuries 13 COPD 14 Measles	-34·0 -37·8 -654·1 -22·2 -56·1 -3·4 -22·3 -3·6 -16·5 -3·4 -3·5 -64·3	-54·2 454·9 -42·7 14·9 -3·5 -28·9 -42·9 -2·5 -38·5 -38·5 -38·5 -39 -0·6 -23·9 -73·7	-45·2 440·6 -28·9 2·5 12·5 -11·7 -46·7 -11·7 -23·7 -7·7 1·2 -32·0 -68·8		38 Rheumatic heart disease 41 Meningitis 57 Protein-energy malnutrition 92 Measles  1 Ischaemic heart disease 2 Lower respiratory infections 3 Diarrhoeal diseases 4 Malaria 5 Cerebrovascular disease 6 Neonatal preterm birth 7 Neonatal encephalopathy 8 HIV/AIDS 9 Tuberculosis 10 Road injuries 11 COPD 12 Congenital anomalies 13 Other neonatal disorders 14 Self-harm	27-9 -38-4 -40-9 -21-8 10-4 -31-8 -25-9 -6-4 13-1 -13-6 -36-8 0-0	-47·1 -49·3 -33·0 -5·3 -41·5 -36·4 -53·9 -37·4 -8·8 -3·0 -25·9 -45·8 -14·2	-37.7 -44.4 -25.8 -16.5 -30.1 -24.0 -56.1 -41.0 -8.9 -14.5 -13.8 -35.2 -15.6
Other neoplasms Colorectal cancer Breast cancer Cirrhosis hepatitis C HIV/AIDS  Diarrhoeal diseases Lower respiratory infections Neonatal preterm birth Measles Tuberculosis Neonatal encephalopathy Malaria Other neonatal disorders Ischaemic heart disease Cerebrovascular disease Congenital anomalies Tetanus COPD Protein-energy malnutrition Meningitis Road injuries	35 Meningitis 39 Other cardiovascular diseases 45 Protein-energy malnutrition 59 Measles  1 Lower respiratory infections 2 Diarrhoeal diseases 3 HIV/AID5 4 Neonatal preterm birth 5 Ischaemic heart disease 6 Malaria 7 Neonatal encephalopathy 8 Tuberculosis 9 Cerebrovascular disease 10 Other neonatal disorders 11 Congenital anomalies 12 Road injuries 13 COPD 14 Measles 15 Self-harm -16 Meningitis	-34·0 -37·8 -654·1 -22·2 -3·4 -22·3 -3·4 -22·3 -3·4 -35·1 -3·5 -54·3 -22·0 -18·6	-54·2 454·9 -42·7 -42·9 -3·5 -28·9 -42·9 -2·5 -38·5 -23·9 -0·6 -23·9 -10·3 -40·1	-45.2 440.6 -28.9 2.5 12.5 -11.7 -46.7 -11.7 -23.7 -7.7 1.2 -32.0 -68.8 -13.2 -30.8		38 Rheumatic heart disease 41 Meningitis 57 Protein-energy malnutrition 92 Measles  1 Ischaemic heart disease 2 Lower respiratory infections 3 Diarrhoeal diseases 4 Malaria 5 Cerebrovascular disease 6 Neonatal preterm birth 7 Neonatal encephalopathy 8 HIV/AIDS 9 Tuberculosis 10 Road injuries 11 COPD 12 Congenital anomalies 13 Other neonatal disorders 14 Self-harm 15 Meningitis 16 Neonatal sepsis	27-9 -38-4 -40-9 -21-8 10-4 -31-8 -25-9 -46-3 -27-0 6-4 13-1 -13-6 -36-8 -0-0 -17-0 -16-3	-47·1 -49·3 -33·0 -33·0 -41·5 -36·4 -53·9 -37·4 -8·8 -3·0 -25·9 -45·8 -14·2 -28·8	-37·7 -44·4 -25·8 -16·5 -30·1 -24·0 -56·1 -41·0 -8·9 -14·5 -13·8 -35·2 -15·6 -21·6 -21·6
Other neoplasms Colorectal cancer Breast cancer Cirrhosis hepatitis C HIV/AIDS  Diarrhoeal diseases Lower respiratory infections Neonatal preterm birth Measles Tuberculosis Neonatal encephalopathy Malaria Other neonatal disorders Ischaemic heart disease Cerebrovascular disease Cerebrovascular disease Cerebrovascular disease Tetanus COPD Protein-energy malnutrition Meningitis Road injuries Drowning	35 Meningitis 39 Other cardiovascular diseases 45 Protein-energy malnutrition 59 Measles  1 Lower respiratory infections 2 Diarrhoeal diseases 3 HIV/AIDS 4 Neonatal preterm birth 5 Ischaemic heart disease 6 Malaria 7 Neonatal encephalopathy 8 Tuberculosis 9 Cerebrovascular disease 10 Other neonatal disorders 11 Congenital anomalies 12 Road injuries 13 COPD 14 Measles 15 Self-harm 16 Meningitis 17 Neonatal sepsis	-34·0 -37·8 -654·1 -22·2 -56·1 -31·2 -3·4 -22·3 -3·4 -16·5 -3·4 -35·1 -64·3 -18·6 -18·6 -18·6 -18·6	-54·2 454·9 -42·7 14·9 -3·5 -28·9 -42·9 -2·5 -38·5 -23·9 -0·6 -23·9 -73·7 -10·3 -40·1 -25·4	-45.2 440.6 -28.9 2.5 12.5 -11.7 -46.7 -11.7 -23.7 -7.7 1.2 -32.0 -68.8 -13.2 -30.8 -7.6		38 Rheumatic heart disease 41 Meningitis 57 Protein-energy malnutrition 92 Measles  1 Ischaemic heart disease 2 Lower respiratory infections 3 Diarrhoeal diseases 4 Malaria 5 Cerebrovascular disease 6 Neonatal preterm birth 7 Neonatal encephalopathy 8 HIV/AIDS 9 Tuberculosis 10 Road injuries 11 COPD 12 Congenital anomalies 13 Other neonatal disorders 14 Self-harm 15 Meningitis 16 Neonatal sepsis 17 Diabetes	27-9 -38-4 -40-9 -21-8 -31-8 -25-9 -46-3 -27-0 6-4 13-1 -13-6 -36-8 0.0 -17-0 -16-3 36-7	-47·1 -49·3 -33·0 -5·3 -41·5 -36·4 -53·9 -37·4 -8·8 -3·0 -25·9 -45·8 -14·2 -28·8 -28·2 17·2	-37.7 -44.4 -25.8 -16.5 -30.1 -24.0 -56.1 -41.0 -14.5 -13.8 -35.2 -15.6 -21.6 -21.6
Other neoplasms Colorectal cancer Breast cancer Cirrhosis hepatitis C HIV/AIDS  Diarrhoeal diseases Lower respiratory infections Neonatal preterm birth Measles Tuberculosis Neonatal encephalopathy Malaria Other neonatal disorders Ischaemic heart disease Cerebrovascular disease Cerebrovascular disease Tetanus COPD Protein-energy malnutrition Meningiltis Road injuries Drowning Intestinal infectious	35 Meningitis 39 Other cardiovascular diseases 45 Protein-energy malnutrition 59 Measles  1 Lower respiratory infections 2 Diarrhoeal diseases 3 HIV/AIDS 4 Neonatal preterm birth 5 Ischaemic heart disease 6 Malaria 7 Neonatal encephalopathy 8 Tuberculosis 9 Cerebrovascular disease 10 Other neonatal disorders 11 Congenital anomalies 12 Road injuries 13 COPD 14 Measles 15 Self-harm 16 Meningitis 17 Neonatal sepsis 18 Protein-energy malnutrition	-34·0 -37·8 -654·1 -22·2 -56·1 -31·2 -3·4 -22·3 -32·6 -16·5 -3·4 -35·1 -64·3 -18·6 -13 -35·3	-54·2 454·9 -42·7 14·9 -3·5 -28·9 -42·9 -2·5 -38·5 -23·9 -0·6 -23·9 -73·7 -10·3 -40·1 -25·4	-45·2 440·6 -28·9 -28·9 -25 12·5 -11·7 -46·7 -11·7 -23·7 -7·7 1:2 -32·0 -68·8 -13·2 -30·8 -7·6 -43·1		38 Rheumatic heart disease 41 Meningitis 57 Protein-energy malnutrition 92 Measles  1 Ischaemic heart disease 2 Lower respiratory infections 3 Diarrhoeal diseases 4 Malaria 5 Cerebrovascular disease 6 Neonatal preterm birth 7 Neonatal encephalopathy 8 HIV/AIDS 9 Tuberculosis 10 Road injuries 11 COPD 12 Congenital anomalies 13 Other neonatal disorders 14 Self-harm 15 Meningitis 16 Neonatal sepsis 17 Diabetes 18 Chronic kidney disease	27·9 -38·4 -40·9 -21·8 10·4 -31·8 -25·9 -46·3 -27·0 6·4 13·1 -13·6 -36·8 0.0 -17·0 -16·3 36·7 16·6	-47·1 -49·3 -33·0 -33·0 -41·5 -36·4 -53·9 -37·4 -8·8 -3·0 -25·9 -45·8 -14·2 -28·8 -28·2 17·2 0·0	-37.7 -44.4 -25.8 -16.5 -30.1 -24.0 -56.1 -41.0 -8.9 -11.5 -13.8 -35.2 -15.6 -21.6 -21.43 -5.5 -6.0
Other neoplasms Colorectal cancer Breast cancer Cirrhosis hepatitis C HIV/AIDS  Diarrhoeal diseases Lower respiratory infections Neonatal preterm birth Measles Tuberculosis Neonatal encephalopathy Malaria Other neonatal disorders Ischaemic heart disease Cerebrovascular disease Congenital anomalies Tetanus COPD Protein-energy malnutrition Meningitis Road injuries Drowning Intestinal infectious Neonatal sepsis	35 Meningitis 39 Other cardiovascular diseases 45 Protein-energy malnutrition 59 Measles  1 Lower respiratory infections 2 Diarrhoeal diseases 3 HIV/AIDS 4 Neonatal preterm birth 5 Ischaemic heart disease 6 Malaria 7 Neonatal encephalopathy 8 Tuberculosis 9 Cerebrovascular disease 10 Other neonatal disorders 11 Congenital anomalies 12 Road injuries 13 COPD 14 Measles 15 Self-harm 16 Meningitis 17 Neonatal sepsis 18 Protein-energy malnutritior 19 Intestinal infectious	-34·0 -37·8 654·1 -22·2 56·1 31·2 -3·4 -22·3 32·6 -16·5 3·4 35·1 3·5 -64·3 22·0 -18·6 1·3 3-35·3 -19·3	-54·2 454·9 -42·7 14·9 -3·5 -28·9 -42·9 -2·5 -38·5 -38·5 -38·5 -38·5 -38·5 -40·6 -23·9 -0·6 -23·9 -10·3 -40·1 -25·4 -40·6	-45·2 440·6 -28·9 2·5 12·5 -11·7 -46·7 -11·7 -23·7 -7·7 1·2 -32·0 -68·8 -13·2 -30·8 -7·6 -43·1 -34·3		38 Rheumatic heart disease 41 Meningitis 57 Protein-energy malnutrition 92 Measles  1 Ischaemic heart disease 2 Lower respiratory infections 3 Diarrhoeal diseases 4 Malaria 5 Cerebrovascular disease 6 Neonatal preterm birth 7 Neonatal encephalopathy 8 HIV/AIDS 9 Tuberculosis 10 Road injuries 11 COPD 12 Congenital anomalies 13 Other neonatal disorders 14 Self-harm 15 Meningitis 16 Neonatal sepsis 17 Diabetes 18 Chronic kidney disease 19 Intestinal infectious	27-9 -38-4 -40-9 -21-8 10-4 -31-8 -25-9 -46-3 -27-0 6-4 13-1 -13-6 -17-0 -16-3 36-7 16-6 -20-2	-47·1 -49·3 -33·0 -5·3 -41·5 -36·4 -53·9 -37·4 -8·8 -3·0 -25·9 -45·8 -14·2 -28·8 -28·2 17·2 0.0 -31·6	-37.7 -44.4 -25.8 -16.5 -30.1 -24.0 -56.1 -41.0 -8.9 -13.8 -35.2 -15.6 -21.6 -14.3 -21.6 -21.6 -21.6
Other neoplasms Colorectal cancer Breast cancer Cirrhosis hepatitis C HIV/AIDS  Diarrhoeal diseases Lower respiratory infections Neonatal preterm birth Measles Tuberculosis Neonatal encephalopathy Malaria Other neonatal disorders Ischaemic heart disease Cerebrovascular disease Congenital anomalies Tetanus COPD Protein-energy malnutrition Meningitis Road injuries Drowning Intestinal infectious Neonatal sepsis Self-harm	35 Meningitis 39 Other cardiovascular diseases 45 Protein-energy malnutrition 59 Measles  1 Lower respiratory infections 2 Diarrhoeal diseases 3 HIV/AID5 4 Neonatal preterm birth 5 Ischaemic heart disease 6 Malaria 7 Neonatal encephalopathy 8 Tuberculosis 9 Cerebrovascular disease 10 Other neonatal disorders 11 Congenital anomalies 12 Road injuries 13 COPD 14 Measles 15 Self-harm 16 Meningitis 17 Neonatal sepsis 18 Protein-energy malnutrition 19 Intestinal infectious 20 Drowning	-34·0 -37·8 -654·1 -22·2 -56·1 -31·2 -3·4 -22·3 -32·6 -16·5 -3·4 -35·1 -64·3 -18·6 -13 -35·3	-54·2 454·9 -42·7 14·9 -3·5 -28·9 -42·9 -2·5 -38·5 -23·9 -0·6 -23·9 -73·7 -10·3 -40·1 -25·4	-45·2 440·6 -28·9 -28·9 -25 12·5 -11·7 -46·7 -11·7 -23·7 -7·7 1:2 -32·0 -68·8 -13·2 -30·8 -7·6 -43·1		38 Rheumatic heart disease 41 Meningitis 57 Protein-energy malnutrition 92 Measles  1 Ischaemic heart disease 2 Lower respiratory infections 3 Diarrhoeal diseases 4 Malaria 5 Cerebrovascular disease 6 Neonatal preterm birth 7 Neonatal encephalopathy 8 HIV/AIDS 9 Tuberculosis 10 Road injuries 11 COPD 12 Congenital anomalies 13 Other neonatal disorders 14 Self-harm 15 Meningitis 16 Neonatal sepsis 17 Diabetes 18 Chronic kidney disease 19 Intestinal infectious 20 Drowning	27-9 -38-4 -40-9 -21-8 10-4 -31-8 -25-9 -46-3 13-1 -13-6 -36-8 0-0 -17-0 -16-3 36-7 16-6 -20-2 -30-5	-47·1 -49·3 -33·0 -33·0 -41·5 -36·4 -53·9 -37·4 -8·8 -3·0 -25·9 -45·8 -14·2 -28·8 -28·2 17·2 0·0	-37.7 -44.4 -25.8 -30.1 -24.0 -56.1 -41.0 -8.9 -14.5 -13.8 -35.2 -15.6 -21.6 -21.6 -21.6 -26.0 -26.0 -26.0 -35.2
Other neoplasms Colorectal cancer Breast cancer Cirrhosis hepatitis C HIV/AIDS  Diarrhoeal diseases Lower respiratory infections Neonatal preterm birth Measles Tuberculosis Neonatal encephalopathy Malaria Other neonatal disorders Ischaemic heart disease Cerebrovascular disease Congenital anomalies Tetanus COPD Protein-energy malnutrition Meningitis Road injuries Drowning Intestinal infectious Neonatal sepsis Self-harm	35 Meningitis 39 Other cardiovascular diseases 45 Protein-energy malnutrition 59 Measles  1 Lower respiratory infections 2 Diarrhoeal diseases 3 HIV/AIDS 4 Neonatal preterm birth 5 Ischaemic heart disease 6 Malaria 7 Neonatal encephalopathy 8 Tuberculosis 9 Cerebrovascular disease 10 Other neonatal disorders 11 Congenital anomalies 12 Road injuries 13 COPD 14 Measles 15 Self-harm 16 Meningitis 17 Neonatal sepsis 18 Protein-energy malnutritior 19 Intestinal infectious	-34·0 -37·8 654·1 -22·2 56·1 31·2 -3·4 -22·3 32·6 -16·5 3·4 35·1 3·5 -64·3 22·0 -18·6 1·3 3-35·3 -19·3	-54·2 454·9 -42·7 14·9 -3·5 -28·9 -42·9 -2·5 -38·5 -38·5 -38·5 -38·5 -38·5 -40·6 -23·9 -0·6 -23·9 -10·3 -40·1 -25·4 -40·6	-45·2 440·6 -28·9 2·5 12·5 -11·7 -46·7 -11·7 -23·7 -7·7 1·2 -32·0 -68·8 -13·2 -30·8 -7·6 -43·1 -34·3		38 Rheumatic heart disease 41 Meningitis 57 Protein-energy malnutrition 92 Measles  1 Ischaemic heart disease 2 Lower respiratory infections 3 Diarrhoeal diseases 4 Malaria 5 Cerebrovascular disease 6 Neonatal preterm birth 7 Neonatal encephalopathy 8 HIV/AIDS 9 Tuberculosis 10 Road injuries 11 COPD 12 Congenital anomalies 13 Other neonatal disorders 14 Self-harm 15 Meningitis 16 Neonatal sepsis 17 Diabetes 18 Chronic kidney disease 19 Intestinal infectious	27-9 -38-4 -40-9 -21-8 10-4 -31-8 -25-9 -46-3 13-1 -13-6 -36-8 0-0 -17-0 -16-3 36-7 16-6 -20-2 -30-5	-47·1 -49·3 -33·0 -5·3 -41·5 -36·4 -53·9 -37·4 -8·8 -3·0 -25·9 -45·8 -14·2 -28·8 -28·2 17·2 0.0 -31·6	-37.7 -44.4 -25.8 -16.5 -30.1 -24.0 -56.1 -41.0 -8.9 -13.8 -35.2 -15.6 -21.6 -14.3 -21.6 -21.6 -21.6
Other neoplasms Colorectal cancer Breast cancer Cirrhosis hepatitis C HIV/AIDS  Diarrhoeal diseases Lower respiratory infections Neonatal preterm birth Measles Tuberculosis Neonatal encephalopathy Malaria Other neonatal disorders Ischaemic heart disease Cerebrovascular disease Cerebrovascular disease Congenital anomalies Tetanus COPD Protein-energy malnutrition Meningitis Road injuries Drowning Intestinal infectious Neonatal sepsis Self-harm Neonatal haemolytical disorders	35 Meningitis 39 Other cardiovascular diseases 45 Protein-energy malnutrition 59 Measles  1 Lower respiratory infections 2 Diarrhoeal diseases 3 HIV/AID5 4 Neonatal preterm birth 5 Ischaemic heart disease 6 Malaria 7 Neonatal encephalopathy 8 Tuberculosis 9 Cerebrovascular disease 10 Other neonatal disorders 11 Congenital anomalies 12 Road injuries 13 COPD 14 Measles 15 Self-harm 16 Meningitis 17 Neonatal sepsis 18 Protein-energy malnutritior 19 Intestinal infectious 20 Drowning 21 Chronic kidney disease	-34·0 -37·8 654·1 -22·2 56·1 31·2 -3·4 -22·3 32·6 -16·5 3·4 35·1 3·5 -64·3 22·0 -18·6 1·3 -35·3 -19·3 -26·7 30·3	-54·2 454·9 -42·7 -42·9 -3·5 -28·9 -42·9 -2·5 -38·5 -23·9 -0·6 -23·9 -0·6 -23·9 -0·6 -23·9 -40·1 -25·4 -52·4 -6-46·1 -4·1	-45·2 440·6 -28·9 2·5 12·5 -11·7 -46·7 -11·7 -23·7 -7·7 1·2 -32·0 -68·8 -13·2 -30·8 -7·6 -43·1 -34·3 -37·9 -7·6		38 Rheumatic heart disease 41 Meningitis 57 Protein-energy malnutrition 92 Measles  1 Ischaemic heart disease 2 Lower respiratory infections 3 Diarrhoeal diseases 4 Malaria 5 Cerebrovascular disease 6 Neonatal preterm birth 7 Neonatal encephalopathy 8 HIV/AIDS 9 Tuberculosis 10 Road injuries 11 COPD 12 Congenital anomalies 13 Other neonatal disorders 14 Self-harm 15 Meningitis 16 Neonatal sepsis 17 Diabetes 18 Chronic kidney disease 19 Intestinal infectious 20 Drowning	27-9 -38-4 -40-9 -21-8 10-4 -31-8 -25-9 -46-3 -27-0 6-4 13-1 -13-6 -36-8 -0-0 -17-0 -16-3 36-7 16-6 120-2 -30-5 -34-1	-47·1 -49·3 -33·0 -33·0 -41·5 -36·4 -53·9 -37·4 -8·8 -3·0 -25·9 -45·8 -28·2 17·2 0.0 -31·6 -40·4 -43·5	-37.7 -44.4 -25.8 -30.1 -24.0 -56.1 -41.0 -8.9 -14.5 -13.8 -35.2 -21.6 -21.6 -14.3 5.5 -6.0 -26.8 -35.2 -35.2 -36.2 -36.2 -36.2 -36.2 -36.3 -36.2 -36.3 -36.3 -36.2 -36.3 -36.3 -36.3 -36.3 -36.3 -36.3 -36.3 -36.3 -36.3 -36.3 -36.3 -36.3 -36.3 -36.3 -36.3 -36.3 -36.3 -36.3 -36.3 -36.3 -36.3 -36.3 -36.3 -36.3 -36.3 -36.3 -36.3 -36.3 -36.3 -36.3 -36.3 -36.3 -36.3 -36.3 -36.3 -36.3 -36.3 -36.3 -36.3 -36.3 -36.3 -36.3 -36.3 -36.3 -36.3 -36.3 -36.3 -36.3 -36.3 -36.3 -36.3 -36.3 -36.3 -36.3 -36.3 -36.3 -36.3 -36.3 -36.3 -36.3 -36.3 -36.3 -36.3 -36.3 -36.3 -36.3 -36.3 -36.3 -36.3 -36.3 -36.3 -36.3 -36.3 -36.3 -36.3 -36.3 -36.3 -36.3 -36.3 -36.3 -36.3 -36.3 -36.3 -36.3 -36.3 -36.3 -36.3 -36.3 -36.3 -36.3 -36.3 -36.3 -36.3 -36.3 -36.3 -36.3 -36.3 -36.3 -36.3 -36.3 -36.3 -36.3 -36.3 -36.3 -36.3 -36.3 -36.3 -36.3 -36.3 -36.3 -36.3 -36.3 -36.3 -36.3 -36.3 -36.3 -36.3 -36.3 -36.3 -36.3 -36.3 -36.3 -36.3 -36.3 -36.3 -36.3 -36.3 -36.3 -36.3 -36.3 -36.3 -36.3 -36.3 -36.3 -36.3 -36.3 -36.3 -36.3 -36.3 -36.3 -36.3 -36.3 -36.3 -36.3 -36.3 -36.3 -36.3 -36.3 -36.3 -36.3 -36.3 -36.3 -36.3 -36.3 -36.3 -36.3 -36.3 -36.3 -36.3 -36.3 -36.3 -36.3 -36.3 -36.3 -36.3 -36.3 -36.3 -36.3 -36.3 -36.3 -36.3 -36.3 -36.3 -36.3 -36.3 -36.3 -36.3 -36.3 -36.3 -36.3 -36.3 -36.3 -36.3 -36.3 -36.3 -36.3 -36.3 -36.3 -36.3 -36.3 -36.3 -36.3 -36.3 -36.3 -36.3 -36.3 -36.3 -36.3 -36.3 -36.3 -36.3 -36.3 -36.3 -36.3 -36.3 -36.3 -36.3 -36.3 -36.3 -36.3 -36.3 -36.3 -36.3 -36.3 -36.3 -36.3 -36.3 -36.3 -36.3 -36.3 -36.3 -36.3 -36.3 -36.3 -36.3 -36.3 -36.3 -36.3 -36.3 -36.3 -36.3 -36.3 -36.3 -36.3 -36.3 -36.3 -36.3 -36.3 -36.3 -36.3 -36.3 -36.3 -36.3 -36.3 -36.3 -36.3 -36.3 -36.3 -36.3 -36.3 -36.3 -36.3 -36.3 -36.3 -36.3 -36.3 -36.3 -36.3 -36.3 -36.3 -36.3 -36.3 -36.3 -36.3 -36.3
Other neoplasms Colorectal cancer Breast cancer Cirrhosis hepatitis C HIV/AIDS  Diarrhoeal diseases Lower respiratory infections Neonatal preterm birth Measles Tuberculosis Neonatal encephalopathy Malaria Other neonatal disorders Ischaemic heart disease Cerebrovascular disease Cerebrovascular disease Cerebrovascular disease Tetanus COPD Protein-energy malnutrition Meningitis Road injuries Drowning Intestinal infectious Neonatal sepsis Self-harm Neonatal haemolytical disorders Asthma	35 Meningitis 39 Other cardiovascular diseases 45 Protein-energy malnutrition 59 Measles  1 Lower respiratory infections 2 Diarrhoeal diseases 3 HIV/AIDS 4 Neonatal preterm birth 5 Ischaemic heart disease 6 Malaria 7 Neonatal encephalopathy 8 Tuberculosis 9 Cerebrovascular disease 10 Other neonatal disorders 11 Congenital anomalies 12 Road injuries 13 COPD 14 Measles 15 Self-harm 16 Meningitis 17 Neonatal sepsis 18 Protein-energy malnutrition 19 Intestinal infectious 20 Drowning 21 Chronic kidney disease 22 Diabetes	-34·0 -37·8 -654·1 -22·2 -56·1 -31·2 -34 -22·3 -32·6 -16·5 -3·4 -35·1 -3·5 -64·3 -22·0 -18·6 -1·3 -35·3 -19·3 -26·7 -30·3 -95·0	-54·2 454·9 -42·7 14·9 -3·5 -28·9 -42·9 -2·5 -38·5 -23·9 -0·6 -23·9 -73·7 -10·3 -40·1 -25·4 -40·6 -40·1 -4·1 43·5	-45·2 440·6 -28·9 -28·9 12·5 -11·7 -46·7 -11·7 -27·7 -12 -32·0 -68·8 -7·6 -43·1 -34·3 -37·9 -7·6 31·4		38 Rheumatic heart disease 41 Meningitis 57 Protein-energy malnutrition 92 Measles  1 Ischaemic heart disease 2 Lower respiratory infections 3 Diarrhoeal diseases 4 Malaria 5 Cerebrovascular disease 6 Neonatal preterm birth 7 Neonatal encephalopathy 8 HIV/AIDS 9 Tuberculosis 10 Road injuries 11 COPD 12 Congenital anomalies 13 Other neonatal disorders 14 Self-harm 15 Meningitis 16 Neonatal sepsis 17 Diabetes 18 Chronic kidney disease 19 Intestinal infectious 20 Drowning 11 Protein-energy malnutrition 22 Falls	27-9 -38-4 -40-9 -21-8 -31-8 -25-9 -46-3 -27-0 6-4 13-1 -13-6 -36-8 0.0 -17-0 -16-3 36-7 16-6 -20-2 -30-5 -34-1 5-4	-47·1 -49·3 -33·0 -5·3 -41·5 -36·4 -53·9 -37·4 -8·8 -3·0 -25·9 -45·8 -14·2 -28·8 -28·2 17·2 0·0 -31·6 -40·4 -43·5 -9·6	-37.7 -44.4 -25.8 -16.5 -30.1 -24.0 -56.1 -41.0 -8.9 -11.5 -13.8 -35.2 -15.6 -14.3 -5.5 -6.0 -26.8 -35.2 -36.2 -36.2
Other neoplasms Colorectal cancer Breast cancer Cirrhosis hepatitis C HIV/AIDS  Diarrhoeal diseases Lower respiratory infections Neonatal preterm birth Measles Tuberculosis Neonatal encephalopathy Malaria Other neonatal disorders Ischaemic heart disease Cerebrovascular disease Congenital anomalies Tetanus COPD Protein-energy malnutrition Meningitis Road injuries Drowning Intestinal infectious Neonatal sepsis Self-harm Neonatal haemolytical disorders Asthma Whooping cough	35 Meningitis 39 Other cardiovascular diseases 45 Protein-energy malnutrition 59 Measles  1 Lower respiratory infections 2 Diarrhoeal diseases 3 HIV/AIDS 4 Neonatal preterm birth 5 Ischaemic heart disease 6 Malaria 7 Neonatal encephalopathy 8 Tuberculosis 9 Cerebrovascular disease 10 Other neonatal disorders 11 Congenital anomalies 12 Road injuries 13 COPD 14 Measles 15 Self-harm 16 Meningitis 17 Neonatal sepsis 18 Protein-energy malnutritior 19 Intestinal infectious 20 Drowning 21 Chronic kidney disease 22 Diabetes	-34·0 -37·8 654·1 -22·2 56·1 31·2 -3·4 -22·3 32·6 -16·5 3·4 35·1 3·5 -64·3 22·0 -18·6 13 3-35·3 -19·3 -26·7 30·3 95·0 -20·5	-54·2 454·9 -42·7 -42·9 -3·5 -28·9 -42·9 -2·5 -38·5 -23·9 -0·6 -23·9 -73·7 -10·3 -40·1 -25·4 -40·6 -46·1 -4·1 -4·1 -4·1 -4·1 -4·1 -4·1 -4·1 -4·1 -4·1 -4·1 -4·1 -4·1 -4·1 -4·1 -4·1 -4·1 -4·1 -4·1 -4·1 -4·1 -4·1 -4·1 -4·1 -4·1 -4·1 -4·1 -4·1 -4·1 -4·1 -4·1 -4·1 -4·1 -4·1 -4·1 -4·1 -4·1 -4·1 -4·1 -4·1 -4·1 -4·1 -4·1 -4·1 -4·1 -4·1 -4·1 -4·1 -4·1 -4·1 -4·1 -4·1 -4·1 -4·1 -4·1 -4·1 -4·1 -4·1 -4·1 -4·1 -4·1 -4·1 -4·1 -4·1 -4·1 -4·1 -4·1 -4·1 -4·1 -4·1	-45.2 440.6 -28.9 -28.9 -25. 12.5 -11.7 -46.7 -11.7 -23.7 -23.7 -23.0 -68.8 -13.2 -30.8 -7.6 -43.1 -34.3 -37.9 -7.6 31.4 -43.2		38 Rheumatic heart disease 41 Meningitis 57 Protein-energy malnutrition 92 Measles  1 Ischaemic heart disease 2 Lower respiratory infections 3 Diarrhoeal diseases 4 Malaria 5 Cerebrovascular disease 6 Neonatal preterm birth 7 Neonatal encephalopathy 8 HIV/AIDS 9 Tuberculosis 10 Road injuries 11 COPD 12 Congenital anomalies 13 Other neonatal disorders 14 Self-harm 15 Meningitis 16 Neonatal sepsis 17 Diabetes 18 Chronic kidney disease 19 Intestinal infectious 20 Drowning 21 Protein-energy malnutrition 22 Falls 23 Asthma	27-9 -38-4 -40-9 -21-8 10-4 -31-8 -25-9 -46-3 -27-0 6-4 13-1 -13-6 -36-8 0-0 -17-0 -16-3 36-7 16-6 -20-2 -30-5 -34-1 5-4 -7-9	-47·1 -49·3 -33·0 -33·0 -41·5 -36·4 -53·9 -37·4 -8·8 -3·0 -25·9 -45·8 -14·2 -28·8 -14·2 -28·2 17·2 0·0 -31·6 -40·4 -43·5 -9·6 -21·0	-37.7 -44.4 -25.8 -16.5 -30.1 -24.0 -56.1 -41.0 -41.0 -13.8 -35.2 -15.6 -21.6 -21.6 -21.6 -26.8 -35.2 -36.2 -36.2
Other neoplasms Colorectal cancer Breast cancer Cirrhosis hepatitis C HIV/AIDS  Diarrhoeal diseases Lower respiratory infections Neonatal preterm birth Measles Tuberculosis Neonatal encephalopathy Malaria Other neonatal disorders Ischaemic heart disease Cerebrovascular disease Congenital anomalies Tetanus COPD Protein-energy malnutrition Meningitis Road injuries Drowning Intestinal infectious Neonatal sepsis Self-harm Neonatal haemolytical disorders Asthma Whooping cough STDs	35 Meningitis 39 Other cardiovascular diseases 45 Protein-energy malnutrition 59 Measles  1 Lower respiratory infections 2 Diarrhoeal diseases 3 HIV/AID5 4 Neonatal preterm birth 5 Ischaemic heart disease 6 Malaria 7 Neonatal encephalopathy 8 Tuberculosis 9 Cerebrovascular disease 10 Other neonatal disorders 11 Congenital anomalies 12 Road injuries 13 COPD 14 Measles 15 Self-harm 16 Meningitis 17 Neonatal sepsis 18 Protein-energy malnutrition 19 Intestinal infectious 20 Drowning 21 Chronic kidney disease 22 Diabetes 23 Asthma 24 STDs	-34·0 -37·8 654·1 -22·2 56·1 31·2 -3·4 -22·3 32·6 -16·5 3·4 35·1 3·5 -64·3 22·0 -18·6 13 -35·3 -19·3 -26·7 30·3 95·0 -20·5 -14·1	-54·2 454·9 -42·7 14·9 -3·5 -28·9 -42·9 -2·5 -38·5 -23·9 -0·6 -23·9 -0·6 -23·9 -0·6 -23·9 -40·1 -25·4 -40·6 -46·1 -4·1 43·5 -41·5 -36·8	-45·2 440·6 -28·9 2·5 12·5 -11·7 -46·7 -11·7 -23·7 -7·7 1·2 -32·0 -68·8 -13·2 -30·8 -7·6 -43·1 -34·3 -37·9 -7·6 31·4 -43·2 -24·9		38 Rheumatic heart disease 41 Meningitis 57 Protein-energy malnutrition 92 Measles  1 Ischaemic heart disease 2 Lower respiratory infections 3 Diarrhoeal diseases 4 Malaria 5 Cerebrovascular disease 6 Neonatal preterm birth 7 Neonatal encephalopathy 8 HIV/AIDS 9 Tuberculosis 10 Road injuries 11 COPD 12 Congenital anomalies 13 Other neonatal disorders 14 Self-harm 15 Meningitis 16 Neonatal sepsis 17 Diabetes 18 Chronic kidney disease 19 Intestinal infectious 20 Drowning 21 Protein-energy malnutrition 22 Falls 23 Asthma 24 Conflict and terror	27-9 -38-4 -40-9 -21-8 10-4 -31-8 -25-9 -46-3 -27-0 6-4 13-1 -13-6 -17-0 -16-3 36-7 16-6 -20-2 -30-5 -34-1 -7-9 106-1	-47·1 -49·3 -33·0 -53 -41·5 -36·4 -53·9 -37·4 -8·8 -3·0 -25·9 -45·8 -14·2 -28·8 -28·2 17·2 -31·6 -40·4 -43·5 -9·6 -21·0 76·7	-37.7 -44.4 -25.8 -16.5 -30.1 -24.0 -56.1 -41.0 -8.9 -14.5 -13.8 -35.2 -15.6 -21.6 -21.6 -26.8 -35.2 -36.2 -36.2 -36.2 -36.2 -36.2 -36.2 -36.2 -36.2 -36.2 -36.2 -36.2 -36.2 -36.2 -36.2 -36.2 -36.2 -36.2 -36.2 -36.2 -36.2 -36.2 -36.2 -36.2 -36.2 -36.2 -36.2 -36.2 -36.2 -36.2 -36.2 -36.2 -36.2 -36.2 -36.2 -36.2 -36.2 -36.2 -36.2 -36.2 -36.2 -36.2 -36.2 -36.2 -36.2 -36.2 -36.2 -36.2 -36.2 -36.2 -36.2 -36.2 -36.2 -36.2 -36.2 -36.2 -36.2 -36.2 -36.2 -36.2 -36.2 -36.2 -36.2 -36.2 -36.2 -36.2 -36.2 -36.2 -36.2 -36.2 -36.2 -36.2 -36.2 -36.2 -36.2 -36.2 -36.2 -36.2 -36.2 -36.2 -36.2 -36.2 -36.2 -36.2 -36.2 -36.2 -36.2 -36.2 -36.2 -36.2 -36.2 -36.2 -36.2 -36.2 -36.2 -36.2 -36.2 -36.2 -36.2 -36.2 -36.2 -36.2 -36.2 -36.2 -36.2 -36.2 -36.2 -36.2 -36.2 -36.2 -36.2 -36.2 -36.2 -36.2 -36.2 -36.2 -36.2 -36.2 -36.2 -36.2 -36.2 -36.2 -36.2 -36.2 -36.2 -36.2 -36.2 -36.2 -36.2 -36.2 -36.2 -36.2 -36.2 -36.2 -36.2 -36.2 -36.2 -36.2 -36.2 -36.2 -36.2 -36.2 -36.2 -36.2 -36.2 -36.2 -36.2 -36.2 -36.2 -36.2 -36.2 -36.2 -36.2 -36.2 -36.2 -36.2 -36.2 -36.2 -36.2 -36.2 -36.2 -36.2 -36.2 -36.2 -36.2 -36.2 -36.2 -36.2 -36.2 -36.2 -36.2 -36.2 -36.2 -36.2 -36.2 -36.2 -36.2 -36.2 -36.2 -36.2 -36.2 -36.2 -36.2 -36.2 -36.2 -36.2 -36.2 -36.2 -36.2 -36.2 -36.2 -36.2 -36.2 -36.2 -36.2 -36.2 -36.2 -36.2 -36.2 -36.2 -36.2 -36.2 -36.2 -36.2 -36.2 -36.2 -36.2 -36.2 -36.2 -36.2 -36.2 -36.2 -36.2 -36.2 -36.2 -36.2 -36.2 -36.2 -36.2 -36.2 -36.2 -36.2 -36.2 -36.2 -36.2 -36.2 -36.2 -36.2 -36.2 -36.2 -36.2 -36.2 -36.2 -36.2 -36.2 -36.2 -36.2 -36.2 -36.2 -36.2 -36.2 -36.2 -36.2 -36.2 -36.2 -36.2 -36.2 -36.2 -36.2 -36.2 -36.2 -36.2 -36.2 -36.2 -36.2 -36.2 -36.2 -36.2 -36.2 -36.2 -36.2 -36.2 -36.2 -36.2 -36.2 -36.2 -36.2 -36.2 -36.2 -36.2 -36.2 -36.2 -36.2 -36.2 -36.2 -36.2 -36
Other neoplasms Colorectal cancer Breast cancer Cirrhosis hepatitis C HIV/AIDS  Diarrhoeal diseases Lower respiratory infections Neonatal preterm birth Measles Tuberculosis Neonatal encephalopathy Malaria Other neonatal disorders Ischaemic heart disease Cerebrovascular disease Congenital anomalies Tetanus COPD Protein-energy malnutrition Meningitis Road injuries Drowning Intestinal infectious Neonatal sepsis Self-harm Neonatal haemolytical disorders Asthma Whooping cough STDs Chronic kidney disease	35 Meningitis 39 Other cardiovascular diseases 45 Protein-energy malnutrition 59 Measles  1 Lower respiratory infections 2 Diarrhoeal diseases 3 HIV/AID5 4 Neonatal preterm birth 5 Ischaemic heart disease 6 Malaria 7 Neonatal encephalopathy 8 Tuberculosis 9 Cerebrovascular disease 10 Other neonatal disorders 11 Congenital anomalies 12 Road injuries 13 COPD 14 Measles 15 Self-harm 16 Meningitis 17 Neonatal sepsis 18 Protein-energy malnutrition 19 Intestinal infectious 20 Drowning 21 Chronic kidney disease 22 Diabetes 23 Asthma 24 \$TDs 25 Falls	-34·0 -37·8 654·1 -22·2 56·1 31·2 -3·4 -22·3 32·6 -16·5 3·4 35·1 22·0 -18·6 1·3 22·0 -18·6 1·3 30·3 95·0 -20·5 -14·1 12·7	-54·2 454·9 -42·7 -42·9 -3·5 -28·9 -42·9 -2·5 -38·5 -23·9 -0·6 -23·9 -0·6 -23·9 -0·6 -23·9 -40·1 -25·4 -52·4 -52·4 -40·6 -46·1 -41·9 -41·9 -41·9 -41·9 -41·9 -41·9 -41·9 -41·9 -41·9 -41·9 -41·9 -41·9 -3·5 -40·8 -41·9 -41·9 -41·9 -41·9 -41·9 -41·9 -41·9 -41·9 -41·9 -41·9 -41·9 -41·9 -41·9 -41·9 -41·9 -41·9 -41·9 -41·9 -41·9 -41·9 -41·9 -41·9 -41·9 -41·9 -41·9 -41·9 -41·9 -41·9 -41·9 -41·9 -41·9 -41·9 -41·9 -41·9 -41·9 -41·9 -41·9 -41·9 -41·9 -41·9 -41·9 -41·9 -41·9 -41·9 -41·9 -41·9 -41·9 -41·9 -41·9 -41·9 -41·9 -41·9 -41·9 -41·9 -41·9 -41·9 -41·9 -41·9 -41·9 -41·9 -41·9 -41·9 -41·9 -41·9 -41·9 -41·9 -41·9 -41·9 -41·9 -41·9 -41·9 -41·9 -41·9 -41·9 -41·9 -41·9 -41·9 -41·9 -41·9 -41·9 -41·9 -41·9 -41·9 -41·9 -41·9 -41·9 -41·9 -41·9 -41·9 -41·9 -41·9 -41·9 -41·9 -41·9 -41·9 -41·9 -41·9 -41·9 -41·9 -41·9 -41·9 -41·9 -41·9 -41·9 -41·9 -41·9 -41·9 -41·9 -41·9 -41·9 -41·9 -41·9 -41·9 -41·9 -41·9 -41·9 -41·9 -41·9 -41·9 -41·9 -41·9 -41·9 -41·9 -41·9 -41·9 -41·9 -41·9 -41·9 -41·9 -41·9 -41·9 -41·9 -41·9 -41·9 -41·9 -41·9 -41·9 -41·9 -41·9 -41·9 -41·9 -41·9 -41·9 -41·9 -41·9 -41·9 -41·9 -41·9 -41·9 -41·9 -41·9 -41·9 -41·9 -41·9 -41·9 -41·9 -41·9 -41·9 -41·9 -41·9 -41·9 -41·9 -41·9 -41·9 -41·9 -41·9 -41·9 -41·9 -41·9 -41·9 -41·9 -41·9 -41·9 -41·9 -41·9 -41·9 -41·9 -41·9 -41·9 -41·9 -41·9 -41·9 -41·9 -41·9 -41·9 -41·9 -41·9 -41·9 -41·9 -41·9 -41·9 -41·9 -41·9 -41·9 -41·9 -41·9 -41·9 -41·9 -41·9 -41·9 -41·9 -41·9 -41·9 -41·9 -41·9 -41·9 -41·9 -41·9 -41·9 -41·9 -41·9 -41·9 -41·9 -41·9 -41·9 -41·9 -41·9 -41·9 -41·9 -41·9 -41·9 -41·9 -41·9 -41·9 -41·9 -41·9 -41·9 -41·9 -41·9 -41·9 -41·9 -41·9 -41·9 -41·9 -41·9 -41·9 -41·9 -41·9 -41·9 -41·9 -41·9 -41·9 -41·9 -41·9 -41·9 -41·9 -41·9 -41·9 -41·9 -41·9 -41·9 -41·9 -41·9 -41·9 -41·9 -41·9 -41·9 -	-45.2 440.6 -28.9 2.5 12.5 -11.7 -46.7 -11.7 -23.7 -7.7 1.2 -32.0 -68.8 -13.2 -30.8 -7.6 -43.1 -34.3 -37.9 -7.6 31.4 -43.2 -24.9 -10.9		38 Rheumatic heart disease 41 Meningitis 57 Protein-energy malnutrition 92 Measles  1 Ischaemic heart disease 2 Lower respiratory infections 3 Diarrhoeal diseases 4 Malaria 5 Cerebrovascular disease 6 Neonatal preterm birth 7 Neonatal encephalopathy 8 HIV/AIDS 9 Tuberculosis 10 Road injuries 11 COPD 12 Congenital anomalies 13 Other neonatal disorders 14 Self-harm 15 Meningitis 16 Neonatal sepsis 17 Diabetes 18 Chronic kidney disease 19 Intestinal infectious 20 Drowning 21 Protein-energy malnutrition 22 Falls 23 Asthma 24 Conflict and terror	27-9 -38-4 -40-9 -21-8 10-4 -31-8 -25-9 -46-3 -27-0 6-4 13-1 -13-6 -36-8 0-0 -17-0 -16-3 36-7 16-6 -20-2 -30-5 -34-1 5-4 -7-9	-47·1 -49·3 -33·0 -5·3 -41·5 -36·4 -53·9 -37·4 -8·8 -3·0 -25·9 -45·8 -48·2 -14·2 -28·2 -17·2 -0.0 -31·6 -40·4 -43·5 -9·6 -76·7 -9·5	-37.7 -44.4 -25.8 -16.5 -30.1 -24.0 -56.1 -41.0 -41.0 -4.5 -13.8 -35.2 -14.5 -12.6 -14.3 -5.5 -6.0 -21.6 -14.3 -35.2 -6.0 -2.2 -9.4 -2.7.2 -36.2 -9.4 -9.8
Other neoplasms Colorectal cancer Breast cancer Cirrhosis hepatitis C HIV/AIDS  Diarrhoeal diseases Lower respiratory infections Neonatal preterm birth Measles Tuberculosis Neonatal encephalopathy Malaria Other neonatal disorders Ischaemic heart disease Cerebrovascular disease Congenital anomalies Tetanus COPD Protein-energy malnutrition Meningitis Road injuries Drowning Intestinal infectious Neonatal sepsis Self-harm Neonatal haemolytical disorders Asthma Whooping cough STDs Chronic kidney disease	35 Meningitis 39 Other cardiovascular diseases 45 Protein-energy malnutrition 59 Measles  1 Lower respiratory infections 2 Diarrhoeal diseases 3 HIV/AID5 4 Neonatal preterm birth 5 Ischaemic heart disease 6 Malaria 7 Neonatal encephalopathy 8 Tuberculosis 9 Cerebrovascular disease 10 Other neonatal disorders 11 Congenital anomalies 12 Road injuries 13 COPD 14 Measles 15 Self-harm 16 Meningitis 17 Neonatal sepsis 18 Protein-energy malnutrition 19 Intestinal infectious 20 Drowning 21 Chronic kidney disease 22 Diabetes 23 Asthma 24 STDs	-34·0 -37·8 -654·1 -22·2 -56·1 -31·2 -3·4 -22·3 -3·4 -35·1 -3·5 -64·3 -22·0 -18·6 -1·3 -26·7 -30·3 -95·0 -20·5 -14·1 -12·7	-54·2 454·9 -42·7 14·9 -3·5 -28·9 -42·9 -2·5 -38·5 -23·9 -0·6 -23·9 -0·6 -23·9 -0·6 -23·9 -40·1 -25·4 -40·6 -46·1 -4·1 43·5 -41·5 -36·8	-45·2 440·6 -28·9 2·5 12·5 -11·7 -46·7 -11·7 -23·7 -7·7 1·2 -32·0 -68·8 -13·2 -30·8 -7·6 -43·1 -34·3 -37·9 -7·6 31·4 -43·2 -24·9		38 Rheumatic heart disease 41 Meningitis 57 Protein-energy malnutrition 92 Measles  1 Ischaemic heart disease 2 Lower respiratory infections 3 Diarrhoeal diseases 4 Malaria 5 Cerebrovascular disease 6 Neonatal preterm birth 7 Neonatal encephalopathy 8 HIV/AIDS 9 Tuberculosis 10 Road injuries 11 COPD 12 Congenital anomalies 13 Other neonatal disorders 14 Self-harm 15 Meningitis 16 Neonatal sepsis 17 Diabetes 18 Chronic kidney disease 19 Intestinal infectious 20 Drowning 21 Protein-energy malnutrition 22 Falls 23 Asthma 24 Conflict and terror	27-9 -38-4 -40-9 -21-8 10-4 -31-8 -25-9 -46-3 -27-0 6-4 13-1 -13-6 -17-0 -16-3 36-7 16-6 -20-2 -30-5 -34-1 -7-9 106-1	-47·1 -49·3 -33·0 -53 -41·5 -36·4 -53·9 -37·4 -8·8 -3·0 -25·9 -45·8 -14·2 -28·8 -28·2 17·2 -31·6 -40·4 -43·5 -9·6 -21·0 76·7	-37.7 -44.4 -25.8 -16.5 -30.1 -24.0 -56.1 -41.0 -8.9 -14.5 -13.8 -35.2 -15.6 -21.6 -21.6 -26.8 -35.2 -36.2 -36.2 -36.2 -36.2 -36.2 -36.2 -36.2 -36.2 -36.2 -36.2 -36.2 -36.2 -36.2 -36.2 -36.2 -36.2 -36.2 -36.2 -36.2 -36.2 -36.2 -36.2 -36.2 -36.2 -36.2 -36.2 -36.2 -36.2 -36.2 -36.2 -36.2 -36.2 -36.2 -36.2 -36.2 -36.2 -36.2 -36.2 -36.2 -36.2 -36.2 -36.2 -36.2 -36.2 -36.2 -36.2 -36.2 -36.2 -36.2 -36.2 -36.2 -36.2 -36.2 -36.2 -36.2 -36.2 -36.2 -36.2 -36.2 -36.2 -36.2 -36.2 -36.2 -36.2 -36.2 -36.2 -36.2 -36.2 -36.2 -36.2 -36.2 -36.2 -36.2 -36.2 -36.2 -36.2 -36.2 -36.2 -36.2 -36.2 -36.2 -36.2 -36.2 -36.2 -36.2 -36.2 -36.2 -36.2 -36.2 -36.2 -36.2 -36.2 -36.2 -36.2 -36.2 -36.2 -36.2 -36.2 -36.2 -36.2 -36.2 -36.2 -36.2 -36.2 -36.2 -36.2 -36.2 -36.2 -36.2 -36.2 -36.2 -36.2 -36.2 -36.2 -36.2 -36.2 -36.2 -36.2 -36.2 -36.2 -36.2 -36.2 -36.2 -36.2 -36.2 -36.2 -36.2 -36.2 -36.2 -36.2 -36.2 -36.2 -36.2 -36.2 -36.2 -36.2 -36.2 -36.2 -36.2 -36.2 -36.2 -36.2 -36.2 -36.2 -36.2 -36.2 -36.2 -36.2 -36.2 -36.2 -36.2 -36.2 -36.2 -36.2 -36.2 -36.2 -36.2 -36.2 -36.2 -36.2 -36.2 -36.2 -36.2 -36.2 -36.2 -36.2 -36.2 -36.2 -36.2 -36.2 -36.2 -36.2 -36.2 -36.2 -36.2 -36.2 -36.2 -36.2 -36.2 -36.2 -36.2 -36.2 -36.2 -36.2 -36.2 -36.2 -36.2 -36.2 -36.2 -36.2 -36.2 -36.2 -36.2 -36.2 -36.2 -36.2 -36.2 -36.2 -36.2 -36.2 -36.2 -36.2 -36.2 -36.2 -36.2 -36.2 -36.2 -36.2 -36.2 -36.2 -36.2 -36.2 -36.2 -36.2 -36.2 -36.2 -36.2 -36.2 -36.2 -36.2 -36.2 -36.2 -36.2 -36.2 -36.2 -36.2 -36.2 -36.2 -36.2 -36.2 -36.2 -36.2 -36.2 -36.2 -36.2 -36.2 -36.2 -36.2 -36.2 -36.2 -36.2 -36.2 -36.2 -36.2 -36.2 -36.2 -36.2 -36.2 -36.2 -36.2 -36.2 -36.2 -36.2 -36.2 -36.2 -36.2 -36.2 -36.2 -36.2 -36.2 -36.2 -36.2 -36.2 -36.2 -36.2 -36.2 -36.2 -36.2 -36.2 -36.2 -36.2 -36.2 -36.2 -36.2 -36.2 -36
Other neoplasms Colorectal cancer Breast cancer Cirrhosis hepatitis C HIV/AIDS  Diarrhoeal diseases Lower respiratory infections Neonatal preterm birth Measles Tuberculosis Neonatal encephalopathy Malaria Other neonatal disorders Ischaemic heart disease Cerebrovascular disease Cerebrovascular disease Cerebrovascular disease Tetanus COPD Protein-energy malnutrition Meningitis Road injuries Drowning Intestinal infectious Neonatal sepsis Self-harm Neonatal haemolytical disorders Asthma Whooping cough STDs Chronic kidney disease Hepatitis	35 Meningitis 39 Other cardiovascular diseases 45 Protein-energy malnutrition 59 Measles  1 Lower respiratory infections 2 Diarrhoeal diseases 3 HIV/AID5 4 Neonatal preterm birth 5 Ischaemic heart disease 6 Malaria 7 Neonatal encephalopathy 8 Tuberculosis 9 Cerebrovascular disease 10 Other neonatal disorders 11 Congenital anomalies 12 Road injuries 13 COPD 14 Measles 15 Self-harm 16 Meningitis 17 Neonatal sepsis 18 Protein-energy malnutritior 19 Intestinal infectious 20 Drowning 21 Chronic kidney disease 22 Diabetes 23 Asthma 24 STDs 25 Falls 26 Neonatal haemolytical disorders	-34·0 -37·8 -654·1 -22·2 -56·1 -31·2 -3·4 -22·3 -32·6 -16·5 -3·4 -35·1 -64·3 -22·0 -18·6 -13 -35·3 -19·3 -19·3 -26·7 -30·3 -95·0 -20·5 -14·1 -12·7 -37·5	-54·2 454·9 -42·7 -42·9 -2·5 -28·9 -2·5 -38·5 -23·9 -0·6 -23·9 -7·7 -10·3 -40·1 -25·4 -52·4 -40·6 -46·1 -4·1 43·5 -41·5 -41·5 -41·5 -41·5 -41·5 -41·5 -41·5 -41·5 -41·5 -41·5 -41·5 -41·5 -41·5 -41·5 -41·5 -41·5 -41·5 -41·5 -41·5 -41·5 -41·5 -41·5 -41·5 -41·5 -41·5 -41·5 -41·5 -41·5 -41·5 -41·5 -41·5 -41·5 -41·5 -41·5 -41·5 -41·5 -41·5 -41·5 -41·5 -41·5 -41·5 -41·5 -41·5 -41·5 -41·5 -41·5 -41·5 -41·5 -41·5 -41·5 -41·5 -41·5 -41·5 -41·5 -41·5 -41·5 -41·5 -41·5 -41·5 -41·5 -41·5 -41·5 -41·5 -41·5 -41·5 -41·5 -41·5 -41·5 -41·5 -41·5 -41·5 -41·5 -41·5 -41·5 -41·5 -41·5 -41·5 -41·5 -41·5 -41·5 -41·5 -41·5 -41·5 -41·5 -41·5 -41·5 -41·5 -41·5 -41·5 -41·5 -41·5 -41·5 -41·5 -41·5 -41·5 -41·5 -41·5 -41·5 -41·5 -41·5 -41·5 -41·5 -41·5 -41·5 -41·5 -41·5 -41·5 -41·5 -41·5 -41·5 -41·5 -41·5 -41·5 -41·5 -41·5 -41·5 -41·5 -41·5 -41·5 -41·5 -41·5 -41·5 -41·5 -41·5 -41·5 -41·5 -41·5 -41·5 -41·5 -41·5 -41·5 -41·5 -41·5 -41·5 -41·5 -41·5 -41·5 -41·5 -41·5 -41·5 -41·5 -41·5 -41·5 -41·5 -41·5 -41·5 -41·5 -41·5 -41·5 -41·5 -41·5 -41·5 -41·5 -41·5 -41·5 -41·5 -41·5 -41·5 -41·5 -41·5 -41·5 -41·5 -41·5 -41·5 -41·5 -41·5 -41·5 -41·5 -41·5 -41·5 -41·5 -41·5 -41·5 -41·5 -41·5 -41·5 -41·5 -41·5 -41·5 -41·5 -41·5 -41·5 -41·5 -41·5 -41·5 -41·5 -41·5 -41·5 -41·5 -41·5 -41·5 -41·5 -41·5 -41·5 -41·5 -41·5 -41·5 -41·5 -41·5 -41·5 -41·5 -41·5 -41·5 -41·5 -41·5 -41·5 -41·5 -41·5 -41·5 -41·5 -41·5 -41·5 -41·5 -41·5 -41·5 -41·5 -41·5 -41·5 -41·5 -41·5 -41·5 -41·5 -41·5 -41·5 -41·5 -41·5 -41·5 -41·5 -41·5 -41·5 -41·5 -41·5 -41·5 -41·5 -41·5 -41·5 -41·5 -41·5 -41·5 -41·5 -41·5 -41·5 -41·5 -41·5 -41·5 -41·5 -41·5 -41·5 -41·5 -41·5 -41·5 -41·5 -41·5 -41·5 -41·5 -41·5 -41·5 -41·5 -41·5 -41·5 -41·5 -41·5 -41·5 -41·5 -41·5 -41·5 -41·5 -41·5 -41·5 -41·5 -41·5 -41·5 -41·5 -	-45.2 440.6 -28.9 2.5 12.5 -11.7 -46.7 -11.7 -23.7 -7.7 1.2 -32.0 -68.8 -13.2 -30.8 -7.6 -43.1 -34.3 -37.9 -7.6 31.4 -43.2 -24.9 -10.9 -43.0		38 Rheumatic heart disease 41 Meningitis 57 Protein-energy malnutrition 92 Measles  1 Ischaemic heart disease 2 Lower respiratory infections 3 Diarrhoeal diseases 4 Malaria 5 Cerebrovascular disease 6 Neonatal preterm birth 7 Neonatal encephalopathy 8 HIV/AIDS 9 Tuberculosis 10 Road injuries 11 COPD 12 Congenital anomalies 13 Other neonatal disorders 14 Self-harm 15 Meningitis 16 Neonatal sepsis 17 Diabetes 18 Chronic kidney disease 18 Chronic kidney disease 19 Intestinal infectious 20 Drowning 21 Protein-energy malnutrition 22 Falls 23 Asthma 24 Conflict and terror 25 Interpersonal violence 26 Rheumatic heart disease	27-9 -38-4 -40-9 -21-8 10-4 -31-8 -25-9 -46-3 -27-0 6-4 13-1 -13-6 -36-8 0-0 -17-0 -16-3 36-7 16-6 -36-8 -36-7 16-6 -36-8 -36-7 16-6 -36-8 -36-7 16-6 -36-8 -36-7 16-6 -36-8 -36-7 16-6 -36-8 -36-7 16-6 -36-8 -36-7 16-6 -36-8 -36-7 16-6 -36-8 -36-7 16-6 -36-8 -36-7 16-6 -36-8 -36-7 16-6 -36-8 -36-7 16-6 -36-8 -36-7 16-1 -5-5 -14-0	-47·1 -49·3 -33·0 -33·0 -41·5 -36·4 -53·9 -37·4 -8·8 -3·0 -25·9 -45·8 -14·2 -18·8 -28·2 17·2 0.0 -31·6 -40·4 -43·5 -9·6 -21·0 -9·5 -9·5 -26·3	-37.7 -44.4 -25.8 -26.5 -30.1 -24.0 -56.1 -41.0 -8.9 -14.5 -13.8 -35.2 -21.6 -21.6 -14.3 -5.5 -6.0 -26.8 -35.2 -36.2 -9.4 -27.2 82.4 -9.4 -9.8
Other neoplasms Colorectal cancer Breast cancer Cirrhosis hepatitis C HIV/AIDS  Diarrhoeal diseases Lower respiratory infections Neonatal preterm birth Measles Tuberculosis Neonatal encephalopathy Malaria Other neonatal disorders Ischaemic heart disease Cerebrovascular disease Cerebrovascular disease Cengenital anomalies Tetanus COPD Protein-energy malnutrition Meningitis Road injuries Drowning Intestinal infectious Neonatal sepsis Self-harm Neonatal haemolytical disorders Asthma Whooping cough STDs Chronic kidney disease Hepatitis Falls	35 Meningitis 39 Other cardiovascular disease: 45 Protein-energy malnutrition 59 Measles  1 Lower respiratory infections 2 Diarrhoeal diseases 3 HIV/AIDS 4 Neonatal preterm birth 5 Ischaemic heart disease 6 Malaria 7 Neonatal encephalopathy 8 Tuberculosis 9 Cerebrovascular disease 10 Other neonatal disorders 11 Congenital anomalies 12 Road injuries 13 COPD 14 Measles 15 Self-harm 16 Meningitis 17 Neonatal sepsis 18 Protein-energy malnutritior 19 Intestinal infectious 20 Drowning 21 Chronic kidney disease 22 Diabetes 23 Asthma 24 STDs 25 Falls 26 Neonatal haemolytical disorders 27 Interpersonal violence	-34·0 -37·8 654·1 -22·2 56·1 31·2 -3·4 -22·3 32·6 -16·5 3·4 -35·1 3·5 -64·3 22·0 -18·6 13 -35·3 -19·3 -26·7 30·3 95·0 -20·5 -14·1 12·7 3-37·5 36·1	-54·2 454·9 -42·7 -42·7 -43·5 -28·9 -42·9 -2·5 -38·5 -23·9 -0·6 -23·9 -73·7 -10·3 -40·1 -25·4 -40·6 -41·1 -41·1 -43·5 -41·5 -36·8 -36·8 -36·9 -36·0 -36·0 -36·0 -36·0 -36·0 -36·0 -36·0 -36·0 -36·0 -36·0 -36·0 -36·0 -36·0 -36·0 -36·0 -36·0 -36·0 -36·0 -36·0 -36·0 -36·0 -36·0 -36·0 -36·0	-45.2 440.6 -28.9 2.5 12.5 -11.7 -46.7 -11.7 -27.7 12 -32.0 -68.8 -7.6 -43.1 -34.3 -37.9 -7.6 31.4 -43.2 -24.9 -10.9 -43.0 -1.7		38 Rheumatic heart disease 41 Meningitis 57 Protein-energy malnutrition 92 Measles  1 Ischaemic heart disease 2 Lower respiratory infections 3 Diarrhoeal diseases 4 Malaria 5 Cerebrovascular disease 6 Neonatal preterm birth 7 Neonatal encephalopathy 8 HIV/AIDS 9 Tuberculosis 10 Road injuries 11 COPD 12 Congenital anomalies 13 Other neonatal disorders 14 Self-harm 15 Meningitis 16 Neonatal sepsis 17 Diabetes 18 Chronic kidney disease 19 Intestinal infectious 20 Drowning 21 Protein-energy malnutrition 22 Falls 23 Asthma 24 Conflict and terror 25 Interpersonal violence 26 Rheumatic heart disease 27 Lung cancer	27-9 -38-4 -40-9 -21-8 10-4 -31-8 -25-9 -6-4 13-1 -13-6 -36-8 0-0 -17-0 -16-3 36-7 16-6 -20-2 -30-5 -34-1 -5-4 -7-9 106-1 -5-5 -14-0 33-0	-47·1 -49·3 -33·0 -5·3 -41·5 -36·4 -53·9 -37·4 -30 -25·9 -45·8 -14·2 -00 -31·6 -40·4 -43·5 -9·6 -21·0 76·7 -9·5 -26·3 14·1	-37.7 -44.4 -25.8 -30.1 -24.0 -56.1 -41.0 -56.1 -41.0 -35.2 -15.6 -14.3 -5.5 -6.0 -26.8 -35.2 -36.2 -36.2 -9.4 -27.2 82.4 -29.8 -29.8
Other neoplasms Colorectal cancer Breast cancer Cirrhosis hepatitis C HIV/AIDS  Diarrhoeal diseases Lower respiratory infections Neonatal preterm birth Measles Tuberculosis Neonatal encephalopathy Malaria Other neonatal disorders Ischaemic heart disease Cerebrovascular disease Congenital anomalies Tetanus COPD Protein-energy malnutrition Meningitis Road injuries Drowning Intestinal infectious Neonatal sepsis Self-harm Neonatal haemolytical disorders Asthma Whooping cough STDs Chronic kidney disease HIV/AIDS	35 Meningitis 39 Other cardiovascular diseases 45 Protein-energy malnutrition 59 Measles  1 Lower respiratory infections 2 Diarrhoeal diseases 3 HIV/AIDS 4 Neonatal preterm birth 5 Ischaemic heart disease 6 Malaria 7 Neonatal encephalopathy 8 Tuberculosis 9 Cerebrovascular disease 10 Other neonatal disorders 11 Congenital anomalies 12 Road injuries 13 COPD 14 Measles 15 Self-harm 16 Meningitis 17 Neonatal sepsis 18 Protein-energy malnutritior 19 Intestinal infectious 20 Drowning 21 Chronic kidney disease 22 Diabetes 23 Asthma 24 STDs 25 Falls 26 Neonatal haemolytical disorders 27 Interpersonal violence 28 Rheumatic heart disease	-34·0 -37·8 -56·1 -31·2 -3·4 -22·3 -32·6 -16·5 -3·4 -35·1 -3·5 -64·3 -22·0 -18·6 -19·3 -26·7 -30·3 -95·0 -20·5 -14·1 -3·9	-54·2 454·9 -42·7 14·9 -3·5 -28·9 -42·9 -2·5 -38·5 -23·9 -0·6 -3·7 -10·3 -40·1 -25·4 -40·6 -46·1 -4·1 43·5 -41·5 -36·8 -17·1 -50·2 -29·2	-45.2 440.6 -28.9 2.5 12.5 -11.7 -46.7 -11.7 -23.7 -7.7 1.2 -32.0 -68.8 -13.2 -30.8 -7.6 -43.1 -34.3 -37.9 -7.6 -43.2 -24.9 -10.9 -43.0 -17 -31.9		38 Rheumatic heart disease 41 Meningitis 57 Protein-energy malnutrition 92 Measles  1 Ischaemic heart disease 2 Lower respiratory infections 3 Diarrhoeal diseases 4 Malaria 5 Cerebrovascular disease 6 Neonatal preterm birth 7 Neonatal encephalopathy 8 HIV/AIDS 9 Tuberculosis 10 Road injuries 11 COPD 12 Congenital anomalies 13 Other neonatal disorders 14 Self-harm 15 Meningitis 16 Neonatal sepsis 17 Diabetes 18 Chronic kidney disease 19 Intestinal infectious 20 Drowning 21 Protein-energy malnutrition 22 Falls 23 Asthma 24 Conflict and terror 25 Interpersonal violence 26 Rheumatic heart disease 27 Lung cancer 28 Hypertensive heart disease	27-9 -38-4 -40-9 -21-8 10-4 -31-8 -25-9 -46-3 -27-0 6-4 13-1 -13-6 -36-8 0-0 -17-0 -16-3 36-7 16-6 -20-2 -30-5 -34-1 -5-4 -7-9 106-1 -5-5 -14-0 -33-0 -15-9	-47·1 -49·3 -33·0 -53·3 -41·5 -36·4 -53·9 -25·9 -45·8 -14·2 -28·8 -28·2 17·2 0·0 -31·6 -40·4 -43·5 -21·0 76·7 -9·5 -26·3 14·1 -0·6	-37.7 -44.4 -25.8 -16.5 -30.1 -24.0 -56.1 -56.1 -41.5 -13.8 -15.6 -21.6 -21.6 -21.6 -21.6 -20.8 -35.2 -36.2 -36.2 -36.2 -9.4 -27.2 82.4 -9.8 -9.8 -11.3
Other neoplasms Colorectal cancer Breast cancer Cirrhosis hepatitis C HIV/AIDS  Diarrhoeal diseases Lower respiratory infections Neonatal preterm birth Measles Tuberculosis Neonatal encephalopathy Malaria Other neonatal disorders Ischaemic heart disease Cerebrovascular disease Cengenital anomalies Tetanus COPD Protein-energy malnutrition Meningitis Road injuries Drowning Intestinal infectious Neonatal sepsis Self-harm Neonatal haemolytical disorders Asthma Whooping cough STDs Chronic kidney disease Hepatitis Falls HIV/AIDS Rheumatic heart disease	35 Meningitis 39 Other cardiovascular diseases 45 Protein-energy malnutrition 59 Measles  1 Lower respiratory infections 2 Diarrhoeal diseases 3 HIV/AID5 4 Neonatal preterm birth 5 Ischaemic heart disease 6 Malaria 7 Neonatal encephalopathy 8 Tuberculosis 9 Cerebrovascular disease 10 Other neonatal disorders 11 Congenital anomalies 12 Road injuries 13 COPD 14 Measles 15 Self-harm 16 Meningitis 17 Neonatal sepsis 18 Protein-energy malnutrition 19 Intestinal infectious 20 Drowning 21 Chronic kidney disease 22 Diabetes 23 Asthma 24 STDs 25 Falls 26 Neonatal haemolytical disorders 27 Interpersonal violence 28 Rheumatic heart disease 29 Hepatitis	-34·0 -37·8 -654·1 -22·2 -56·1 -31·2 -3·4 -22·3 -32·6 -16·5 -3·4 -35·1 -19·3 -26·7 -30·3 -26·7 -30·3 -26·7 -30·3 -19·3 -26·7 -30·3 -19·3 -26·7 -30·3 -10·7	-54·2 454·9 -42·7 14·9 -3·5 -28·9 -42·9 -0·6 -23·9 -0·6 -23·9 -0·6 -23·9 -0·6 -23·9 -0·6 -23·9 -0·6 -23·9 -0·6 -23·9 -0·6 -23·9 -0·6 -23·9 -0·6 -23·9 -0·6 -23·9 -0·6 -23·9 -0·6 -23·9 -0·6 -23·9 -0·6 -23·9 -0·6 -23·9 -0·6 -23·9 -0·6 -23·9 -0·6 -23·9 -0·6 -23·9 -0·6 -23·9 -0·6 -23·9 -0·6 -23·9 -40·1 -25·4 -40·6 -41·5 -36·8 -17·1 -54·0 -25·0 -20·0 -20·0 -20·0 -20·0 -20·0 -20·0 -20·0 -20·0 -20·0 -20·0 -20·0 -20·0 -20·0 -20·0 -20·0 -20·0 -20·0 -20·0 -20·0 -20·0 -20·0 -20·0 -20·0 -20·0 -20·0 -20·0 -20·0 -20·0 -20·0 -20·0 -20·0 -20·0 -20·0 -20·0 -20·0 -20·0 -20·0 -20·0 -20·0 -20·0 -20·0 -20·0 -20·0 -20·0 -20·0 -20·0 -20·0 -20·0 -20·0 -20·0 -20·0 -20·0 -20·0 -20·0 -20·0 -20·0 -20·0 -20·0 -20·0 -20·0 -20·0 -20·0 -20·0 -20·0 -20·0 -20·0 -20·0 -20·0 -20·0 -20·0 -20·0 -20·0 -20·0 -20·0 -20·0 -20·0 -20·0 -20·0 -20·0 -20·0 -20·0 -20·0 -20·0 -20·0 -20·0 -20·0 -20·0 -20·0 -20·0 -20·0 -20·0 -20·0 -20·0 -20·0 -20·0 -20·0 -20·0 -20·0 -20·0 -20·0 -20·0 -20·0 -20·0 -20·0 -20·0 -20·0 -20·0 -20·0 -20·0 -20·0 -20·0 -20·0 -20·0 -20·0 -20·0 -20·0 -20·0 -20·0 -20·0 -20·0 -20·0 -20·0 -20·0 -20·0 -20·0 -20·0 -20·0 -20·0 -20·0 -20·0 -20·0 -20·0 -20·0 -20·0 -20·0 -20·0 -20·0 -20·0 -20·0 -20·0 -20·0 -20·0 -20·0 -20·0 -20·0 -20·0 -20·0 -20·0 -20·0 -20·0 -20·0 -20·0 -20·0 -20·0 -20·0 -20·0 -20·0 -20·0 -20·0 -20·0 -20·0 -20·0 -20·0 -20·0 -20·0 -20·0 -20·0 -20·0 -20·0 -20·0 -20·0 -20·0 -20·0 -20·0 -20·0 -20·0 -20·0 -20·0 -20·0 -20·0 -20·0 -20·0 -20·0 -20·0 -20·0 -20·0 -20·0 -20·0 -20·0 -20·0 -20·0 -20·0 -20·0 -20·0 -20·0 -20·0 -20·0 -20·0 -20·0 -20·0 -20·0 -20·0 -20·0 -20·0 -20·0 -20·0 -20·0 -20·0 -20·0 -20·0 -20·0 -20·0 -20·0 -20·0 -20·0 -20·0 -20·0 -20·0 -20·0 -20·0 -20·0 -20·0 -20·0 -20·0 -20·0 -20·0 -20·0 -20·0 -20·0 -20·0 -20·0 -20·0 -20·0 -20·0 -20·0	-45.2 440.6 -28.9 2.5 12.5 -11.7 -46.7 -11.7 -23.7 -7.7 1.2 -32.0 -68.8 -13.2 -30.8 -7.6 -31.4 -34.3 -37.9 -7.6 31.4 -43.2 -24.9 -10.9 -43.0 -17 -31.9 -28.0		38 Rheumatic heart disease 41 Meningitis 57 Protein-energy malnutrition 92 Measles  1 Ischaemic heart disease 2 Lower respiratory infections 3 Diarrhoeal diseases 4 Malaria 5 Cerebrovascular disease 6 Neonatal preterm birth 7 Neonatal encephalopathy 8 HIV/AIDS 9 Tuberculosis 10 Road injuries 11 COPD 12 Congenital anomalies 13 Other neonatal disorders 14 Self-harm 15 Meningitis 16 Neonatal sepsis 17 Diabetes 18 Chronic kidney disease 19 Intestitual infectious 20 Drowning 21 Protein-energy malnutrition 22 Falls 23 Asthma 24 Conflict and terror 25 Interpersonal violence 26 Rheumatic heart disease 27 Lung cancer 28 Hypertensive heart disease 29 Cirrhosis hepatitis B	27-9 -38-4 -40-9 -21-8 10-4 -31-8 -25-9 -46-3 -27-0 6-4 13-1 -13-6 -36-8 0-0 -17-0 -16-3 36-7 16-6 -20-2 -30-5 -34-1 5-4 -7-9 106-1 5-5 -14-0 33-0 15-9	-47·1 -49·3 -33·0 -33·0 -5·3 -41·5 -36·4 -53·9 -3·0 -25·9 -45·8 -14·2 -28·8 -28·2 17·2 00 -31·6 -40·4 -43·5 -9·6 -26·3 -26·3 -26·3 -26·3 -26·3 -26·3 -26·3 -26·3 -26·3 -26·3 -26·3 -26·3 -26·3 -26·3 -26·3 -26·3 -26·3 -26·3	-37.7 -44.4 -25.8 -16.5 -30.1 -24.0 -56.1 -41.0 -8.9 -14.5 -13.8 -35.2 -14.6 -21.6 -21.6 -21.6 -35.2 -36.2 -9.4 -9.8 -9.8 -29.3 -14.1
Other neoplasms Colorectal cancer Breast cancer Cirrhosis hepatitis C HIV/AIDS  Diarrhoeal diseases Lower respiratory infections Neonatal preterm birth Measles Tuberculosis Neonatal encephalopathy Malaria Other neonatal disorders Ischaemic heart disease Cerebrovascular disease Cengenital anomalies Tetanus COPD Protein-energy malnutrition Meningitis Road injuries Drowning Intestinal infectious Neonatal sepsis Self-harm Neonatal haemolytical disorders Asthma Whooping cough STDs Chronic kidney disease Hepatitis Falls HIV/AIDS Rheumatic heart disease	35 Meningitis 39 Other cardiovascular diseases 45 Protein-energy malnutrition 59 Measles  1 Lower respiratory infections 2 Diarrhoeal diseases 3 HIV/AIDS 4 Neonatal preterm birth 5 Ischaemic heart disease 6 Malaria 7 Neonatal encephalopathy 8 Tuberculosis 9 Cerebrovascular disease 10 Other neonatal disorders 11 Congenital anomalies 12 Road injuries 13 COPD 14 Measles 15 Self-harm 16 Meningitis 17 Neonatal sepsis 18 Protein-energy malnutritior 19 Intestinal infectious 20 Drowning 21 Chronic kidney disease 22 Diabetes 23 Asthma 24 STDs 25 Falls 26 Neonatal haemolytical disorders 27 Interpersonal violence 28 Rheumatic heart disease	-34·0 -37·8 -56·1 -31·2 -3·4 -22·3 -3·4 -22·3 -3·6 -16·5 -3·4 -35·1 -3·5 -64·3 -20 -18·6 -19·3 -26·7 -30·3 -95·0 -20·5 -14·1 -3·9	-54·2 454·9 -42·7 14·9 -3·5 -28·9 -42·9 -2·5 -38·5 -23·9 -0·6 -3·7 -10·3 -40·1 -25·4 -40·6 -46·1 -4·1 43·5 -41·5 -36·8 -17·1 -50·2 -29·2	-45.2 440.6 -28.9 2.5 12.5 -11.7 -46.7 -11.7 -23.7 -7.7 1.2 -32.0 -68.8 -13.2 -30.8 -7.6 -43.1 -34.3 -37.9 -7.6 -43.2 -24.9 -10.9 -43.0 -17 -31.9		38 Rheumatic heart disease 41 Meningitis 57 Protein-energy malnutrition 92 Measles  1 Ischaemic heart disease 2 Lower respiratory infections 3 Diarrhoeal diseases 4 Malaria 5 Cerebrovascular disease 6 Neonatal preterm birth 7 Neonatal encephalopathy 8 HIV/AIDS 9 Tuberculosis 10 Road injuries 11 COPD 12 Congenital anomalies 13 Other neonatal disorders 14 Self-harm 15 Meningitis 16 Neonatal sepsis 17 Diabetes 18 Chronic kidney disease 19 Intestinal infectious 20 Drowning 21 Protein-energy malnutrition 22 Falls 23 Asthma 24 Conflict and terror 25 Interpersonal violence 26 Rheumatic heart disease 27 Lung cancer 28 Hypertensive heart disease	27-9 -38-4 -40-9 -21-8 10-4 -31-8 -25-9 -46-3 -27-0 6-4 13-1 -13-6 -36-8 0-0 -17-0 -16-3 36-7 16-6 -20-2 -30-5 -34-1 -5-4 -7-9 106-1 -5-5 -14-0 -33-0 -15-9	-47·1 -49·3 -33·0 -53·3 -41·5 -36·4 -53·9 -25·9 -45·8 -14·2 -28·8 -28·2 17·2 0·0 -31·6 -40·4 -43·5 -21·0 76·7 -9·5 -26·3 14·1 -0·6	-37.7 -44.4 -25.8 -16.5 -30.1 -24.0 -56.1 -3.8 -13.8 -13.8 -13.8 -14.5 -13.8 -21.6 -21.6 -21.6 -21.6 -21.6 -20.8 -35.2 -36.2 -36.2 -36.2 -36.2 -36.2 -36.2 -36.2 -36.2 -36.2 -36.2 -36.2 -36.2 -36.2 -36.2 -36.2 -36.2 -36.2 -36.2 -36.2 -36.2 -36.2 -36.2 -36.2 -36.2 -36.2 -36.2 -36.2 -36.2 -36.2 -36.2 -36.2 -36.2 -36.2 -36.2 -36.2 -36.2 -36.2 -36.2 -36.2 -36.2 -36.2 -36.2 -36.2 -36.2 -36.2 -36.2 -36.2 -36.2 -36.2 -36.2 -36.2 -36.2 -36.2 -36.2 -36.2 -36.2 -36.2 -36.2 -36.2 -36.2 -36.2 -36.2 -36.2 -36.2 -36.2 -36.2 -36.2 -36.2 -36.2 -36.2 -36.2 -36.2 -36.2 -36.2 -36.2 -36.2 -36.2 -36.2 -36.2 -36.2 -36.2 -36.2 -36.2 -36.2 -36.2 -36.2 -36.2 -36.2 -36.2 -36.2 -36.2 -36.2 -36.2 -36.2 -36.2 -36.2 -36.2 -36.2 -36.2 -36.2 -36.2 -36.2 -36.2 -36.2 -36.2 -36.2 -36.2 -36.2 -36.2 -36.2 -36.2 -36.2 -36.2 -36.2 -36.2 -36.2 -36.2 -36.2 -36.2 -36.2 -36.2 -36.2 -36.2 -36.2 -36.2 -36.2 -36.2 -36.2 -36.2 -36.2 -36.2 -36.2 -36.2 -36.2 -36.2 -36.2 -36.2 -36.2 -36.2 -36.2 -36.2 -36.2 -36.2 -36.2 -36.2 -36.2 -36.2 -36.2 -36.2 -36.2 -36.2 -36.2 -36.2 -36.2 -36.2 -36.2 -36.2 -36.2 -36.2 -36.2 -36.2 -36.2 -36.2 -36.2 -36.2 -36.2 -36.2 -36.2 -36.2 -36.2 -36.2 -36.2 -36.2 -36.2 -36.2 -36.2 -36.2 -36.2 -36.2 -36.2 -36.2 -36.2 -36.2 -36.2 -36.2 -36.2 -36.2 -36.2 -36.2 -36.2 -36.2 -36.2 -36.2 -36.2 -36.2 -36.2 -36.2 -36.2 -36.2 -36.2 -36.2 -36.2 -36.2 -36.2 -36.2 -36.2 -36.2 -36.2 -36.2 -36.2 -36.2 -36.2 -36.2 -36.2 -36.2 -36.2 -36.2 -36.2 -36.2 -36.2 -36.2 -36.2 -36.2 -36.2 -36.2 -36.2 -36.2 -36.2 -36.2 -36.2 -36.2 -36.2 -36.2 -36.2 -36.2 -36.2 -36.2 -36.2 -36.2 -36.2 -36.2 -36.2 -36.2 -36.2 -36.2 -36.2 -36.2 -36.2 -36.2 -36.2 -36.2 -36.2 -36.2 -36.2 -36.2 -36.2 -36.2 -36.2 -36.2 -36.2 -36.2 -36.2 -36.2 -36.2 -36.2 -36.2 -36.2 -36.2 -36.2 -36.2 -36.2 -36.2 -36.2 -36.2 -36.2 -36.2 -36.2 -36.2 -36.2 -36.2 -36.2 -36.2 -36.2 -36.2 -36.2 -36.2 -36.2 -36.2 -36.2 -36.2 -36.2 -36.2 -36.2 -36.2 -36.2 -36.2 -36.2 -36.2 -36.2 -36.2 -36.2 -36.2 -36.2 -36.2 -36.2 -36.2 -36.2 -36.2 -36.2 -36.2 -36.2 -36.2 -36.2 -36.2 -36.2 -36.2 -36.2 -36.2 -36.2 -36.2 -36.2 -
Other neoplasms Colorectal cancer Breast cancer Cirrhosis hepatitis C HIV/AIDS  Diarrhoeal diseases Lower respiratory infections Neonatal preterm birth Measles Tuberculosis Neonatal encephalopathy Malaria Other neonatal disorders Ischaemic heart disease Cerebrovascular disease Cengenital anomalies Tetanus COPD Protein-energy malnutrition Meningitis Road injuries Drowning Intestinal infectious Neonatal sepsis Self-harm Neonatal haemolytical disorders Asthma Whooping cough STDs Chronic kidney disease Hepatitis Falls HIV/AIDS Rheumatic heart disease Peptic ulcer disease Interpersonal violence	35 Meningitis 39 Other cardiovascular diseases 45 Protein-energy malnutrition 59 Measles  1 Lower respiratory infections 2 Diarrhoeal diseases 3 HIV/AIDS 4 Neonatal preterm birth 5 Ischaemic heart disease 6 Malaria 7 Neonatal encephalopathy 8 Tuberculosis 9 Cerebrovascular disease 10 Other neonatal disorders 11 Congenital anomalies 12 Road injuries 13 COPD 14 Measles 15 Self-harm 16 Meningitis 17 Neonatal sepsis 18 Protein-energy malnutritior 19 Intestinal infectious 20 Drowning 21 Chronic kidney disease 22 Diabetes 23 Asthma 24 STDs 25 Falls 26 Neonatal haemolytical disorders 27 Interpersonal violence 28 Rheumatic heart disease 29 Hepatitis 30 Whooping cough 31 Tetanus	-34·0 -37·8 -654·1 -22·2 -56·1 -31·2 -3·4 -22·3 -32·6 -16·5 -3·4 -35·1 -19·3 -26·7 -30·3 -26·7 -30·3 -26·7 -30·3 -19·3 -26·7 -30·3 -19·3 -26·7 -30·3 -10·7	-54·2 454·9 -42·7 14·9 -3·5 -28·9 -42·9 -0·6 -23·9 -0·6 -23·9 -0·6 -23·9 -0·6 -23·9 -0·6 -23·9 -0·6 -23·9 -0·6 -23·9 -0·6 -23·9 -0·6 -23·9 -0·6 -23·9 -0·6 -23·9 -0·6 -23·9 -0·6 -23·9 -0·6 -23·9 -0·6 -23·9 -0·6 -23·9 -0·6 -23·9 -0·6 -23·9 -0·6 -23·9 -0·6 -23·9 -0·6 -23·9 -0·6 -23·9 -0·6 -23·9 -40·1 -25·4 -40·6 -41·5 -36·8 -17·1 -54·0 -25·0 -20·0 -20·0 -20·0 -20·0 -20·0 -20·0 -20·0 -20·0 -20·0 -20·0 -20·0 -20·0 -20·0 -20·0 -20·0 -20·0 -20·0 -20·0 -20·0 -20·0 -20·0 -20·0 -20·0 -20·0 -20·0 -20·0 -20·0 -20·0 -20·0 -20·0 -20·0 -20·0 -20·0 -20·0 -20·0 -20·0 -20·0 -20·0 -20·0 -20·0 -20·0 -20·0 -20·0 -20·0 -20·0 -20·0 -20·0 -20·0 -20·0 -20·0 -20·0 -20·0 -20·0 -20·0 -20·0 -20·0 -20·0 -20·0 -20·0 -20·0 -20·0 -20·0 -20·0 -20·0 -20·0 -20·0 -20·0 -20·0 -20·0 -20·0 -20·0 -20·0 -20·0 -20·0 -20·0 -20·0 -20·0 -20·0 -20·0 -20·0 -20·0 -20·0 -20·0 -20·0 -20·0 -20·0 -20·0 -20·0 -20·0 -20·0 -20·0 -20·0 -20·0 -20·0 -20·0 -20·0 -20·0 -20·0 -20·0 -20·0 -20·0 -20·0 -20·0 -20·0 -20·0 -20·0 -20·0 -20·0 -20·0 -20·0 -20·0 -20·0 -20·0 -20·0 -20·0 -20·0 -20·0 -20·0 -20·0 -20·0 -20·0 -20·0 -20·0 -20·0 -20·0 -20·0 -20·0 -20·0 -20·0 -20·0 -20·0 -20·0 -20·0 -20·0 -20·0 -20·0 -20·0 -20·0 -20·0 -20·0 -20·0 -20·0 -20·0 -20·0 -20·0 -20·0 -20·0 -20·0 -20·0 -20·0 -20·0 -20·0 -20·0 -20·0 -20·0 -20·0 -20·0 -20·0 -20·0 -20·0 -20·0 -20·0 -20·0 -20·0 -20·0 -20·0 -20·0 -20·0 -20·0 -20·0 -20·0 -20·0 -20·0 -20·0 -20·0 -20·0 -20·0 -20·0 -20·0 -20·0 -20·0 -20·0 -20·0 -20·0 -20·0 -20·0 -20·0 -20·0 -20·0 -20·0 -20·0 -20·0 -20·0 -20·0 -20·0 -20·0 -20·0 -20·0 -20·0 -20·0 -20·0 -20·0 -20·0 -20·0 -20·0 -20·0 -20·0 -20·0 -20·0 -20·0 -20·0 -20·0 -20·0 -20·0 -20·0 -20·0 -20·0 -20·0 -20·0 -20·0 -20·0 -20·0 -20·0 -20·0 -20·0 -20·0 -20·0 -20·0 -20·0 -20·0 -20·0 -20·0 -20·0 -20·0 -20·0	-45.2 440.6 -28.9 2.5 12.5 -11.7 -46.7 -11.7 -23.7 -7.7 1.2 -32.0 -68.8 -13.2 -30.8 -7.6 -31.4 -34.3 -37.9 -7.6 31.4 -43.2 -24.9 -10.9 -43.0 -17 -31.9 -28.0		38 Rheumatic heart disease 41 Meningitis 57 Protein-energy malnutrition 92 Measles  1 Ischaemic heart disease 2 Lower respiratory infections 3 Diarrhoeal diseases 4 Malaria 5 Cerebrovascular disease 6 Neonatal preterm birth 7 Neonatal encephalopathy 8 HIV/AIDS 9 Tuberculosis 10 Road injuries 11 COPD 12 Congenital anomalies 13 Other neonatal disorders 14 Self-harm 15 Meningitis 16 Neonatal sepsis 17 Diabetes 18 Chronic kidney disease 19 Intestinal infectious 20 Drowning 21 Protein-energy malnutrition 22 Falls 23 Asthma 24 Conflict and terror 25 Interpersonal violence 26 Rheumatic heart disease 27 Lung cancer 28 Hypertensive heart disease 29 Cirrhosis hepatitis B 30 Other neoplasms 34 Hepatitis	27-9 -38-4 -40-9 -21-8 10-4 -31-8 -25-9 -46-3 -27-0 6-4 13-1 -13-6 -36-8 0-0 -17-0 -16-3 36-7 16-6 -20-2 -30-5 -34-1 5-4 -7-9 106-1 5-5 -14-0 33-0 15-9	-47·1 -49·3 -33·0 -33·0 -5·3 -41·5 -36·4 -53·9 -3·0 -25·9 -45·8 -14·2 -28·8 -28·2 17·2 00 -31·6 -40·4 -43·5 -9·6 -26·3 -26·3 -26·3 -26·3 -26·3 -26·3 -26·3 -26·3 -26·3 -26·3 -26·3 -26·3 -26·3 -26·3 -26·3 -26·3 -26·3 -26·3	-37.7 -44.4 -25.8 -16.5 -30.1 -24.0 -56.1 -41.0 -8.9 -14.5 -13.8 -35.2 -14.6 -21.6 -21.6 -21.6 -35.2 -36.2 -9.4 -9.8 -29.3 -29.3 -14.1
Other neoplasms Colorectal cancer Breast cancer Cirrhosis hepatitis C HIV/AIDS  Diarrhoeal diseases Lower respiratory infections Neonatal preterm birth Measles Tuberculosis Neonatal encephalopathy Malaria Other neonatal disorders Ischaemic heart disease Cerebrovascular disease Cengenital anomalies Tetanus COPD Protein-energy malnutrition Meningitis Road injuries Drowning Intestinal infectious Neonatal haemolytical disorders Asthma Whooping cough STDs Chronic kidney disease Hepatitis Falls HIV/AIDS Rheumatic heart disease Peptic ulcer disease Interpersonal violence Diabetes	35 Meningitis 39 Other cardiovascular diseases 45 Protein-energy malnutrition 59 Measles  1 Lower respiratory infections 2 Diarrhoeal diseases 3 HIV/AID5 4 Neonatal preterm birth 5 Ischaemic heart disease 6 Malaria 7 Neonatal encephalopathy 8 Tuberculosis 9 Cerebrovascular disease 10 Other neonatal disorders 11 Congenital anomalies 12 Road injuries 13 COPD 14 Measles 15 Self-harm 16 Meningitis 17 Neonatal sepsis 18 Protein-energy malnutrition 19 Intestinal infectious 20 Drowning 21 Chronic kidney disease 22 Diabetes 23 Asthma 24 STDs 25 Falls 26 Neonatal haemolytical disorders 27 Interpersonal violence 28 Rheumatic heart disease 29 Hepatitis 30 Whooping cough 31 Tetanus 33 Cirrhosis hepatitis B	-34·0 -37·8 -654·1 -22·2 -56·1 -31·2 -3·4 -22·3 -32·6 -16·5 -3·4 -35·1 -19·3 -26·7 -30·3 -26·7 -30·3 -26·7 -30·3 -19·3 -26·7 -30·3 -19·3 -26·7 -30·3 -10·7	-54·2 454·9 -42·7 14·9 -3·5 -28·9 -42·9 -0·6 -23·9 -0·6 -23·9 -0·6 -23·9 -0·6 -23·9 -0·6 -23·9 -0·6 -23·9 -0·6 -23·9 -0·6 -23·9 -0·6 -23·9 -0·6 -23·9 -0·6 -23·9 -0·6 -23·9 -0·6 -23·9 -0·6 -23·9 -0·6 -23·9 -0·6 -23·9 -0·6 -23·9 -0·6 -23·9 -0·6 -23·9 -0·6 -23·9 -0·6 -23·9 -0·6 -23·9 -0·6 -23·9 -40·1 -25·4 -40·6 -41·5 -36·8 -17·1 -54·0 -25·0 -20·0 -20·0 -20·0 -20·0 -20·0 -20·0 -20·0 -20·0 -20·0 -20·0 -20·0 -20·0 -20·0 -20·0 -20·0 -20·0 -20·0 -20·0 -20·0 -20·0 -20·0 -20·0 -20·0 -20·0 -20·0 -20·0 -20·0 -20·0 -20·0 -20·0 -20·0 -20·0 -20·0 -20·0 -20·0 -20·0 -20·0 -20·0 -20·0 -20·0 -20·0 -20·0 -20·0 -20·0 -20·0 -20·0 -20·0 -20·0 -20·0 -20·0 -20·0 -20·0 -20·0 -20·0 -20·0 -20·0 -20·0 -20·0 -20·0 -20·0 -20·0 -20·0 -20·0 -20·0 -20·0 -20·0 -20·0 -20·0 -20·0 -20·0 -20·0 -20·0 -20·0 -20·0 -20·0 -20·0 -20·0 -20·0 -20·0 -20·0 -20·0 -20·0 -20·0 -20·0 -20·0 -20·0 -20·0 -20·0 -20·0 -20·0 -20·0 -20·0 -20·0 -20·0 -20·0 -20·0 -20·0 -20·0 -20·0 -20·0 -20·0 -20·0 -20·0 -20·0 -20·0 -20·0 -20·0 -20·0 -20·0 -20·0 -20·0 -20·0 -20·0 -20·0 -20·0 -20·0 -20·0 -20·0 -20·0 -20·0 -20·0 -20·0 -20·0 -20·0 -20·0 -20·0 -20·0 -20·0 -20·0 -20·0 -20·0 -20·0 -20·0 -20·0 -20·0 -20·0 -20·0 -20·0 -20·0 -20·0 -20·0 -20·0 -20·0 -20·0 -20·0 -20·0 -20·0 -20·0 -20·0 -20·0 -20·0 -20·0 -20·0 -20·0 -20·0 -20·0 -20·0 -20·0 -20·0 -20·0 -20·0 -20·0 -20·0 -20·0 -20·0 -20·0 -20·0 -20·0 -20·0 -20·0 -20·0 -20·0 -20·0 -20·0 -20·0 -20·0 -20·0 -20·0 -20·0 -20·0 -20·0 -20·0 -20·0 -20·0 -20·0 -20·0 -20·0 -20·0 -20·0 -20·0 -20·0 -20·0 -20·0 -20·0 -20·0 -20·0 -20·0 -20·0 -20·0 -20·0 -20·0 -20·0 -20·0 -20·0 -20·0 -20·0 -20·0 -20·0 -20·0 -20·0 -20·0 -20·0 -20·0 -20·0 -20·0 -20·0 -20·0 -20·0 -20·0 -20·0 -20·0 -20·0 -20·0 -20·0 -20·0 -20·0 -20·0 -20·0 -20·0 -20·0 -20·0 -20·0 -20·0 -20·0 -20·0	-45.2 440.6 -28.9 2.5 12.5 -11.7 -46.7 -11.7 -23.7 -7.7 1.2 -32.0 -68.8 -13.2 -30.8 -7.6 -31.4 -34.3 -37.9 -7.6 31.4 -43.2 -24.9 -10.9 -43.0 -17 -31.9 -28.0		38 Rheumatic heart disease 41 Meningitis 57 Protein-energy malnutrition 92 Measles  1 Ischaemic heart disease 2 Lower respiratory infections 3 Diarrhoeal diseases 4 Malaria 5 Cerebrovascular disease 6 Neonatal preterm birth 7 Neonatal encephalopathy 8 HIV/AIDS 9 Tuberculosis 10 Road injuries 11 COPD 12 Congenital anomalies 13 Other neonatal disorders 14 Self-harm 15 Meningitis 16 Neonatal sepsis 17 Diabetes 18 Chronic kidney disease 19 Intestitual infectious 20 Drowning 21 Protein-energy malnutrition 22 Falls 23 Asthma 24 Conflict and terror 25 Interpersonal violence 26 Rheumatic heart disease 27 Lung cancer 28 Hypertensive heart disease 29 Cirrhosis hepatitis B 30 Other neoplasms 34 Hepatitis 35 Measles	27-9 -38-4 -40-9 -21-8 10-4 -31-8 -25-9 -46-3 -27-0 6-4 13-1 -13-6 -36-8 0-0 -17-0 -16-3 36-7 16-6 -20-2 -30-5 -34-1 5-4 -7-9 106-1 5-5 -14-0 33-0 15-9	-47·1 -49·3 -33·0 -33·0 -5·3 -41·5 -36·4 -53·9 -3·0 -25·9 -45·8 -14·2 -28·8 -28·2 17·2 00 -31·6 -40·4 -43·5 -9·6 -26·3 -26·3 -26·3 -26·3 -26·3 -26·3 -26·3 -26·3 -26·3 -26·3 -26·3 -26·3 -26·3 -26·3 -26·3 -26·3 -26·3 -26·3	-37.7 -44.4 -25.8 -16.5 -30.1 -24.0 -56.1 -41.0 -8.9 -14.5 -13.8 -35.2 -14.6 -21.6 -21.6 -21.6 -35.2 -36.2 -9.4 -9.8 -29.3 -29.3 -14.1
Other neoplasms Colorectal cancer Breast cancer Cirrhosis hepatitis C HIV/AIDS  Diarrhoeal diseases Lower respiratory infections Neonatal preterm birth Measles Tuberculosis Neonatal encephalopathy Malaria Other neonatal disorders Ischaemic heart disease Cerebrovascular disease Cerebrovascular disease Cerebrovascular disease Congenital anomalies Tetanus COPD Protein-energy malnutrition Meningitis Road injuries Drowning Intestinal infectious Neonatal sepsis Self-harm Neonatal haemolytical disorders Asthma Whooping cough STDs Chronic kidney disease Hepatitis Falls HIV/AIDS Rheumatic heart disease Peptic ulcer disease Interpersonal violence Diabetes Hypyertensive heart disease	35 Meningitis 39 Other cardiovascular diseases 45 Protein-energy malnutrition 59 Measles  1 Lower respiratory infections 2 Diarrhoeal diseases 3 HIV/AID5 4 Neonatal preterm birth 5 Ischaemic heart disease 6 Malaria 7 Neonatal encephalopathy 8 Tuberculosis 9 Cerebrovascular disease 10 Other neonatal disorders 11 Congenital anomalies 12 Road injuries 13 COPD 14 Measles 15 Self-harm 16 Meningitis 17 Neonatal sepsis 18 Protein-energy malnutritior 19 Intestinal infectious 20 Drowning 21 Chronic kidney disease 22 Diabetes 23 Asthma 24 STDs 25 Falls 26 Neonatal haemolytical disorders 27 Interpersonal violence 28 Rheumatic heart disease 29 Hepatitis 30 Whooping cough 31 Tetanus 31 Hypertensive heart disease	-34·0 -37·8 -654·1 -22·2 -56·1 -31·2 -3·4 -22·3 -32·6 -16·5 -3·4 -35·1 -19·3 -26·7 -30·3 -26·7 -30·3 -26·7 -30·3 -19·3 -26·7 -30·3 -19·3 -26·7 -30·3 -10·7	-54·2 454·9 -42·7 14·9 -3·5 -28·9 -42·9 -0·6 -23·9 -0·6 -23·9 -0·6 -23·9 -0·6 -23·9 -0·6 -23·9 -0·6 -23·9 -0·6 -23·9 -0·6 -23·9 -0·6 -23·9 -0·6 -23·9 -0·6 -23·9 -0·6 -23·9 -0·6 -23·9 -0·6 -23·9 -0·6 -23·9 -0·6 -23·9 -0·6 -23·9 -0·6 -23·9 -0·6 -23·9 -0·6 -23·9 -0·6 -23·9 -0·6 -23·9 -0·6 -23·9 -40·1 -25·4 -40·6 -41·5 -36·8 -17·1 -54·0 -25·0 -20·0 -20·0 -20·0 -20·0 -20·0 -20·0 -20·0 -20·0 -20·0 -20·0 -20·0 -20·0 -20·0 -20·0 -20·0 -20·0 -20·0 -20·0 -20·0 -20·0 -20·0 -20·0 -20·0 -20·0 -20·0 -20·0 -20·0 -20·0 -20·0 -20·0 -20·0 -20·0 -20·0 -20·0 -20·0 -20·0 -20·0 -20·0 -20·0 -20·0 -20·0 -20·0 -20·0 -20·0 -20·0 -20·0 -20·0 -20·0 -20·0 -20·0 -20·0 -20·0 -20·0 -20·0 -20·0 -20·0 -20·0 -20·0 -20·0 -20·0 -20·0 -20·0 -20·0 -20·0 -20·0 -20·0 -20·0 -20·0 -20·0 -20·0 -20·0 -20·0 -20·0 -20·0 -20·0 -20·0 -20·0 -20·0 -20·0 -20·0 -20·0 -20·0 -20·0 -20·0 -20·0 -20·0 -20·0 -20·0 -20·0 -20·0 -20·0 -20·0 -20·0 -20·0 -20·0 -20·0 -20·0 -20·0 -20·0 -20·0 -20·0 -20·0 -20·0 -20·0 -20·0 -20·0 -20·0 -20·0 -20·0 -20·0 -20·0 -20·0 -20·0 -20·0 -20·0 -20·0 -20·0 -20·0 -20·0 -20·0 -20·0 -20·0 -20·0 -20·0 -20·0 -20·0 -20·0 -20·0 -20·0 -20·0 -20·0 -20·0 -20·0 -20·0 -20·0 -20·0 -20·0 -20·0 -20·0 -20·0 -20·0 -20·0 -20·0 -20·0 -20·0 -20·0 -20·0 -20·0 -20·0 -20·0 -20·0 -20·0 -20·0 -20·0 -20·0 -20·0 -20·0 -20·0 -20·0 -20·0 -20·0 -20·0 -20·0 -20·0 -20·0 -20·0 -20·0 -20·0 -20·0 -20·0 -20·0 -20·0 -20·0 -20·0 -20·0 -20·0 -20·0 -20·0 -20·0 -20·0 -20·0 -20·0 -20·0 -20·0 -20·0 -20·0 -20·0 -20·0 -20·0 -20·0 -20·0 -20·0 -20·0 -20·0 -20·0 -20·0 -20·0 -20·0 -20·0 -20·0 -20·0 -20·0 -20·0 -20·0 -20·0 -20·0 -20·0 -20·0 -20·0 -20·0 -20·0 -20·0 -20·0 -20·0 -20·0 -20·0 -20·0 -20·0 -20·0 -20·0 -20·0 -20·0 -20·0 -20·0 -20·0 -20·0 -20·0 -20·0 -20·0 -20·0 -20·0 -20·0 -20·0 -20·0 -20·0	-45.2 440.6 -28.9 2.5 12.5 -11.7 -46.7 -11.7 -23.7 -7.7 1.2 -32.0 -68.8 -13.2 -30.8 -7.6 -31.4 -34.3 -37.9 -7.6 31.4 -43.2 -24.9 -10.9 -43.0 -17 -31.9 -28.0		38 Rheumatic heart disease 41 Meningitis 57 Protein-energy malnutrition 92 Measles  1 Ischaemic heart disease 2 Lower respiratory infections 3 Diarrhoeal diseases 4 Malaria 5 Cerebrovascular disease 6 Neonatal preterm birth 7 Neonatal encephalopathy 8 HIV/AIDS 9 Tuberculosis 10 Road injuries 11 COPD 12 Congenital anomalies 13 Other neonatal disorders 14 Self-harm 15 Meningitis 16 Neonatal sepsis 17 Diabetes 18 Chronic kidney disease 19 Intestinal infectious 20 Drowning 21 Protein-energy malnutrition 22 Falls 23 Asthma 24 Conflict and terror 25 Interpersonal violence 26 Rheumatic heart disease 27 Lung cancer 28 Hypertensive heart disease 29 Cirrhosis hepatitis B 30 Other neoplasms 34 Hepatitis 35 Measles 37 STDs	27-9 -38-4 -40-9 -21-8 10-4 -31-8 -25-9 -46-3 -27-0 6-4 13-1 -13-6 -36-8 -36-7 16-6 36-7 16-6 -36-8 -36-7 16-6 -36-8 36-7 16-6 -36-9 16-1 5-5 -14-0 33-0 15-9 14-0 33-9	-47·1 -49·3 -33·0 -53·9 -41·5 -36·4 -53·9 -25·9 -45·8 -14·2 -28·8 -28·2 17·2 -31·6 -40·4 -43·5 -21·0 76·7 -9·5 -26·3 14·1 -0·6 -2·3 14·8	-37.7 -44.4 -25.8 -16.5 -30.1 -24.0 -56.1 -41.0 -8.9 -14.5 -13.8 -15.6 -21.6 -21.6 -21.6 -26.8 -35.2 -36.2 -36.2 -9.4 -9.8 -29.3 1.44 -11.3 -11.1
Other neoplasms Colorectal cancer Breast cancer Cirrhosis hepatitis C HIV/AIDS  Diarrhoeal diseases Lower respiratory infections Neonatal preterm birth Measles Tuberculosis Neonatal encephalopathy Malaria Other neonatal disorders Ischaemic heart disease Cerebrovascular disease Congenital anomalies Tetanus COPD Protein-energy malnutrition Meningitis Road injuries Drowning Intestinal infectious Neonatal sepsis Self-harm Neonatal haemolytical disorders Asthma Whooping cough STDs Chronic kidney disease Hepatitis Falls HIV/AIDS Rheumatic heart disease Peptic ulcer disease Interpersonal violence Diabetes Hypertensive heart disease Cirrhosis hepatitis B	35 Meningitis 39 Other cardiovascular diseases 45 Protein-energy malnutrition 59 Measles  1 Lower respiratory infections 2 Diarrhoeal diseases 3 HIV/AIDS 4 Neonatal preterm birth 5 Ischaemic heart disease 6 Malaria 7 Neonatal encephalopathy 8 Tuberculosis 9 Cerebrovascular disease 10 Other neonatal disorders 11 Congenital anomalies 12 Road injuries 13 COPD 14 Measles 15 Self-harm 16 Meningitis 17 Neonatal sepsis 18 Protein-energy malnutritior 19 Intestinal infectious 20 Drowning 21 Chronic kidney disease 22 Diabetes 23 Asthma 24 STDs 25 Falls 26 Neonatal haemolytical disorders 27 Interpersonal violence 28 Rheumatic heart disease 29 Hepatitis 30 Whooping cough 31 Tetanus 33 Cirrhosis hepatitis B 34 Hypertensive heart disease	-34·0 -37·8 -654·1 -22·2 -56·1 -31·2 -3·4 -22·3 -32·6 -16·5 -3·4 -35·1 -19·3 -26·7 -30·3 -26·7 -30·3 -26·7 -30·3 -19·3 -26·7 -30·3 -19·3 -26·7 -30·3 -10·7	-54·2 454·9 -42·7 14·9 -3·5 -28·9 -42·9 -0·6 -23·9 -0·6 -23·9 -0·6 -23·9 -0·6 -23·9 -0·6 -23·9 -0·6 -23·9 -0·6 -23·9 -0·6 -23·9 -0·6 -23·9 -0·6 -23·9 -0·6 -23·9 -0·6 -23·9 -0·6 -23·9 -0·6 -23·9 -0·6 -23·9 -0·6 -23·9 -0·6 -23·9 -0·6 -23·9 -0·6 -23·9 -0·6 -23·9 -0·6 -23·9 -0·6 -23·9 -0·6 -23·9 -40·1 -25·4 -40·6 -41·5 -36·8 -17·1 -54·0 -25·0 -20·0 -20·0 -20·0 -20·0 -20·0 -20·0 -20·0 -20·0 -20·0 -20·0 -20·0 -20·0 -20·0 -20·0 -20·0 -20·0 -20·0 -20·0 -20·0 -20·0 -20·0 -20·0 -20·0 -20·0 -20·0 -20·0 -20·0 -20·0 -20·0 -20·0 -20·0 -20·0 -20·0 -20·0 -20·0 -20·0 -20·0 -20·0 -20·0 -20·0 -20·0 -20·0 -20·0 -20·0 -20·0 -20·0 -20·0 -20·0 -20·0 -20·0 -20·0 -20·0 -20·0 -20·0 -20·0 -20·0 -20·0 -20·0 -20·0 -20·0 -20·0 -20·0 -20·0 -20·0 -20·0 -20·0 -20·0 -20·0 -20·0 -20·0 -20·0 -20·0 -20·0 -20·0 -20·0 -20·0 -20·0 -20·0 -20·0 -20·0 -20·0 -20·0 -20·0 -20·0 -20·0 -20·0 -20·0 -20·0 -20·0 -20·0 -20·0 -20·0 -20·0 -20·0 -20·0 -20·0 -20·0 -20·0 -20·0 -20·0 -20·0 -20·0 -20·0 -20·0 -20·0 -20·0 -20·0 -20·0 -20·0 -20·0 -20·0 -20·0 -20·0 -20·0 -20·0 -20·0 -20·0 -20·0 -20·0 -20·0 -20·0 -20·0 -20·0 -20·0 -20·0 -20·0 -20·0 -20·0 -20·0 -20·0 -20·0 -20·0 -20·0 -20·0 -20·0 -20·0 -20·0 -20·0 -20·0 -20·0 -20·0 -20·0 -20·0 -20·0 -20·0 -20·0 -20·0 -20·0 -20·0 -20·0 -20·0 -20·0 -20·0 -20·0 -20·0 -20·0 -20·0 -20·0 -20·0 -20·0 -20·0 -20·0 -20·0 -20·0 -20·0 -20·0 -20·0 -20·0 -20·0 -20·0 -20·0 -20·0 -20·0 -20·0 -20·0 -20·0 -20·0 -20·0 -20·0 -20·0 -20·0 -20·0 -20·0 -20·0 -20·0 -20·0 -20·0 -20·0 -20·0 -20·0 -20·0 -20·0 -20·0 -20·0 -20·0 -20·0 -20·0 -20·0 -20·0 -20·0 -20·0 -20·0 -20·0 -20·0 -20·0 -20·0 -20·0 -20·0 -20·0 -20·0 -20·0 -20·0 -20·0 -20·0 -20·0 -20·0 -20·0 -20·0 -20·0 -20·0 -20·0 -20·0 -20·0 -20·0 -20·0 -20·0 -20·0 -20·0 -20·0 -20·0 -20·0 -20·0 -20·0 -20·0 -20·0	-45.2 440.6 -28.9 2.5 12.5 -11.7 -46.7 -11.7 -23.7 -7.7 1.2 -32.0 -68.8 -13.2 -30.8 -7.6 -31.4 -34.3 -37.9 -7.6 31.4 -43.2 -24.9 -10.9 -43.0 -17 -31.9 -28.0		38 Rheumatic heart disease 41 Meningitis 57 Protein-energy malnutrition 92 Measles  1 Ischaemic heart disease 2 Lower respiratory infections 3 Diarrhoeal diseases 4 Malaria 5 Cerebrovascular disease 6 Neonatal preterm birth 7 Neonatal encephalopathy 8 HIV/AIDS 9 Tuberculosis 10 Road injuries 11 COPD 12 Congenital anomalies 13 Other neonatal disorders 14 Self-harm 15 Meningitis 16 Neonatal sepsis 17 Diabetes 18 Chronic kidney disease 19 Intestinal infectious 20 Drowning 21 Protein-energy malnutrition 22 Falls 23 Asthma 24 Conflict and terror 25 Interpersonal violence 26 Rheumatic heart disease 27 Lung cancer 28 Hypertensive heart disease 29 Cirrhosis hepatitis B 30 Other neoplasms 34 Hepatitis 35 Measles 37 STDs 41 Neonatal haemolytical disorders	27-9 -38-4 -40-9 -21-8 10-4 -31-8 -25-9 -46-3 -27-0 6-4 13-1 -13-6 -36-8 -36-7 16-6 36-7 16-6 -36-8 -36-7 16-6 -36-8 36-7 16-6 -36-9 16-1 5-5 -14-0 33-0 15-9 14-0 33-9	-47·1 -49·3 -33·0 -53 -41·5 -36·4 -53·9 -37·4 -8·8 -3·0 -25·9 -45·8 -14·2 -28·8 -28·2 17·2 0·0 -31·6 -40·4 -43·5 -9·6 -26·3 14·8  Commun	-37.7 -44.4 -25.8 -16.5 -30.1 -24.0 -56.1 -41.0 -8.9 -14.5 -13.8 -35.2 -15.6 -21.6 -21.6 -21.6 -21.6 -21.6 -21.6 -21.6 -21.6 -21.6 -21.6 -21.6 -21.6 -21.6 -21.6 -21.6 -21.6 -21.6 -21.6 -21.6 -21.6 -21.6 -21.6 -21.6 -21.6 -21.6 -21.6 -21.6 -21.6 -21.6 -21.6 -21.6 -21.6 -21.6 -21.6 -21.6 -21.6 -21.6 -21.6 -21.6 -21.6 -21.6 -21.6 -21.6 -21.6 -21.6 -21.6 -21.6 -21.6 -21.6 -21.6 -21.6 -21.6 -21.6 -21.6 -21.6 -21.6 -21.6 -21.6 -21.6 -21.6 -21.6 -21.6 -21.6 -21.6 -21.6 -21.6 -21.6 -21.6 -21.6 -21.6 -21.6 -21.6 -21.6 -21.6 -21.6 -21.6 -21.6 -21.6 -21.6 -21.6 -21.6 -21.6 -21.6 -21.6 -21.6 -21.6 -21.6 -21.6 -21.6 -21.6 -21.6 -21.6 -21.6 -21.6 -21.6 -21.6 -21.6 -21.6 -21.6 -21.6 -21.6 -21.6 -21.6 -21.6 -21.6 -21.6 -21.6 -21.6 -21.6 -21.6 -21.6 -21.6 -21.6 -21.6 -21.6 -21.6 -21.6 -21.6 -21.6 -21.6 -21.6 -21.6 -21.6 -21.6 -21.6 -21.6 -21.6 -21.6 -21.6 -21.6 -21.6 -21.6 -21.6 -21.6 -21.6 -21.6 -21.6 -21.6 -21.6 -21.6 -21.6 -21.6 -21.6 -21.6 -21.6 -21.6 -21.6 -21.6 -21.6 -21.6 -21.6 -21.6 -21.6 -21.6 -21.6 -21.6 -21.6 -21.6 -21.6 -21.6 -21.6 -21.6 -21.6 -21.6 -21.6 -21.6 -21.6 -21.6 -21.6 -21.6 -21.6 -21.6 -21.6 -21.6 -21.6 -21.6 -21.6 -21.6 -21.6 -21.6 -21.6 -21.6 -21.6 -21.6 -21.6 -21.6 -21.6 -21.6 -21.6 -21.6 -21.6 -21.6 -21.6 -21.6 -21.6 -21.6 -21.6 -21.6 -21.6 -21.6 -21.6 -21.6 -21.6 -21.6 -21.6 -21.6 -21.6 -21.6 -21.6 -21.6 -21.6 -21.6 -21.6 -21.6 -21.6 -21.6 -21.6 -21.6 -21.6 -21.6 -21.6 -21.6 -21.6 -21.6 -21.6 -21.6 -21.6 -21.6 -21.6 -21.6 -21.6 -21.6 -21.6 -21.6 -21.6 -21.6 -21.6 -21.6 -21.6 -21.6 -21.6 -21.6 -21.6 -21.6 -21.6 -21.6 -21.6 -21.6 -21.6 -21.6 -21.6 -21.6 -21.6 -21.6 -21.6 -21.6 -21.6 -21.6 -21.6 -21.6 -21.6 -21.6 -21.6 -21.6 -21.6 -21.6 -21.6 -21.6 -21.6 -21.6 -21.6 -21.6 -21.6 -21.6 -21.6 -21.6 -21.6 -21.6 -21.6 -21.6 -21.6 -21.6 -21.6 -21.6 -21.6 -21.6 -21.6 -21.6 -21.6 -21.6 -21.6 -21.6 -21.6 -21.6 -21.6 -21.6 -21.6 -21.6 -21.6 -21.6 -21.6 -21.6 -21.6 -21.6 -21.6 -21.6 -21.6 -21.6 -21.6 -21.6 -21.6 -21.6 -21.6 -21.6 -21.6 -21.6 -21.6 -21.6 -21.6 -21.6 -21.6 -21.6 -21.6 -21.6 -21.6 -21.6 -21.6 -21.6 -
Other neoplasms Colorectal cancer Breast cancer Cirrhosis hepatitis C HIV/AIDS  Diarrhoeal diseases Lower respiratory infections Neonatal preterm birth Measles Tuberculosis Neonatal encephalopathy Malaria Other neonatal disorders Ischaemic heart disease Cerebrovascular disease Cerebrovascular disease Congenital anomalies Tetanus COPD Protein-energy malnutrition Meningitis Road injuries Drowning Intestinal infectious Neonatal sepsis Self-harm Neonatal haemolytical disorders Asthma Whooping cough STDs Chronic kidney disease Hepatitis Falls HIV/AIDS Rheumatic heart disease Peptic ulcer disease Interpersonal violence Diabetes Hypertensive heart disease Cirrhosis hepatitis B Lung cancer	35 Meningitis 39 Other cardiovascular disease: 45 Protein-energy malnutrition 59 Measles  1 Lower respiratory infections 2 Diarrhoeal diseases 3 HIV/AID5 4 Neonatal preterm birth 5 Ischaemic heart disease 6 Malaria 7 Neonatal encephalopathy 8 Tuberculosis 9 Cerebrovascular disease 10 Other neonatal disorders 11 Congenital anomalies 12 Road injuries 13 COPD 14 Measles 15 Self-harm 16 Meningitis 17 Neonatal sepsis 18 Protein-energy malnutritior 19 Intestinal infectious 20 Drowning 21 Chronic kidney disease 22 Diabetes 23 Asthma 24 STDs 25 Falls 26 Neonatal haemolytical disorders 27 Interpersonal violence 28 Rheumatic heart disease 29 Hepatitis 30 Whooping cough 31 Tetanus 33 Cirrhosis hepatitis B 34 Hypertensive heart disease 42 Peptic ulcer disease	-34·0 -37·8 -654·1 -22·2 -56·1 -31·2 -3·4 -22·3 -32·6 -16·5 -3·4 -35·1 -19·3 -26·7 -30·3 -26·7 -30·3 -26·7 -30·3 -19·3 -26·7 -30·3 -19·3 -26·7 -30·3 -10·7	-54·2 454·9 -42·7 14·9 -3·5 -28·9 -42·9 -0·6 -23·9 -0·6 -23·9 -0·6 -23·9 -0·6 -23·9 -0·6 -23·9 -0·6 -23·9 -0·6 -23·9 -0·6 -23·9 -0·6 -23·9 -0·6 -23·9 -0·6 -23·9 -0·6 -23·9 -0·6 -23·9 -0·6 -23·9 -0·6 -23·9 -0·6 -23·9 -0·6 -23·9 -0·6 -23·9 -0·6 -23·9 -0·6 -23·9 -0·6 -23·9 -0·6 -23·9 -0·6 -23·9 -40·1 -25·4 -40·6 -41·5 -36·8 -17·1 -54·0 -25·0 -20·0 -20·0 -20·0 -20·0 -20·0 -20·0 -20·0 -20·0 -20·0 -20·0 -20·0 -20·0 -20·0 -20·0 -20·0 -20·0 -20·0 -20·0 -20·0 -20·0 -20·0 -20·0 -20·0 -20·0 -20·0 -20·0 -20·0 -20·0 -20·0 -20·0 -20·0 -20·0 -20·0 -20·0 -20·0 -20·0 -20·0 -20·0 -20·0 -20·0 -20·0 -20·0 -20·0 -20·0 -20·0 -20·0 -20·0 -20·0 -20·0 -20·0 -20·0 -20·0 -20·0 -20·0 -20·0 -20·0 -20·0 -20·0 -20·0 -20·0 -20·0 -20·0 -20·0 -20·0 -20·0 -20·0 -20·0 -20·0 -20·0 -20·0 -20·0 -20·0 -20·0 -20·0 -20·0 -20·0 -20·0 -20·0 -20·0 -20·0 -20·0 -20·0 -20·0 -20·0 -20·0 -20·0 -20·0 -20·0 -20·0 -20·0 -20·0 -20·0 -20·0 -20·0 -20·0 -20·0 -20·0 -20·0 -20·0 -20·0 -20·0 -20·0 -20·0 -20·0 -20·0 -20·0 -20·0 -20·0 -20·0 -20·0 -20·0 -20·0 -20·0 -20·0 -20·0 -20·0 -20·0 -20·0 -20·0 -20·0 -20·0 -20·0 -20·0 -20·0 -20·0 -20·0 -20·0 -20·0 -20·0 -20·0 -20·0 -20·0 -20·0 -20·0 -20·0 -20·0 -20·0 -20·0 -20·0 -20·0 -20·0 -20·0 -20·0 -20·0 -20·0 -20·0 -20·0 -20·0 -20·0 -20·0 -20·0 -20·0 -20·0 -20·0 -20·0 -20·0 -20·0 -20·0 -20·0 -20·0 -20·0 -20·0 -20·0 -20·0 -20·0 -20·0 -20·0 -20·0 -20·0 -20·0 -20·0 -20·0 -20·0 -20·0 -20·0 -20·0 -20·0 -20·0 -20·0 -20·0 -20·0 -20·0 -20·0 -20·0 -20·0 -20·0 -20·0 -20·0 -20·0 -20·0 -20·0 -20·0 -20·0 -20·0 -20·0 -20·0 -20·0 -20·0 -20·0 -20·0 -20·0 -20·0 -20·0 -20·0 -20·0 -20·0 -20·0 -20·0 -20·0 -20·0 -20·0 -20·0 -20·0 -20·0 -20·0 -20·0 -20·0 -20·0 -20·0 -20·0 -20·0 -20·0 -20·0 -20·0 -20·0 -20·0 -20·0 -20·0 -20·0 -20·0 -20·0 -20·0 -20·0 -20·0 -20·0	-45.2 440.6 -28.9 2.5 12.5 -11.7 -46.7 -11.7 -23.7 -7.7 1.2 -32.0 -68.8 -13.2 -30.8 -7.6 -31.4 -34.3 -37.9 -7.6 31.4 -43.2 -24.9 -10.9 -43.0 -17 -31.9 -28.0		38 Rheumatic heart disease 41 Meningitis 57 Protein-energy malnutrition 92 Measles  1 Ischaemic heart disease 2 Lower respiratory infections 3 Diarrhoeal diseases 4 Malaria 5 Cerebrovascular disease 6 Neonatal preterm birth 7 Neonatal encephalopathy 8 HIV/AIDS 9 Tuberculosis 10 Road injuries 11 COPD 12 Congenital anomalies 13 Other neonatal disorders 14 Self-harm 15 Meningitis 16 Neonatal sepsis 17 Diabetes 18 Chronic kidney disease 19 Intestitinal infectious 20 Drowning 21 Protein-energy malnutrition 22 Falls 23 Asthma 24 Conflict and terror 25 Interpersonal violence 26 Rheumatic heart disease 27 Lung cancer 28 Hypertensive heart disease 29 Cirrhosis hepatitis B 30 Other neoplasms 34 Hepatitis 35 Measles 37 STDs 41 Neonatal haemolytical disorders 49 Whooping cough	27-9 -38-4 -40-9 -21-8 10-4 -31-8 -25-9 -46-3 -27-0 6-4 13-1 -13-6 -36-8 -36-8 36-7 16-6 -20-2 -30-5 -34-1 5-4 -7-9 106-1 5-5 -14-0 33-0 15-9 14-0 33-9	-47·1 -49·3 -33·0 -33·0 -35·3 -41·5 -36·4 -53·9 -37·4 -8·8 -3·0 -25·9 -45·8 -28·2 17·2 -0.0 -31·6 -40·4 -43·5 -9·6 -21·0 -76·7 -9·5 -26·3 14·1 -0-6 -2·3 14·8	-37.7 -44.4 -25.8 -16.5 -30.1 -24.0 -56.1 -41.0 -41.0 -45.1 -13.8 -35.2 -14.5 -13.8 -35.2 -21.6 -21.6 -21.6 -21.6 -36.2 -36.2 -9.4 -9.4 -9.4 -11.3 -11.1 -10.5
Other neoplasms Colorectal cancer Breast cancer Cirrhosis hepatitis C HIV/AIDS  Diarrhoeal diseases Lower respiratory infections Neonatal preterm birth Measles Tuberculosis Neonatal encephalopathy Malaria Other neonatal disorders Ischaemic heart disease Cerebrovascular disease Congenital anomalies Tetanus COPD Protein-energy malnutrition Meningitis Road injuries Drowning Intestinal infectious Neonatal sepsis Self-harm Neonatal haemolytical disorders Asthma Whooping cough STDs Chronic kidney disease Hepatitis Falls HIV/AIDS Rheumatic heart disease Peptic ulcer disease Interpersonal violence Diabetes Hypertensive heart disease Cirrhosis hepatitis B	35 Meningitis 39 Other cardiovascular diseases 45 Protein-energy malnutrition 59 Measles  1 Lower respiratory infections 2 Diarrhoeal diseases 3 HIV/AIDS 4 Neonatal preterm birth 5 Ischaemic heart disease 6 Malaria 7 Neonatal encephalopathy 8 Tuberculosis 9 Cerebrovascular disease 10 Other neonatal disorders 11 Congenital anomalies 12 Road injuries 13 COPD 14 Measles 15 Self-harm 16 Meningitis 17 Neonatal sepsis 18 Protein-energy malnutritior 19 Intestinal infectious 20 Drowning 21 Chronic kidney disease 22 Diabetes 23 Asthma 24 STDs 25 Falls 26 Neonatal haemolytical disorders 27 Interpersonal violence 28 Rheumatic heart disease 29 Hepatitis 30 Whooping cough 31 Tetanus 33 Cirrhosis hepatitis B 34 Hypertensive heart disease	-34·0 -37·8 -654·1 -22·2 -56·1 -31·2 -3·4 -22·3 -32·6 -16·5 -3·4 -35·1 -19·3 -26·7 -30·3 -26·7 -30·3 -26·7 -30·3 -19·3 -26·7 -30·3 -19·3 -26·7 -30·3 -10·7	-54·2 454·9 -42·7 14·9 -3·5 -28·9 -42·9 -0·6 -23·9 -0·6 -23·9 -0·6 -23·9 -0·6 -23·9 -0·6 -23·9 -0·6 -23·9 -0·6 -23·9 -0·6 -23·9 -0·6 -23·9 -0·6 -23·9 -0·6 -23·9 -0·6 -23·9 -0·6 -23·9 -0·6 -23·9 -0·6 -23·9 -0·6 -23·9 -0·6 -23·9 -0·6 -23·9 -0·6 -23·9 -0·6 -23·9 -0·6 -23·9 -0·6 -23·9 -0·6 -23·9 -40·1 -25·4 -40·6 -41·5 -36·8 -17·1 -54·0 -25·0 -20·0 -20·0 -20·0 -20·0 -20·0 -20·0 -20·0 -20·0 -20·0 -20·0 -20·0 -20·0 -20·0 -20·0 -20·0 -20·0 -20·0 -20·0 -20·0 -20·0 -20·0 -20·0 -20·0 -20·0 -20·0 -20·0 -20·0 -20·0 -20·0 -20·0 -20·0 -20·0 -20·0 -20·0 -20·0 -20·0 -20·0 -20·0 -20·0 -20·0 -20·0 -20·0 -20·0 -20·0 -20·0 -20·0 -20·0 -20·0 -20·0 -20·0 -20·0 -20·0 -20·0 -20·0 -20·0 -20·0 -20·0 -20·0 -20·0 -20·0 -20·0 -20·0 -20·0 -20·0 -20·0 -20·0 -20·0 -20·0 -20·0 -20·0 -20·0 -20·0 -20·0 -20·0 -20·0 -20·0 -20·0 -20·0 -20·0 -20·0 -20·0 -20·0 -20·0 -20·0 -20·0 -20·0 -20·0 -20·0 -20·0 -20·0 -20·0 -20·0 -20·0 -20·0 -20·0 -20·0 -20·0 -20·0 -20·0 -20·0 -20·0 -20·0 -20·0 -20·0 -20·0 -20·0 -20·0 -20·0 -20·0 -20·0 -20·0 -20·0 -20·0 -20·0 -20·0 -20·0 -20·0 -20·0 -20·0 -20·0 -20·0 -20·0 -20·0 -20·0 -20·0 -20·0 -20·0 -20·0 -20·0 -20·0 -20·0 -20·0 -20·0 -20·0 -20·0 -20·0 -20·0 -20·0 -20·0 -20·0 -20·0 -20·0 -20·0 -20·0 -20·0 -20·0 -20·0 -20·0 -20·0 -20·0 -20·0 -20·0 -20·0 -20·0 -20·0 -20·0 -20·0 -20·0 -20·0 -20·0 -20·0 -20·0 -20·0 -20·0 -20·0 -20·0 -20·0 -20·0 -20·0 -20·0 -20·0 -20·0 -20·0 -20·0 -20·0 -20·0 -20·0 -20·0 -20·0 -20·0 -20·0 -20·0 -20·0 -20·0 -20·0 -20·0 -20·0 -20·0 -20·0 -20·0 -20·0 -20·0 -20·0 -20·0 -20·0 -20·0 -20·0 -20·0 -20·0 -20·0 -20·0 -20·0 -20·0 -20·0 -20·0 -20·0 -20·0 -20·0 -20·0 -20·0 -20·0 -20·0 -20·0 -20·0 -20·0 -20·0 -20·0 -20·0 -20·0 -20·0 -20·0 -20·0 -20·0 -20·0 -20·0 -20·0 -20·0 -20·0 -20·0 -20·0 -20·0 -20·0 -20·0 -20·0 -20·0	-45.2 440.6 -28.9 2.5 12.5 -11.7 -46.7 -11.7 -23.7 -7.7 1.2 -32.0 -68.8 -13.2 -30.8 -7.6 -31.4 -34.3 -37.9 -7.6 31.4 -43.2 -24.9 -10.9 -43.0 -17 -31.9 -28.0		38 Rheumatic heart disease 41 Meningitis 57 Protein-energy malnutrition 92 Measles  1 Ischaemic heart disease 2 Lower respiratory infections 3 Diarrhoeal diseases 4 Malaria 5 Cerebrovascular disease 6 Neonatal preterm birth 7 Neonatal encephalopathy 8 HIV/AIDS 9 Tuberculosis 10 Road injuries 11 COPD 12 Congenital anomalies 13 Other neonatal disorders 14 Self-harm 15 Meningitis 16 Neonatal sepsis 17 Diabetes 18 Chronic kidney disease 19 Intestinal infectious 20 Drowning 21 Protein-energy malnutrition 22 Falls 23 Asthma 24 Conflict and terror 25 Interpersonal violence 26 Rheumatic heart disease 27 Lung cancer 28 Hypertensive heart disease 29 Cirrhosis hepatitis B 30 Other neoplasms 34 Hepatitis 35 Measles 37 STDs 41 Neonatal haemolytical disorders	27-9 -38-4 -40-9 -21-8 10-4 -31-8 -25-9 -46-3 -27-0 6-4 13-1 -13-6 -36-8 0-0 -17-0 -16-3 36-7 16-6 -20-2 -30-5 -34-1 5-4 -7-9 106-1 5-5 -14-0 33-0 15-9 14-0 33-9	-47·1 -49·3 -33·0 -33·0 -5·3 -41·5 -36·4 -53·9 -37·4 -8·8 -3·0 -25·9 -45·8 -14·2 -28·8 -28·2 17·2 0·0 -31·6 -40·4 -43·5 -9·6 -26·3 14·8  Commun	-37.7 -44.4 -25.8 -26.5 -30.1 -24.0 -56.1 -41.0 -8.9 -14.5 -13.8 -35.2 -21.6 -21.6 -21.6 -21.6 -36.2 -36.2 -9.4 -9.4 -9.8 -29.3 -1.4 -11.3 -10.5

E		Mean % change number of YLLs	Mean % change all-age YLL rate	Mean % change age- standardised YLL rate			Mean % change number of YLLs	Mean % change all-age YLL rate	Mean % change age– standardised YLL rate
Leading causes 1990			1990-2006			Leading causes 2016	2006-16	2006–16	2006-16
1 Lower respiratory infections	1 Malaria	27-2	-19-6	-13.6		1 Lower respiratory infections	-21.3	-40-5	-31-4
2 Diarrhoeal diseases	2 Lower respiratory infections	-9.2	-42-6	-33.5		2 Malaria	-32-9	-49·3	-46-6
3 Malaria	3 Diarrhoeal diseases	-5.1	-40-0	-31.0		3 Diarrhoeal diseases	-30-5	-47·4	-39.6
4 Measles	4 HIV/AIDS	358-1	189.7	198-3		4 HIV/AIDS	-45.6	-58-9	-61.5
5 Protein-energy malnutrition	5 Neonatal preterm birth	12-2	-29-0	-22-9		5 Neonatal preterm birth	-6.9	-29-6	-25.7
6 Neonatal preterm birth	6 Neonatal encephalopathy	26.5	-20-0	-13-1		6 Neonatal encephalopathy	-0.4	-24.7	-20-5
7 Tuberculosis	7 Tuberculosis	16.9	-26-0	-23-1		7 Tuberculosis	-10-9	-32.6	-32-4
8 Neonatal encephalopathy	8 Protein-energy malnutrition	-12.5	-44-7	-39-6	/	8 Ischaemic heart disease	23.9	-6.4	-7.0
9 Meningitis	9 Meningitis	4.8	-33.7	-27.5		9 Protein-energy malnutrition	-18-3	-38-3	-33.6
10 Congenital anomalies	10 Congenital anomalies	15.0	-27-3	-21.4		10 Congenital anomalies	5.9	-19-9	-16-0
11 HIV/AIDS	11 Neonatal sepsis	22.5	-22-5	-16-1		11 Meningitis	-5.1	-28-3	-23.0
12 Neonatal sepsis	12 Ischaemic heart disease	58.4	0.2	1.9	/	12 Neonatal sepsis	1.0	-23.7	-19-5
13 Other neonatal disorders	13 Other neonatal disorders	12.4	-28-9	-22.9		13 Cerebrovascular disease	17.7	-11-0	-11-0
14 STDs	14 Cerebrovascular disease	27-6	-19-3	-14-8		14 Road injuries	13.7	-14-0	-10-2
15 Tetanus	15 STDs	5.6	-33-2	-28-9		15 Other neonatal disorders	-7.5	-30-1	-26-2
16 Ischaemic heart disease	16 Road injuries	32.8	-16-0	-10.7		16 STDs	0.1	-24-4	-21-2
17 Cerebrovascular disease	17 Measles	-80.7	-87-8	-87.2	· _	17 Whooping cough	-26.0	-44-1	-42.6
18 Road injuries	18 Whooping cough	14.8	-27-4	-23.2		18 Conflict and terror	330-6	225.5	232-4
19 Conflict and terror	19 Drowning	15.4	-27-0	-22.1		19 Drowning	-2.5	-26-3	-21-2
20 Whooping cough	20 COPD	26-1	-20-2	-17-9		20 COPD	11.6	-15.7	-15-9
21 Drowning	21 Tetanus	-60-7	-75-2	-73.6	`\	21 Diabetes	39-3	5.3	5.4
22 COPD	22 Haemoglobinopathies	2.8	-35-0	-29.1		22 Measles	-55-4	-66-3	-65-6
23 Haemoglobinopathies	23 Diabetes	63.7	3.6	7.9	X L	23 Interpersonal violence	27.7	-3.5	-3.3
24 Neonatal haemolytical disorders	24 Interpersonal violence	62.9	3.0	4.3	+	24 Other cardiovascular diseases	26.6	-4.3	-2.1
25 Other infectious diseases	25 Falls	21.4	-23-2	-14-2		25 Self-harm	31.2	-0.9	-2.5
26 Asthma	26 Other infectious diseases	2.5	-35-2	-29.6		26 Chronic kidney disease	27.1	-3.9	-0.6
27 Intestinal infectious	27 Other cardiovascular diseases	24.2	-21.5	-16-3	$\times$ $?$ $+$ $?\times$	27 Haemoglobinopathies	-1.2	-25.3	-20-4
28 Falls	28 Asthma	3.9	-34.3	-27.8	\ \\\Z\\	28 Falls	7.5	-18.7	-11.5
29 Other cardiovascular	29 Neonatal haemolytical disorders	-5.7	-40-3	-35.4	~	29 Other infectious	5.3	-20.4	-17-9
30 Fire and heat	30 Maternal haemorrhage	27.2	-19-5	-20.5		30 Ileus and obstruction	16.9	-11-6	-9.0
31 Maternal haemorrhage	31 Self-harm				/*/	31 Asthma			
32 Diabetes	32 Chronic kidney disease				/ / \ 7	33 Maternal haemorrhage			
34 Ileus and obstruction	33 Intestinal infectious					34 Intestinal infectious		Communi	cable, maternal
35 Interpersonal violence	33 Hestinal Infection				/ \	36 Fire and heat			and nutritional
37 Chronic kidney disease	35 Fire and heat					39 Neonatal haemolytical disorders		Non-com	
38 Self-harm	'53 Conflict and terror			1		45 Tetanus		Injuries	ocabic
JO Sen nami	Connict and terror					7. I CAIII03		,	

Figure 7: Leading 30 Level 3 causes of total YLLs by SDI grouping (high, A; high-middle, B; middle, C; low-middle, D; low, E) for 1990, 2006, and 2016, with percent change in number of YLLs, and all-age and age-standardised rates

Causes are connected by arrows between time periods; solid lines are increases and dashed lines are decreases. For the time period 1990–2006 and for 2006–16, three measures of change are shown: percent change in the number of YLLs, percent change in the all-age YLL rate, and percent change in the age-standardised YLL rate. Statistically significant changes are shown in bold. COPD=chronic obstructive pulmonary disease. STDs=sexually transmitted diseases. SDI=Socio-demographic Index. YLLs=years of life lost.

rates decreased from 2006 to 2016 for all causes ranked higher than the tenth leading cause (figure 7D, E) with the exception of ischaemic heart disease at low-middle SDI, for which the increase was non-significant. In low-SDI locations, shifts in cause rankings by YLLs from 2006 to 2016 occurred beyond the top ten causes, with many CMNN causes decreasing in rank, surpassed by NCD causes and injuries.

## Country-specific findings

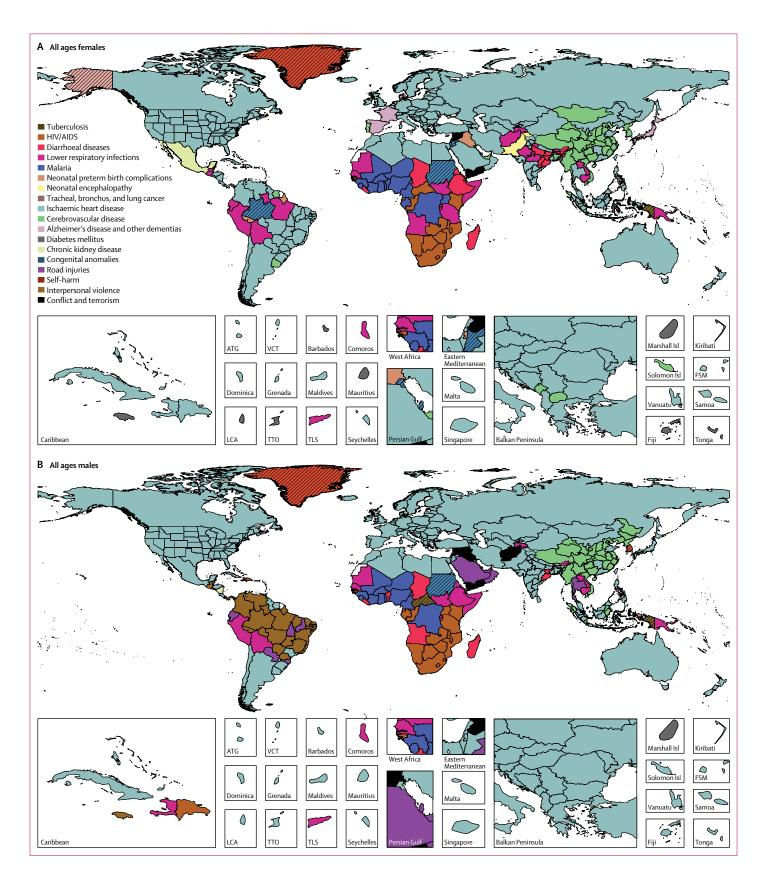
In 2016, the burden of all-cause YLLs ranged from an age-standardised rate of 6834·9 (95% UI 6702·8–6974·3) per 100 000 in Japan to 80 115·5 (68 631·5–92 475·5) per 100 000 in the Central African Republic, however, the causes that contributed the most YLLs varied with location—although regional patterns and patterns associated with SDI were also evident. The global shift toward NCDs for both sexes has been driven by the effects of population growth, ageing, and the epidemiological transition; 3.25 the leading cause in each location provides a very high-level view of how these

factors have affected patterns of premature mortality across the world. Detailed location-specific findings on YLLs are available online.

## Leading causes of YLLs

Figure 8 maps the leading Level 3 causes of YLLs in 2016 in 195 countries and territories by sex. Ischaemic heart disease was the leading cause of YLLs for men in 113 countries and for 97 countries for women, spanning both high-SDI and high-middle SDI locations as well as many lower SDI locations, such as Kyrgyzstan. For both sexes, cerebrovascular disease was the leading cause of YLLs for many countries in Southeast and East Asia. Interpersonal violence was the leading cause for men in a corridor that runs from Central America through Tropical Latin America. In India, ischaemic heart disease was the leading cause for men and women. The leading cause of YLLs in China was cerebrovascular disease for both men and women. Across much of sub-Saharan Africa, the leading cause for both men and women varied between HIV/AIDS, malaria, diarrhoeal diseases, and lower

For the **data visualtion tool** see https://vizhub.healthdata.org/ gbd-compare



respiratory infections; however, for men in the Central African Republic, tuberculosis was the leading cause. A few leading causes stand out for their departure from global or regional patterns; for men these included conflict in Syria, Yemen, and Afghanistan, and self-harm in Greenland and South Korea. For women, the general patterns were similar with the exception of a higher ranking for Alzheimer's disease as compared to men, in France, Spain, and Japan. Also notable were the high levels of YLLs for women from chronic kidney disease in Mexico, neonatal encephalopathy in Pakistan, cerebrovascular disease in Uruguay, and neonatal preterm birth complications in Iraq. Maternal disorders were not the leading cause of YLLs in any location.

## Observed YLLs compared to expected YLLs

The leading ten causes of YLLs by location and the ratio of the observed and expected YLLs on the basis of SDI alone in 2016 are detailed in figure 9. A variety of patterns emerge from this comparison, beginning with variation in leading causes by location. Globally, ischaemic heart disease and cerebrovascular disease were the leading causes of YLLs for both sexes for 123 countries in 2016, including in China (cerebrovascular disease [stroke]) and India (ischaemic heart disease). Countries where other causes ranked higher were primarily found in three GBD super-regions: sub-Saharan Africa, where HIV/AIDS was the leading cause of YLLs for 16 of 46 locations; North Africa and the Middle East where conflict and terrorism was the leading cause in three of 21 locations; and Latin America and the Caribbean, where either interpersonal violence or lower respiratory infections were the leading causes of YLLs in six of 32 locations. Nonetheless, ischaemic heart disease was common among countries of Latin America and the Caribbean, ranking in the leading three causes in all countries in the region, and lower respiratory infections were also commonly within the leading five causes of YLLs in South Asia and sub-Saharan Africa. For locations in the high-income GBD super-region, cancers, particularly the cause grouping of tracheal, bronchus, and lung cancer, ranked within the leading five causes of YLLs in 32 of 34 locations. In 2016, of the ten leading causes of YLLs globally, ischaemic heart disease was the cause for which YLLs were most often lower than expected on the basis of SDI alone (in 117 locations globally). This was commonly the case in the region of North Africa and the Middle East, where Saudi Arabia, Bahrain, Kuwait, and Qatar in particular had observed-to-expected ratios of YLLs for ischaemic heart disease below 0.50. Other leading causes for which observed YLLs were notably lower than expected

# Figure 8: Leading Level 3 causes of total YLLs by country, for all ages, females (A) and males (B)

ATG=Antigua and Barbuda. FSM=Federated States of Micronesia.
Marshall Isl=Marshall Islands. Solomon Isl=Solomon Islands. LCA=Saint Lucia.
TLS=Timor-Leste. TTO=Trinidad and Tobago. VCT=Saint Vincent and the
Grenadines. YLLs=years of life lost.

included neonatal preterm birth complications in many countries of both south Asia and southeast Asia, and cerebrovascular disease in western Europe. The opposite, where observed levels were much higher than expected on the basis of SDI, was most commonly noted in the case of HIV/AIDS and malaria in sub-Saharan Africa: diabetes mellitus, especially in Oceania; and cardiomyopathy and myocarditis, particularly in eastern and central Europe. In China, a number of cancers—lung cancer, liver cancer, stomach cancer, and oesophageal cancer—were within the leading ten causes of YLLs, and each of these caused higher than expected levels of YLLs on the basis of SDI: from 1.70 times higher for lung cancer to 5.43 times higher for liver cancer. For India, YLLs from tuberculosis, diarrhoeal diseases, COPD, and the residual category of other neonatal causes were more than twice as high as expected in 2016 based on SDI alone (3.75, 2.88, 2.18, and 2.43 times higher, respectively).

#### Discussion

#### Main findings

The quality of data available for estimating the global causes of death has improved; with the new rating system reported here, 50 countries had a higher star rating in the most recent period (2010-16) compared with their overall rating since 1980. The global transition from a pattern of premature mortality dominated by CMNN diseases to one dominated by NCDs and injuries can be seen in the 37 years of data examined for GBD 2016. This transition was characterised by declining rates of CMNN diseases in all SDI quintiles, with faster rates of decline in lower-SDI quintiles. NCDs surpassed CMNN diseases in terms of global all-ages YLL rate in 2009 and earlier—in 1992—for age-standardised rates. NCD age-standardised YLL rates also declined for each SDI quintile from 1980 to 2016, but rates of decline were slowest at low SDI and fastest for high SDI. Injury age-standardised YLL rates declined in each SDI quintile, although this was punctuated by large increases in some years due to fatal discontinuities from conflict and terrorism, disasters, and epidemics. The impact of these fatal discontinuities was more noticeable in lower-SDI quintiles. While declines in age-standardised YLL rates are an indicator of progress, the absolute numbers of YLLs increased for NCDs in all but the high-SDI quintile; these increases in absolute YLLs from NCDs occurred in tandem with steadily increasing life expectancy in most locations worldwide.21 Increasing numbers of YLLs and the associated higher prevalence of chronic diseases will drive rising needs for health service provision and pose substantial financial, workforce capacity, and managerial challenges for health systems. Declining agestandardised rates, but rising numbers of YLLs for noncommunicable diseases, such as breast cancer, oesophageal cancer, and ischaemic stroke, are fundamentally driven by population growth and rising average population age. Between the three broad Level 1 cause groups, there was greater heterogeneity in rates of change

	Data quality rating	1	2	3	4	5	6	7	8	9	10
Global	, ,	IHD (0.83)	Stroke (0.97)	LRI (1.68)	Diarrhoea (8.72)	Road Inj (0.77)	Malaria (2226-74)	NN Preterm (1·19)	HIV (12·36)	COPD (1-25)	NN Encep (2·22)
High-income		(0.6)	Lung C	Stroke	Alzheimer's	Self Harm	COPD	Colorect C	LRI	Road Inj	Breast C
High-income North		IHD	(0.99) Lung C	(0.65) COPD	(1·5) Stroke	(0.9) Self Harm	(1·29) Alzheimer's	(0.92) Road Inj	(1·2) Colorect C	(0·7) Drugs	(0.85) LRI
America Canada	****	(0.73) IHD	(1·1) Lung C	(1·8) Stroke	(0.59) Self Harm	(0.97) Alzheimer's	(1·11) Colorect C	(1·14) COPD	(0.84) Breast C	(6.73) Road Inj	(1·22) Diabetes
		(0.55) Self Harm	(1·08) Lung C	(0·46) IHD	(0.88) Stroke	(0.88) COPD	(0.83) Colorect C	(1·12) Alcohol	(0.87) Violence	(0.68) LRI	(1.51) NN Preter
Greenland	****	(6·23) IHD	(2·72) Lung C	(0-63) COPD	(1·03) <b>Stroke</b>	(1·64) Road Inj	(1.58) Alzheimer's	(8·15) Self Harm	(3·21) Drugs	(1·21) Colorect C	(2·05) LRI
USA	****	(0.75)	(1.11)	(1.88)	(0.61)	(1.19)	(1.14)	(0.98)	(7.17)	(0.84)	(1.27)
Australasia		IHD (0·44)	Lung C (0.68)	<b>Stroke</b> (0·46)	Self Harm (0.82)	Alzheimer's (0.95)	COPD (1·11)	Colorect C (0.81)	Breast C (0.78)	Road Inj (0.57)	Diabete: (1.08)
Australia	****	IHD (0.43)	Lung C (0.67)	<b>Stroke</b> (0⋅45)	Self Harm (0.81)	Alzheimer's (0.95)	COPD (1.06)	Colorect C (0.77)	Breast C (0.74)	Road Inj (0-55)	Diabete: (1·1)
New Zealand	****	IHD	Lung C	Stroke	Colorect C	COPD	Self Harm	Alzheimer's	Breast C	Road Inj	CKD
High-income Asia Pacific		(0.53) IHD	(0.76) Alzheimer's	(0-49) Stroke	(1·1) Self Harm	(1·26) Lung C	(0.84) Stomach C	(1·0) LRI	(1·01) Liver C	(0.62) Colorect C	(1.26) Pancreas
_		(0⋅38) IHD	(2·26) Diabetes	(0.86) Stroke	(1·36) Road Inj	(0.82) Congenital	(2·35) Lung C	(1·69) LRI	(3·42) Colorect C	(1·0) CKD	(1·32) COPD
Brunei	****	(0·44) IHD	(3·51) Alzheimer's	(0-55) Stroke	(1·18) Lung C	(1.86) Self Harm	(0·45) LRI	(0.96) Stomach C	(0.64) Colorect C	(1·79) Liver C	(0.73) Pancreas
Japan	****	(0.43)	(2.68)	(0·87)	(0.84)	(1-22)	(2.06)	(2-43)	(1.1)	(2-9)	(1.49)
Singapore	****	IHD (0.45)	LRI (2·28)	Lung C (0·57)	Alzheimer's (0.96)	Stroke (0.39)	Colorect C (0.77)	Self Harm (0.59)	CKD (1·64)	Liver C (1.83)	Breast ( (0.68)
South Korea	****	Self Harm (1.75)	Stroke (0-86)	IHD (0·27)	Lung C (0·79)	Liver C (4·82)	Alzheimer's	Stomach C (2·3)	Road Inj (0.93)	Diabetes (2-29)	Colorect (0.79)
Western Europe		IHD	Lung C	Alzheimer's	Stroke	COPD	(1·33) Colorect C	Self Harm	Breast C	LRI	Pancreas
•		(0.61) IHD	(1.04) Alzheimer's	(1.66) Lung C	(0.63) <b>Stroke</b>	(1·25) COPD	(0.98) Colorect C	(0.68) LRI	(1·0) Self Harm	(0.93) Breast C	(1·23) Oth Card
Andorra	****	(0·6) IHD	(1.72)	(0.73) Alzheimer's	(0·54) Self Harm	(1·4) Stroke	(0·85) COPD	(1·4) Colorect C	(0.67) Breast C	(0.93) Pancreas C	(1·46) Diabete
Austria	****	(0.79)	Lung C (0.89)	(1.5)	(0.92)	(0.43)	(1.09)	(0.81)	(0.91)	(1.34)	(1.58)
Belgium	****	IHD (0.56)	Lung C (1-21)	Alzheimer's (1.69)	<b>Stroke</b> (0.65)	Self Harm (1·18)	COPD (1·71)	Colorect C (0.89)	LRI (1·43)	Breast C (1·12)	Road In (0.68)
Cyprus	*****	IHD	Diabetes	Stroke (0.52)	Lung C (0.64)	Alzheimer's (1·22)	Road Inj	COPD	Breast C (0.9)	CKD (1-8)	Colorect (0.56)
Denmark	****	(0.69) IHD	(2·9) Lung C	COPD	Stroke	Colorect C	(0.9) Alzheimer's	(0·94) Breast C	Self Harm	LRI	Alcoho
		(0·49) IHD	(1·19) Stroke	(2·36) Alzheimer's	(0·71) Lung C	(1·07) Self Harm	(1·04) Colorect C	(1·11) Pancreas C	(0.75) Alcohol	(1·29) COPD	(6·27) Breast
Finland	****	(0.8)	(0.84)	(1.89)	(0.69)	(1.06)	(0.66)	(1.36)	(5-35)	(0.81)	(0.79)
France	****	IHD (0·4)	Lung C (1·1)	Alzheimer's (1.51)	Self Harm (1.03)	Stroke (0·5)	Colorect C (0.96)	Breast C (1·03)	Oth Cardio (1·6)	LRI (0.83)	Pancreas (1·19)
Germany	****	IHD (0.89)	Lung C (1·1)	<b>Stroke</b> (0.68)	Alzheimer's (1.55)	COPD (1·48)	Colorect C (1·07)	Self Harm (0·77)	Breast C (1·11)	Oth Cardio (1.98)	Pancreas (1·47)
Greece	****	IHD	Stroke	Lung C	Alzheimer's	COPD	Road Inj	Colorect C	Breast C	CKD	Pancreas
Iceland	****	(1·14) IHD	(1·22) Lung C	(1·33) Alzheimer's	(1·95) Stroke	(1·35) Self Harm	(0.8) COPD	(0.82) Colorect C	(1·04) LRI	(1·76) Breast C	(1·27) Pancreas
		(0.51) IHD	(0.81) Lung C	(1·11) Alzheimer's	(0·45) Stroke	(0·79) COPD	(0.94) Self Harm	(0.56) Colorect C	(0·95) <b>Breast C</b>	(0·71) LRI	(0.98) Congeni
Ireland	****	(0-54)	(0.76)	(0.99)	(0.41)	(1-15)	(0.74)	(0.79)	(0.88)	(0-85)	(1.03)
Israel	****	IHD (0-32)	Lung C (0.65)	Alzheimer's (1·13)	Stroke (0·3)	Diabetes (1·37)	<b>CKD</b> (1·59)	Colorect C (0.78)	Self Harm (0.48)	Road Inj (0·41)	Breast (0.87)
Italy	****	IHD (0.62)	Alzheimer's (2·37)	Lung C (1.08)	<b>Stroke</b> (0.69)	Colorect C (1·04)	COPD (1·03)	Breast C (1.06)	Diabetes (1.76)	Pancreas C (1·37)	Road Ir (0.56)
Luxembourg	****	IHD	Lung C	Stroke	Alzheimer's	Self Harm	COPD	Colorect C	Oth Cardio	Breast C	Pancreas
Malta	****	(0·46) IHD	(0·79) <b>Lung C</b>	(0.58) Stroke	(0.91) Alzheimer's	(0.74) Colorect C	(1·15) Breast C	(0·71) COPD	(1·78) LRI	(0.88) Diabetes	(0.95) Pancreas
		(0.86) IHD	(0·79) Lung C	(0.59) Stroke	(1·37) Alzheimer's	(0.82) COPD	(0.99) Colorect C	(0.82) Breast C	(0·92) LRI	(1·47) Self Harm	(1·32) Pancreas
Netherlands	****	(0·43) IHD	(1.22)	(0-63)	(1·19) Stroke	(1·69) COPD	(1.06)	(1·07) Self Harm	(1.34)	(0.71)	(1·26) Breast (
Norway	****	(0.5)	Lung C (0.75)	Alzheimer's (1·32)	(0.51)	(1.49)	Colorect C (0.92)	(0.79)	Drugs (4·4)	LRI (0-92)	(0.7)
Portugal	****	IHD (0.55)	Stroke (1·14)	Alzheimer's (2·16)	Lung C (1·04)	LRI (1·44)	Colorect C (1·64)	COPD (1·2)	Diabetes (1.65)	Stomach C (1.63)	Self Harı (0.64)
Spain	****	IHD	Alzheimer's (2·01)	Lung C	Stroke	COPD	Colorect C	Breast C	Self Harm	Oth Cardio (1.21)	LRI (0.63)
Sweden	****	(0·45) IHD	Stroke	(0.96) Alzheimer's	(0·51) Lung C	(1·33) Self Harm	(1·07) Colorect C	(0·79) COPD	(0.42) Prostate C	Breast C	Pancreas
		(0.68) IHD	(0.64) Lung C	(1·5) Alzheimer's	(0·71) Self Harm	(0.85) Stroke	(0.99) <b>COPD</b>	(1·01) Breast C	(2·17) Colorect C	(0.84) Pancreas C	(1·23) Falls
Switzerland	****	(0·5) IHD	(0·77) Lung C	(1·47) Stroke	(0·87) COPD	(0·43) Alzheimer's	(0·87) LRI	(0.86) Colorect C	(0.6) Breast C	(1.04) Self Harm	(1·62) Oth Card
UK	****	(0-56)	(1.07)	(0-63)	(1.7)	(1-49)	(1.57)	(0.92)	(1.04)	(0.58)	(1.31)
England	****	IHD (0.53)	Lung C (1-02)	Stroke (0·6)	Alzheimer's (1.46)	COPD (1.65)	LRI (1·57)	Colorect C (0.89)	Breast C (1·02)	Self Harm (0.54)	Oth Card (1.33)
Northern Ireland	****	IHD	Lung C	Stroke	Alzheimer's	COPD	LRI	Self Harm	Colorect C	Breast C	Road In (0.48)
Scotland	****	(0.63) IHD	(1·05) Lung C	(0.63) Stroke	(1·36) COPD	(1·58) Alzheimer's	(1·62) LRI	(0.79) Colorect C	(0.96) Self Harm	(1.03) Breast C	Drugs
		(0.77) IHD	(1·6) Lung C	(0.87) Stroke	(2·01) Alzheimer's	(1·71) COPD	(1·43) LRI	(1·2) Colorect C	(0.8) Breast C	(1·24) Self Harm	(5·34) Oth Card
Wales	****	(0.74)	(1.31)	(0.72)	(1.93)	(1.89)	(1.55)	(1.19)	(1.22)	(0.63)	(1.53)

	Data quality rating	1	2	3	4	5	6	7	8	9	10
Southern Latin America	5	IHD (0.57)	Stroke	LRI (1.6)	Road Inj	Self Harm	Lung C	COPD	Congenital	CKD (1.66)	NN Prete
Argentina	****	(0-57) IHD	(0.64) LRI	Stroke	(0.73) Road Inj	(0.8) Lung C	(0.75) COPD	(0.98) Self Harm	(1.07) Congenital	NN Preterm	(1·09) CKD
-		(0.66) IHD	(1.93) Stroke	(0.62) Road Inj	(0.75) Self Harm	(0.84) Stomach C	(1·1) Congenital	(0.79) Lung C	(1·1) LRI	(1·21) CKD	(1.72) Alzheim
Chile	****	(0-35) IHD	(0.62)	(0.69)	(0.78)	(1.47)	(1·05) COPD	(0.47)	(0.77)	(1·59) Alzheimer's	(0.77)
Uruguay	****	(0.58)	<b>Stroke</b> (0.96)	Lung C (1·5)	Self Harm (1·12)	<b>Road Inj</b> (0.76)	(1-42)	LRI (1·14)	Colorect C (1·73)	(1.39)	Breast ( (1-42)
Central Europe, eastern Europe, and central Asia		IHD (1.96)	Stroke (2·03)	Self Harm (1·47)	LRI (2·05)	Lung C (1.01)	CMP (4·46)	Road Inj (0-94)	Colorect C (1·18)	Alcohol (6-45)	COPD (0.91)
Eastern Europe		IHD	Stroke	Self Harm	CMP	Lung C	Road Inj	Alcohol	LRI	Violence	HIV
Belarus	****	(2·51) IHD	(2·6) Stroke	(2·04) Self Harm	(6·29) Lung C	(0.93) Road Inj	(1·19) Alcohol	(10·75) Stomach C	(1.75) Colorect C	(3·87) Falls	(19·25) Alzheim
		(2·82) IHD	(1·91) Stroke	(1.67) HTN HD	(0·95) Lung C	(0.94) Self Harm	(8.08) Alcohol	(1.85) Alzheimer's	(1.09) Colorect C	(2·51) CMP	(0.93) Stomach
Estonia	****	(1.54)	(1.05)	(7-6)	(0.91)	(1.13)	(10-41)	(1.09)	(0-97)	(2.71)	(1.6)
Latvia	****	IHD (2·12)	Stroke (2·4)	CMP (6·31)	Lung C (1-03)	Self Harm (1.38)	Colorect C (1·19)	Alzheimer's (1.18)	Alcohol (7-22)	Stomach C (1·73)	Road Ir (0.77)
Lithuania	****	IHD (2.12)	Stroke	Self Harm	Lung C	Alzheimer's (1·12)	Colorect C	Road Inj	CMP (2-86)	Stomach C	Alcoho
Moldova	****	(2·13) IHD	(1·72) Stroke	(2·31) LRI	(0.95) Cirr Alc	Self Harm	(1-07) Lung C	(0.95) Cirr HepC	Road Inj	(1·77) Colorect C	(7·29) Oth Cir
		(2·34) IHD	(1.85) Stroke	(1·15) Self Harm	(5·26) <b>CMP</b>	(1·17) Road Inj	(1·22) LRI	(4·08) Lung C	(0.52) Alcohol	(1.93) Violence	(5·48) <b>HIV</b>
Russia	****	(2.28)	(2.79)	(2.27)	(8-23)	(1.31)	(2.06)	(0.96)	(11-52)	(4.64)	(20.02
Ukraine	****	IHD (3·38)	Stroke (2·23)	Self Harm (1·47)	Lung C (0.98)	HIV (18-67)	Alcohol (8.98)	<b>Road Inj</b> (0.84)	Colorect C (1·41)	Cirr Alc (3·15)	Stomac (1.68)
Central Europe		IHD (1·37)	Stroke (1·71)	Lung C (1·4)	Colorect C (1.43)	Self Harm (0.92)	CMP (3·17)	COPD (1·12)	Alzheimer's (1.02)	LRI (1·12)	Road Ir (0.66
Albania	****	IHD	Stroke	Lung C	Oth Cardio	Congenital	LRI	Road Inj	Stomach C	Oth NN	Alzheim
Bosnia and		(1·22) IHD	(1.66) Stroke	(1·35) Lung C	(2.95) Diabetes	(0.82) Colorect C	(0.68) COPD	(0.38) Alzheimer's	(1·27) Breast C	(2.68) Oth Cardio	(1·1) Stomacl
Herzegovina	****	(1.35)	(1.82)	(2.41)	(3.2)	(2-23)	(0.98)	(1.43)	(1.26)	(2.18)	(1-22)
Bulgaria	****	IHD (2·31)	Stroke (3·13)	Lung C (1·24)	HTN HD (6.89)	Oth Cardio (3.75)	Colorect C (1.52)	(1·55)	Alzheimer's (1·21)	LRI (1·24)	Self Hai (0.72)
Croatia	****	IHD (1·44)	Stroke (1.87)	Lung C (1·49)	Colorect C (1.8)	Self Harm (0.96)	Alzheimer's (1-25)	COPD (1·31)	Breast C (1-22)	Road Inj (0.66)	HTN H (2·46
Czech Republic	****	IHD	Stroke	Lung C	Colorect C	Self Harm	Alzheimer's	COPD	LRI	Oth Cardio	Pancrea:
·		(1·23) IHD	(0.96) Lung C	(1·03) Stroke	(1·37) Colorect C	(0.84) COPD	(0.97) Self Harm	(1·07) HTN HD	(1·15) Alzheimer's	(1·93) <b>CMP</b>	(1.58) Cirr Al
Hungary	****	(1·63) IHD	(2·08) Stroke	(1·5) CMP	(2·05) Lung C	(1.97) Diabetes	(1·27) Colorect C	(3·54) Stomach C	(1·11) Breast C	(2·86) COPD	(3·22) HTN H
Macedonia	****	(1.12)	(2·61)	(12.37)	(1.49)	(2.77)	(1.36)	(1·55)	(1·22)	(0.86)	(2.27)
Montenegro	****	IHD (1·2)	Stroke (2·57)	Lung C (1.68)	Self Harm (0.72)	CMP (2·9)	Diabetes (1.69)	Road Inj (0.58)	Colorect C (0-93)	Alzheimer's (0.91)	Breast (1.07)
Poland	****	IHD	Stroke	Lung C	Self Harm	Colorect C	СМР	Alzheimer's	Road Inj	LRI	COPD
Romania	****	(1·16) IHD	(1·09) Stroke	(1·39) Lung C	(1·1) LRI	(1·31) HTN HD	(2.69) <b>CMP</b>	(0.94) Colorect C	(0·8) COPD	(1·17) Cirr Alc	(0.97) Alzhein
	****	(1·61) IHD	(2·76) Stroke	(1·28) CMP	(1·92) Lung C	(4·37) Colorect C	(4·02) Self Harm	(1·26) Diabetes	(1·17) COPD	(3·54) Breast C	(1·1) Alzhein
Serbia	****	(1.25)	(2.06)	(10-82)	(2.21)	(2.1)	(1.01)	(1.97)	(1-13)	(1.54)	(1.33)
Slovakia	****	IHD (1·43)	Stroke (1·14)	Lung C (0.93)	Colorect C (1.45)	LRI (1.6)	Self Harm (0.8)	Alzheimer's (0.79)	Road Inj (0.67)	Breast C (0.91)	Other Ca (1.7)
Slovenia	****	IHD	Lung C (1·04)	Stroke	Self Harm	Colorect C	Alzheimer's	CMP	Breast C	COPD	Pancrea
Central Asia		(0.68) IHD	LRI	(0.8) Stroke	(1·15) NN Enceph	(1·29) NN Preterm	(1·14) Road Inj	(2.06) Congenital	(0·9) Self Harm	(0·8) HTN HD	(1.33) Cirr He
		(1·46) IHD	(3·09) Stroke	(1·2) Lung C	(3.93) Diabetes	(1·48) LRI	(0.72) Congenital	(1·2) COPD	(0.96) Breast C	(2·92) Road Inj	(4·34 Stomac
Armenia	****	(1.6)	(0.91)	(1.35)	(2.6)	(1.04)	(1.08)	(0.98)	(1-35)	(0.45)	(1.23)
Azerbaijan	****	IHD (1·69)	LRI (3·72)	Stroke (1·16)	NN Enceph (7.46)	NN Preterm (2.09)	Congenital (1.55)	Diabetes (1.52)	Lung C (0.68)	Road Inj (0·47)	Stomac (1-39)
Georgia	****	IHD (2·02)	Stroke (2·41)	Road Inj (0.85)	Lung C (1·17)	HTN HD (3·7)	COPD (1·17)	Diabetes (1.65)	NN Preterm (1·15)	NN Enceph (2·41)	Alzhein (1·23)
Kazakhstan	****	IHD	Stroke	Self Harm	Road Inj	LRI	Congenital	COPD	NN Preterm	Violence	Cirr He
Kyrqyzstan		(1·49) IHD	(1·44) Stroke	(1·79) LRI	(0.97) NN Preterm	(1·4) NN Enceph	(1·47) Congenital	(1·24) Road Inj	(1·33) Oth NN	(2·0) Self Harm	(5·19) COPD
, 3,	****	(1·24) IHD	(1·09) Stroke	(1·27) Liver C	(1·49) LRI	(2·35) NN Enceph	(1·01) Road Inj	(0.63) Self Harm	(2·49) NN Preterm	(1·02) Congenital	(0.8) Alcoho
Mongolia	****	(1.15)	(1.96)	(10.83)	(1.72)	(3.7)	(0.98)	(1.86)	(1-12)	(1.1)	(7.09)
Tajikistan	****	LRI (1.89)	IHD (0⋅9)	NN Preterm (1·19)	NN Enceph (1.67)	Diarrhoea (1.85)	Stroke (0.69)	Congenital (0.81)	Drown (1·2)	Oth NN (1·56)	Road II (0-27)
Turkmenistan	****	IHD	LRI	Stroke	Congenital	NN Preterm	NN Enceph	Cirr HepB	CKD	Self Harm	Road Ir
Uzbekistan	****	(1·38) IHD	(4·25) LRI	(1·4) Stroke	(3·13) HTN HD	(2·95) NN Enceph	(5·59) Road Inj	(6.04) Self Harm	(2·11) Diabetes	(0.69) Cirr HepB	(0.51) Congeni
Latin America and		(1·59) IHD	(3·35) Violence	(0.93) Road Inj	(6.03) LRI	(3·71) Stroke	(0.74) Diabetes	(0.95) Congenital	(1·44) CKD	(4·63) NN Preterm	(0.68 COPD
Caribbean		(0.53)	(3.69)	(0.87)	(1.14)	(0.53)	(1-64)	(0.99)	(2.05)	(0.84)	(0.69
Central Latin America		Violence (4·07)	IHD (0·47)	CKD (2-93)	Road Inj (0.77)	Diabetes (1.96)	LRI (0.91)	Congenital (1.03)	Stroke (0.35)	NN Preterm (0.86)	Self Har (0.53)
Colombia	****	Violence	IHD	Road Inj	Stroke	Congenital	LRI	NN Preterm	COPD	CKD	Self Har
Costa Rica		(5·37) IHD	(0·45) Road Inj	(0.62) CKD	(0.32) Congenital	(0.75) Violence	(0.55) Stroke	(0.66) Self Harm	(0.71) Alzheimer's	(1·09) Stomach C	(0.47) NN Prete
	****	(0·41) Violence	(0.67) IHD	(1·79) <b>CKD</b>	(0.78) Road Inj	(1·34) LRI	(0.25) Diabetes	(0.55) Alcohol	(1·12) Congenital	(1·07) Self Harm	(0.55) <b>Stroke</b>
El Salvador	****	(6·51)	(0.63)	(3·78)	(0.78)	(0·74)	(1·5)	(5·41)	(0.65)	(0·91)	(0·28)

	Data quality rating	1	2	3	4	5	6	7	8	9	10
Guatemala	****	LRI (1·13)	Violence (3·49)	IHD (0.38)	NN Preterm (0.6)	Diarrhoea (1.08)	Road Inj (0.54)	Diabetes (1·47)	Congenital (0.73)	CKD (1·57)	Stroke (0.31)
Honduras	*****	IHD	Violence	Stroke	NN Preterm	CKD	Road Inj	Congenital	LRI	Diarrhoea	NN Ence
		(0.86) IHD	(3·17) CKD	(0.58) Diabetes	(0.58) Violence	(1.68) Road Inj	(0.45) Congenital	(0·52) LRI	(0·25) Stroke	(0·7) NN Preterm	(0.62) Cirr Hep
Mexico	****	(0.43)	(4.23)	(2-95)	(2-97)	(0.81)	(1.28)	(0.88)	(0.32)	(0.94)	(2.91)
Nicaragua	****	IHD (0.41)	CKD (2·42)	LRI (0⋅39)	Road Inj (0.42)	Congenital (0.6)	Violence (1.03)	Diabetes (0.94)	Stroke (0·26)	NN Preterm (0.33)	Self Hari (0.78)
Panama	****	IHD	Violence	Road Inj	Congenital	LRI	Stroke	HIV	Diabetes	CKD	NN Prete
	^^^^	(0⋅36) Violence	(3·32) IHD	(0.78) Road Inj	(1·37) Stroke	(1·18) Congenital	(0.45) NN Preterm	(11·87) CKD	(1·57) LRI	(2·0) Diabetes	(0.8) Self Hari
Venezuela	****	(8·16)	(0.62)	(1.33)	(0.47)	(1.23)	(1.41)	(2.26)	(0.98)	(1.67)	(0·77)
Andean Latin America		LRI	IHD (0.22)	Road Inj	NN Preterm	Congenital	Stroke	CKD	NN Enceph	Violence	Diabete
Bolivia	****	(1·51) LRI	(0.33) NN Preterm	(0.68) IHD	(0.93) Congenital	(0.97) Road Inj	(0⋅34) Stroke	(1·43) NN Enceph	(1·11) CKD	(0.84) NN Sepsis	(0.8) Diabete
DOIIVIA	****	(1.65)	(1.28)	(0.54)	(1.25)	(0.69) Violence	(0.53)	(1·28)	(1.66)	(2·47)	(0.95)
Ecuador	****	Road Inj (0.98)	LRI (1.06)	IHD (0⋅32)	NN Preterm (1.09)	(1·77)	Congenital (0.98)	CKD (1·92)	<b>Stroke</b> (0·35)	Diabetes (1·15)	Disaste (46-67
Peru	****	LRI	IHD	Road Inj	Congenital	NN Preterm	F Body	Stroke	NN Enceph	NN Sepsis	CKD
Caribbasa		(1·6) IHD	(0·27) Stroke	(0.52) HIV	(0.85) LRI	(0.64) Road Inj	(5.97) Diabetes	(0.26) Congenital	(1·18) Diarrhoea	(3·16) NN Preterm	(1.08) NN Ence
Caribbean		(0.8)	(0.94)	(19-53)	(1.49)	(0.73)	(1.95)	(1.08)	(6-37)	(1.01)	(2.07)
Antigua and Barbuda	****	IHD (0.46)	Diabetes (3·35)	Stroke (0.7)	LRI (1·29)	CKD (2-46)	HIV (9-87)	Road Inj (0·47)	Oth Cardio (2.05)	Prostate C (3.02)	Breast ( (1.01)
The Bahamas	****	IHD	HIV	Stroke	Violence	HTN HD	Diabetes	LRI	Road Inj	CKD	Breast (
		(0.65) <b>IHD</b>	(31·15) Diabetes	(0.89) Stroke	(5·2) LRI	(5·11) Prostate C	(2·95) CKD	(1.64) Breast C	(0.91) Colorect C	(2·87) Violence	(1.68) Alzheim
Barbados	****	(0.57)	(5·25)	(1.08)	(1.96)	(4·9)	(2.76)	(1.7)	(1.41)	(2.33)	(1.12)
Belize	****	IHD (0.47)	Violence (2·23)	HIV (13-84)	LRI (0.76)	Road Inj	Diabetes	NN Preterm (0.69)	<b>Stroke</b> (0·44)	Congenital (0.72)	CKD (1.61)
Bermuda		(0·47) <b>IHD</b>	Stroke	Lung C	(0.76) HIV	(0.72) Road Inj	(1.79) Diabetes	Colorect C	CKD	Breast C	Prostate
beiiiiuua	****	(0.52)	(0.49)	(0.71)	(16-38)	(0.64)	(1.65)	(0.95)	(1.54)	(0.87)	(2-23)
Cuba	****	IHD (0.88)	Stroke (0.96)	Lung C (1-43)	LRI (1·37)	Self Harm (0.75)	Alzheimer's (1·31)	COPD (1.01)	Colorect C (1·1)	CKD (1·73)	Prostate (3.03)
Dominica	****	IHD	Diabetes	Stroke	CKD	LRI	Road Inj	NN Enceph	Prostate C	Congenital	HTN HI
		(0⋅57) <b>IHD</b>	(3.62) HIV	(0.8) NN Preterm	(3·37) Stroke	(1·33) Road Inj	(0.81) Violence	(3·73) Congenital	(7·24) LRI	(1.26) NN Sepsis	(3·24) Diabete
Dominican Republic	****	(0.67)	(29-32)	(1.7)	(0.63)	(0.82)	(2.01)	(1.1)	(0.89)	(6.8)	(0.96)
Grenada	****	IHD (0.71)	Stroke (1.06)	Diabetes (3-44)	LRI (1.82)	CKD (2-96)	Road Inj (0.71)	Drown (1.96)	NN Preterm (0.76)	Congenital (0.72)	Prostate (5·14)
Guyana	****	IHD	Stroke	Diabetes	Self Harm	HIV	Road Inj	LRI	Violence	NN Preterm	CKD
doyana	^^^^	(1.17)	(1.4)	(3.72)	(2.59)	(16·79)	(0.84)	(0.97)	(2.19)	(1·08)	(1.96)
Haiti	****	IHD (1·25)	LRI (0⋅5)	HIV (40-48)	Diarrhoea (0.73)	Stroke (1·32)	NN Enceph (1·12)	Congenital (1·12)	Road Inj (0.97)	Oth NN (1.59)	NN Prete (0.38)
Jamaica	****	Diabetes	Stroke	IHD	Violence	NN Preterm	Congenital	CKD	LRI	Lung C	Road In
Donata Dia-		(4·18) IHD	(1·1) Diabetes	(0.46) Violence	(3·4) Stroke	(1·73) LRI	(1·16) CKD	(2·13) Road Inj	(0.75) Alzheimer's	(0.87) COPD	(0.4) Colorect
Puerto Rico	****	(0.6)	(6-21)	(7.75)	(0.59)	(1.95)	(3-53)	(0.98)	(0.99)	(1.04)	(0.79)
Saint Lucia	****	IHD (0.46)	Stroke (0.85)	Diabetes (3.02)	Violence (2·57)	Road Inj (0.67)	CKD (2·22)	LRI (0.85)	NN Preterm (0.88)	Oth Cardio (2·35)	Prostate (4·18)
Saint Vincent and	****	IHD	Diabetes	Stroke	Violence	LRI	HIV	CKD	NN Preterm	Road Inj	HTN HI
the Grenadines		(0⋅87) IHD	(3.85) Stroke	(1.03) NN Preterm	(2.52) Self Harm	(0.91) LRI	(12·09) Road Inj	(2·09) Diabetes	(0.75) Congenital	(0·47) CKD	(2.65) NN Ence
Suriname	****	(0.77)	(1.23)	(2.13)	(1.85)	(1.31)	(0.88)	(2.39)	(1.43)	(2.72)	(2.29)
Trinidad and Tobago	****	IHD (0.00)	Diabetes (8-38)	Stroke (1-02)	Violence	Road Inj	CKD	HIV (16-02)	Self Harm	LRI (1-05)	Congeni
Virgin Islands	****	(0.99) IHD	Stroke	Diabetes	(4·55) Violence	(0.95) HIV	(3·16) Prostate C	(10.02) CKD	(0·94) Lung C	Colorect C	(1.04) HTN HI
Viigiii isianus	****	(1.43)	(1.18)	(6·25)	(9·07)	(36-31)	(5.49)	(4·4)	(0.77)	(1.42)	(3.96)
Tropical Latin America		<b>IHD</b> (0.6)	Violence (4·52)	Road Inj (1.06)	Stroke (0.7)	LRI (1·09)	Congenital (0.88)	Diabetes (1·4)	COPD (0.96)	Alzheimer's (1·45)	NN Prete (0.68)
Brazil	****	IHD	Violence	Road Inj	Stroke	LRI	Congenital	Diabetes	COPD	Alzheimer's	NN Prete
Paraguay		(0.6) <b>IHD</b>	(4·73) Road Inj	(1.07) Stroke	(0.7) Violence	(1·13) Diabetes	(0.9) NN Preterm	(1·41) Congenital	(0·97) <b>LRI</b>	(1·44) CKD	(0.68) Self Hari
Paraguay	****	(0.58)	(1.05)	(0.68)	(1.82)	(1.71)	(0.97)	(1.0)	(0.67)	(1.72)	(0.57)
outheast Asia, east Asia, nd Oceania		Stroke (1.56)	IHD (0.73)	Road Inj (0.92)	Lung C (1-42)	(1.51)	Liver C (4·24)	LRI (0.85)	Stomach C (1·48)	Diabetes (1.05)	Alzheim (1·19)
East Asia		Stroke	IHD	Lung C	Road Inj	COPD	Liver C	Stomach C	Alzheimer's	Self Harm	Oesopha
		(1·74) Stroke	(0.73) IHD	(1.68) Road Inj	(0.99) Lung C	(1.84) COPD	(5·4) Liver C	(1.92) Stomach C	(1·25) Alzheimer's	(0.53) Self Harm	(3·25) Oesopha
China	****	(1.74)	(0.74)	(0.97)	(1.7)	(1.81)	(5.43)	(1.93)	(1.27)	(0.52)	(3.31)
North Korea	****	Stroke (2·2)	IHD (1⋅05)	(3.02)	Lung C (7·46)	Road Inj (0.92)	Congenital (0.92)	NN Preterm (0.55)	LRI (0·29)	NN Enceph (0.71)	Stomach (3.01)
Taiwan	****	(2·2) IHD	Liver C	Stroke	Lung C	Diabetes	Self Harm	Road Inj	Colorect C	LRI	Alzheim
(Province of China)	AAAAA	(0.4)	(5·7)	(0·72)	(0.84)	(3.68)	(1·0)	(1·1)	(0.98)	(1·37)	(0.94)
Southeast Asia		IHD (0.74)	Stroke (1·12)	LRI (1·19)	Road Inj (0.73)	TB (6.04)	Diabetes (1.62)	NN Preterm (0.85)	Congenital (0.72)	CKD (1·55)	NN Ence (1.24)
Cambodia	****	LRI	Stroke	IHD	NN Preterm	Road Inj	NN Enceph	Malaria	Drown	TB	Oth Cir
		(1·01) IHD	(1.0) Stroke	(0.57) TB	(0.66) Diabetes	(0.72) NN Preterm	(0.78) Road Inj	(94-35) LRI	(1.09) Diarrhoea	(0.9) NN Enceph	(3·36) Congeni
Indonesia	****	(0.91)	(1.27)	(9.38)	(2.16)	(1.09)	(0.65)	(0.79)	(4-47)	(1.75)	(0.69)
Laos	****	LRI (1.7)	NN Preterm	Congenital (2·0)	IHD (0.8E)	NN Enceph (1.86)	Stroke	Road Inj	Diarrhoea	Oth NN	TB
Malaysia	****	(1·7) IHD	(1·77) LRI	Stroke	(0.85) Road Inj	(1.86) Lung C	(1.01) Diabetes	(0.79) Self Harm	(0.82) <b>COPD</b>	(1-62) CKD	(1·37) Congenit
iviaiaysia	^^^	(0.79)	(2.11)	(0.72)	(1.09)	(0.5)	(1.15)	(0.46)	(0.59)	(1.22)	(0.66)

	Data quality rating	1	2	3	4	5	6	7	8	9 Alzheimer's	10
Maldives	****	IHD (0.55)	Stroke (0·3)	CKD (1·37)	COPD (0.71)	Congenital (0.38)	Road Inj (0-22)	Diabetes (0.54)	NN Preterm (0·32)	(0.8)	Drowr (0.69)
Mauritius	****	Diabetes	IHD	CKD	Stroke	Road Inj	LRI	Self Harm	HTN HD	Alzheimer's	NN Prete
Waoniio3	^^^^	(9-92)	(0.96)	(6-67)	(0.91)	(0.56)	(0.86)	(0.66)	(2.24)	(1.16)	(0.91)
Myanmar	****	Stroke (1.04)	LRI (0-86)	Road Inj (0.75)	IHD (0·4)	TB (3·14)	NN Enceph (1-29)	NN Preterm (0.56)	Malaria (330·01)	COPD (1·15)	Diabete (1.16)
Philippines	****	IHD	LRI	Stroke	ТВ	NN Preterm	Congenital	CKD	Violence	NN Sepsis	Diabete
i illippilles	^^^^	(0.92)	(1.66)	(1.05)	(5.06)	(0.91)	(1.01)	(2-24)	(1.55)	(4.52)	(1.23)
Sri Lanka	****	IHD (0.82)	Self Harm (1.63)	Diabetes (2·49)	Stroke (0.63)	Road Inj (0.47)	LRI (0.68)	CKD (1.63)	Asthma (5.76)	COPD (0.78)	Alzheim (1·21)
Seychelles	****	IHD	LRI	HTN HD	Stroke	CKD	Road Inj	Drown	Colorect C	Congenital	HIV
Seyenenes	~~~~	(0.69)	(2.19)	(6-31)	(0.72)	(3.7)	(0.59)	(2.73)	(1·51) CKD	(0.86)	(8-32)
Thailand	****	IHD (0.44)	Road Inj (1-28)	Stroke (0.82)	LRI (1.59)	Liver C (5-36)	HIV (13-66)	Lung C (1·16)	(2·47)	Diabetes (1.58)	Self Hai (0.83)
Timor-Leste	****	LRI	Diarrhoea	NN Preterm	IHD	Congenital	Stroke	NN Enceph	HIV	Road Inj	ТВ
Tillior Eeste		(0.77)	(1·5) IHD	(0·89)	(0·62)	(0.96) LRI	(0.64)	(1.08)	(8-27)	(0·32)	(0.81) TB
Vietnam	****	Stroke (1.28)	(0·53)	Road Inj (0-92)	Lung C (2·3)	(0·52)	Congenital (0.69)	Liver C (3·38)	Diabetes (1.07)	Drown (1·27)	(2.52)
Oceania		LRI	IHD	Stroke	Diabetes	COPD	NN Preterm	Congenital	Road Inj	Asthma	CKD
o ccama		(0·94) IHD	(1.41)	(1·41) Stroke	(2·95)	(2·42) LRI	(0.67) COPD	(1.03)	(0.75)	(5.54)	(1.7)
American Samoa	****	(0·58)	Diabetes (4-05)	(0.66)	<b>CKD</b> (2.98)	(0·99)	(0.74)	Drown (1·97)	Road Inj (0.36)	Endocrine (4.06)	Lung (0.51)
Federated States	****	IHD	Stroke	Diabetes	LRI	CKD	Self Harm	Road Inj	COPD	HIV	Drow
of Micronesia		(1.37)	(1.53)	(4.17)	(0.91)	(3.03)	(1.99)	(0.68)	(1.51)	(8.79)	(1.37)
Fiji	****	Diabetes (17·16)	IHD (1.58)	Stroke (1·19)	LRI (2·55)	<b>CKD</b> (5·7)	Congenital (1.43)	NN Preterm (1.56)	Asthma (9·34)	Self Harm (1·01)	Road I (0.66
Guam	****	IHD	Stroke	Diabetes	Self Harm	Lung C	LRI	CKD	Road Inj	COPD	Congen
Guain	10000	(1.42)	(1.1)	(3.68)	(1.4)	(1.07)	(2.06)	(3.64)	(1.01)	(1.15)	(1.62
Kiribati	****	IHD (1·41)	Diabetes (5.92)	Stroke (1.77)	LRI (0·4)	NN Preterm (0.64)	Congenital (1.15)	NN Enceph (0-95)	TB (1·57)	Self Harm (2·92)	Diarrho (0.37)
Marshall Islands	****	Diabetes	IHD	Stroke	LRI	CKD	NN Preterm	Self Harm	Road Inj	Congenital	COPE
	****	(11-3)	(1.04)	(1.05)	(0.77)	(2.57)	(0.79)	(1.76)	(0.59)	(0.72)	(1.08
Northern Mariana Islands	****	IHD (0-28)	Stroke (0.48)	Diabetes (1.96)	Self Harm (0.8)	Road Inj (0.67)	CKD (1.86)	Drown (2.81)	Lung C (0·43)	LRI (0.68)	Violen (1.41)
	****	LRI	IHD	Stroke	COPD	NN Preterm	Congenital	Road Inj	Asthma	Diabetes	STD
Papua New Guinea	жини	(0.77)	(1.57)	(1.61)	(3.05)	(0.63)	(1.1)	(0.9)	(5·14)	(2.44)	(3.59
Samoa	****	IHD (0-97)	Stroke (0.9)	Diabetes (2·25)	LRI (0·45)	CKD (1.82)	Self Harm (1·17)	Road Inj (0-33)	COPD (0·74)	Congenital (0.42)	NN Preto (0.28
Solomon Islands	****	IHD	Stroke	LRI	Diabetes	CKD	NN Preterm	Congenital	COPD	Road Inj	Self Ha
Solomon Islands	инин	(1.58)	(1.64)	(0.4)	(3.61)	(2-2)	(0.43)	(0.77)	(1.52)	(0.6)	(1.89
Tonga	****	IHD (0.81)	Diabetes (3.59)	LRI (0.64)	Stroke (0.66)	NN Preterm (0.69)	CKD (2·0)	Road Inj (0.48)	Liver C (3·79)	Congenital (0.56)	(0·9)
Vanuatu	****	IHD	Stroke	LRI	Diabetes	NN Preterm	Congenital	CKD	Road Inj	COPD	Self Ha
	инин	(1.95)	(1.73)	(0.66)	(2.71)	(0.66)	(1.07)	(1.96)	(0.61)	(1.52)	(1.79)
North Africa and Middle East		IHD (0.91)	Conflict/terror (60-93)	Road Inj (1·19)	Congenital (1.73)	NN Preterm (1.66)	LRI (1.06)	Stroke (0.61)	Diarrhoea (3·13)	Diabetes (1.03)	(1.23)
Afghanistan	****	LRI	Conflict/terror	IHD	Congenital	Road Inj	NN Preterm	Stroke	Meningitis	TB	Oth N
Aignamstan	****	(0.48)	(31-07)	(2.47)	(2.06)	(2.11)	(0.66)	(1.37)	(1.02)	(0.73)	(0.88
Algeria	****	IHD (0.73)	NN Preterm (1.66)	Congenital (1.72)	Road Inj (0-97)	Stroke (0.49)	LRI (0.51)	Diabetes (0-92)	CKD (1·19)	Alzheimer's (1.27)	Breast (0.83
Bahrain	****	IHD	Diabetes	Road Inj	Self Harm	Congenital	CKD	Stroke	LRI	Breast C	NN Prete
Dallialli	****	(0.42)	(2.6)	(0.62)	(0.54)	(0.64)	(1.02)	(0.17)	(0.37)	(0.58)	(0.38
Egypt	****	IHD (1·31)	Road Inj (1·14)	LRI (1-22)	Stroke (0.8)	Diarrhoea (4·8)	Congenital (1·17)	Cirr HepC (5·36)	Diabetes (1.05)	NN Preterm (0.54)	(1.21)
l		IHD	Road Inj	NN Preterm	Congenital	Stroke	HTN HD	Diabetes	LRI	Self Harm	Oth N
Iran	****	(0.71)	(1.84)	(2.79)	(1.96)	(0.49)	(2.11)	(1.2)	(0.7)	(0.49)	(3.31)
Iraq	****	Conflict/terror (171·4)	NN Preterm (1·34)	IHD (1·24)	Congenital (1.49)	Road Inj (0.77)	LRI (0-29)	Stroke (0.66)	NN Sepsis (2.09)	Diabetes (1·43)	NN Ence (0.42
lordan	4.4.4.4	IHD	Congenital		Conflict/Terro		LRI	Stroke	Diabetes	(1·43) CKD	NN Sep
Jordan	****	(0.48)	(1.98)	(1.69)	(37-5)	(0.74)	(0.67)	(0.33)	(0.99)	(1.26)	(2.92
Kuwait	****	IHD (0.41)	Road Inj (1·0)	Congenital (1.86)	Stroke (0.23)	NN Preterm (1.36)	LRI (0.63)	Self Harm (0-22)	HTN HD (0.8)	Breast C (0·32)	(0.59
Lebanon	4.4.4.4	(0·41) IHD	Conflict/terror	Lung C	Congenital	Alzheimer's	Stroke	Road Inj	Diabetes	Breast C	NN Preto
LEDATION	****	(0.66)	(14-31)	(0.56)	(1.07)	(0.88)	(0.25)	(0.41)	(1.04)	(0.77)	(0.99
Libya	****	IHD (0.72)	Conflict/terror (46·12)	Road Inj (1·54)	Stroke (0.52)	CKD (2·33)	Congenital (1.34)	Lung C (0.46)	NN Preterm (1.36)	Diabetes (1·24)	LRI (0.71)
Marasss	4.4.4.4	IHD	Road Inj	(1·54) TB	Stroke	NN Preterm	Congenital	Diabetes	CKD	LRI	Lung
Morocco	****	(1.08)	(0.94)	(4.11)	(0-56)	(0.73)	(0.71)	(1.26)	(1.4)	(0.38)	(0.96
Palestine	****	NN Preterm (0.98)	IHD (1·0)	Congenital (1·2)	Stroke (0.49)	Road Inj (0.51)	NN Sepsis (1.06)	LRI (0·13)	NN Enceph (0·34)	CKD (0.96)	Diabet (0.88
Oman	4.4.4.4	Road Inj	(I-0)	Diabetes	Stroke	Congenital	LRI	NN Preterm	Oth NN	Self Harm	CKD
Oman	****	(2-24)	(0.57)	(1.43)	(0-32)	(0.62)	(0.49)	(0.51)	(1.31)	(0.26)	(0.59
Qatar	****	Road Inj (1.86)	IHD (0·23)	Congenital (1.03)	Self Harm (0.46)	NN Preterm (0-96)	Diabetes (0.9)	Stroke (0·15)	Falls (1·05)	Mech (1.75)	<b>CKD</b> (0.54
c la la		(1-86)	Road Inj	Stroke	Congenital	CKD	(0·9) <b>LRI</b>	NN Preterm	Diabetes	(1·75) Falls	Alzhein
Saudi Arabia	****	(0.46)	(1.81)	(0.38)	(1.09)	(1.56)	(0.67)	(0.68)	(0.61)	(1.03)	(0.38
Sudan	****	Congenital	NN Preterm	IHD (1.00)	Road Inj	LRI (0.6)	Stroke	Diarrhoea	STD (F. 96)	NN Enceph	Malari
		(2.78) Conflict/terror	(1·62) IHD	(1.09) Stroke	(1·48) Road Inj	(0.6) Congenital	(0.66) <b>LRI</b>	(0.73) Leukemia	(5.86) CKD	(0.54) NN Preterm	(74·32 Alzhein
Syria	****	(872-76)	(1.18)	(0.49)	(0.4)	(0.56)	(0-32)	(1.51)	(0.77)	(0.26)	(0.87
Tunisia	****	IHD (0.03)	Road Inj	Stroke	Congenital	Lung C	CKD	NN Preterm	Alzheimer's	Diabetes	LRI
		(0.92) IHD	(0.99) Congenital	(0.59) Lung C	(0.85) Stroke	(1.01) NN Preterm	(1·6) Road Inj	(0.74) Alzheimer's	(1·56) COPD	(1.05) Diabetes	(0.52) CKD
Turkey	****	(0.54)	(1.45)	(0.98)	(0.41)	(1.47)	(0.62)	(1.33)	(0.83)	(1.24)	(1.34)

	Data quality rating	1	2	3	4	5	6	7	8	9	10
United Arab Emirates	****	Road Inj (2·33)	IHD (0.65)	<b>Stroke</b> (0.65)	CKD (1.66)	Congenital (0.86)	<b>COPD</b> (0.6)	Diabetes (0.92)	Self Harm (0-36)	Falls (1·33)	Med Tre (5·43)
Yemen	****	Conflict/terror (193-67)	NN Preterm (1·45)	IHD (1·15)	Road Inj (1·4)	Diarrhoea (0.74)	Congenital (1·47)	LRI (0·27)	Stroke (0.69)	STD (4·62)	NN Ence (0.41)
South Asia		IHD (1·19)	LRI (0.79)	Diarrhoea (2·18)	Stroke (0.78)	COPD (1·94)	NN Preterm (0.72)	<b>TB</b> (2·97)	Road Inj (0.62)	NN Enceph (1·14)	Oth NI (2·4)
Bangladesh	****	IHD	Stroke	LRI	NN Enceph	Oth NN	COPD	Road Inj	Drown	NN Preterm	Diarrho
Bhutan	****	(0.78) IHD	(1·04) LRI	(0.38) NN Preterm	(0.95) Stroke	(1.61) Oth NN	(1·24) Congenital	(0.43) NN Enceph	(0.93) COPD	(0·29) Road Inj	(0.35) Intest I
		(0.73) IHD	(0·73) LRI	(0.84) Diarrhoea	(0·47) COPD	(2·39) Stroke	(0.73) TB	(1.06) NN Preterm	(1·2) Self Harm	(0·39) Road Inj	(71.84 Oth NI
India	****	(1·23) IHD	(0·9) LRI	(2.88) NN Enceph	(2·18) Stroke	(0.75) <b>COPD</b>	(3·75) Oth NN	(0.77) Diarrhoea	(1·78) Road Inj	(0.64) Self Harm	(2·43) NN Prete
Nepal	****	(1.05)	(0-39)	(1.01)	(0-63)	(1.67)	(1.53)	(0.3)	(0.48)	(1.15)	(0.21)
Pakistan	****	IHD (1·3)	NN Enceph (2·75)	Diarrhoea (1-41)	LRI (0-56)	NN Preterm (0.84)	Stroke (0.81)	Oth NN (2·74)	Road Inj (0.71)	TB (1.86)	Congeni (0.63)
Sub-Saharan Africa		Malaria (192-37)	HIV (69-94)	LRI (0.78)	Diarrhoea (1.25)	NN Enceph (1.54)	NN Preterm (0.79)	TB (1·74)	PEM (2·0)	NN Sepsis (2·07)	Mening (2.48
Southern sub-Saharan Africa		HIV (243·3)	LRI (3·45)	TB (19·65)	Diarrhoea (16.08)	Road Inj (1.63)	Violence (4·38)	Diabetes (2.89)	IHD (0.41)	NN Preterm (1.75)	NN Ence (3.25)
Botswana	****	HIV	LRI	ТВ	Diarrhoea	IHD	Diabetes	Road Inj	Stroke	Self Harm	Violen
Lesotho	****	(171·87) HIV	(1·96) <b>TB</b>	(15·43) Diarrhoea	(13·16) LRI	(0.43) Road Inj	(2.86) Violence	(0.89) NN Preterm	(0.59) Oth NN	(1·21) Stroke	(2·0) Diabet
		(355·12) HIV	(15·78) Diarrhoea	(6·19) LRI	(1·71) TB	(1·53) Road Inj	(3.66) NN Preterm	(1·24) Oth NN	(4·72) Violence	(1·03) IHD	(2-82) NN Ence
Namibia	****	(122-14)	(8-82)	(1.76)	(7-06)	(1.06)	(1.21)	(4.9)	(2.0)	(0.38)	(1.82)
South Africa	****	HIV (317·36)	LRI (3-99)	Road Inj (2·14)	Violence (6.99)	<b>TB</b> (26-95)	Diabetes (3.82)	<b>IHD</b> (0·42)	Diarrhoea (17·52)	<b>Stroke</b> (0.65)	NN Prete (1.81)
Swaziland	****	HIV (210-95)	Diarrhoea (8-85)	LRI (2·31)	<b>TB</b> (9.63)	Road Inj (1·29)	NN Preterm (1.18)	Oth NN (4.65)	Diabetes (2.69)	Violence (2·03)	IHD (0.42
Zimbabwe	****	HIV (156.42)	LRI (1-09)	Diarrhoea	TB (4·01)	NN Enceph	NN Preterm	PEM	Congenital (0-99)	NN Sepsis	Road I
Western sub-Saharan		(156·43) Malaria	Diarrhoea	(2·23) LRI	HIV	NN Enceph	NN Preterm	(3·35) Congenital	Meningitis	(2·47) NN Sepsis	(0.73) PEM
<b>Africa</b> Benin	****	(275-62) <b>Malaria</b>	(1·44) Diarrhoea	(0.78) LRI	(51·46) NN Enceph	(1.95) NN Preterm	(0.96) Congenital	(1.48) Meningitis	(2·9) NN Sepsis	(2·35) HIV	(1.63) Strok
		(33-82) <b>Malaria</b>	(0·71) LRI	(0·51) Diarrhoea	(1·17) Congenital	(0.75) NN Preterm	(1·22) Meningitis	(1·32) NN Enceph	(1·13) PEM	(14·24) NN Sepsis	(0⋅6) <b>TB</b>
Burkina Faso	****	(18-72)	(0-62)	(0-27)	(1.78)	(0-62)	(1.26)	(0.69)	(0.76)	(1.17)	(0-6)
Cameroon	****	Malaria (380-8)	HIV (97-62)	LRI (1-04)	Diarrhoea (0-96)	Congenital (1.87)	NN Preterm (1.03)	NN Enceph (1·54)	Meningitis (2.91)	NN Sepsis (2·16)	PEM (1.59)
Cape Verde	****	IHD (0⋅54)	LRI (0-59)	HIV (15·44)	NN Preterm (0.6)	Violence (1.48)	Stroke (0·47)	Self Harm (1-43)	Congenital (0.66)	NN Enceph (0.88)	Road II (0.27)
Chad	****	Diarrhoea	LRI	HIV	Malaria	NN Enceph	NN Preterm	Meningitis	PEM	STD	Congen
Côte d'Ivoire	****	(0.8) Malaria	(0.89) Diarrhoea	(37·53) LRI	(6⋅88) <b>HIV</b>	(1·21) NN Preterm	(0.81) NN Enceph	(1.69) Congenital	(1·16) IHD	(2-69) NN Sepsis	(1-33) Strok
		(128-88) LRI	(1.05) NN Preterm	(0.75) Diarrhoea	(68-83) HIV	(1.04) NN Enceph	(1·42) Congenital	(1.71) NN Sepsis	(0.75) Meningitis	(1·8) Malaria	(0.79) <b>PEM</b>
The Gambia	****	(0·39) Malaria	(0·74) HIV	(0-31) NN Enceph	(30-58) LRI	(0.88) Congenital	(1·01) NN Sepsis	(1·29) NN Preterm	(1·2) Stroke	(6-22) IHD	(0.65 Mening
Ghana	****	(554-95)	(39-11)	(2-24)	(0.72)	(1.13)	(3.0)	(0.6)	(0-69)	(0.48)	(2.91
Guinea	****	Malaria (26.8)	LRI (0·7)	NN Enceph (1.26)	Diarrhoea (0-26)	NN Preterm (0.69)	Congenital (1.53)	HIV (24·01)	Meningitis (1.38)	<b>TB</b> (0.79)	NN Sep (1·2)
Guinea-Bissau	****	HIV (66-48)	LRI (0-49)	Diarrhoea (0·39)	NN Enceph (1·12)	NN Preterm (0.76)	TB (1·37)	STD (3·48)	Meningitis (1.74)	IHD (1·02)	Congen (1·17)
Liberia	****	Diarrhoea	Malaria	LRI	HIV	NN Enceph	NN Preterm	Congenital	IHD	ТВ	Mening
Mali	****	(0.57) Malaria	(14-87) Diarrhoea	(0·32) NN Enceph	(26-27) NN Preterm	(0.85) LRI	(0·48) PEM	(0.98) STD	(0.6) Congenital	(0.61) Meningitis	(0.92 NN Sep
		(13·97) LRI	(0.54) Diarrhoea	(1.38) NN Preterm	(0.92) NN Enceph	(0·3) Congenital	(1·09) IHD	(2.08) NN Sepsis	(1·37) Meningitis	(1·1) HIV	(1·16) Strok
Mauritania	****	(0.62) Malaria	(1-05) Diarrhoea	(0·79) LRI	(1·2) Meningitis	(1·01) NN Enceph	(0.44) NN Preterm	(1·97) Congenital	(2·05) PEM	(10.86) NN Sepsis	(0⋅39 <b>TB</b>
Niger	****	(3.73)	(0.51)	(0.51)	(1.0)	(0.74)	(0.48)	(1.01)	(0.48)	(0.93)	(0.33
Nigeria	****	Malaria (800.03)	Diarrhoea (2·76)	HIV (61-83)	NN Enceph (3·0)	LRI (0·97)	NN Preterm (1·22)	Congenital (1·57)	NN Sepsis (3.6)	Meningitis (4·07)	<b>PEM</b> (2·84
São Tomé and Príncipe	****	LRI (0·45)	Congenital (0.82)	NN Enceph (0.7)	NN Preterm (0.43)	Diarrhoea (0.32)	Stroke (0.56)	NN Sepsis (1·24)	PEM (0·97)	IHD (0·32)	CKD (1·13)
Senegal	****	LRI	Diarrhoea (0-39)	NN Preterm	NN Enceph	Congenital	Malaria (10·02)	Meningitis	TB	IHD (0.61)	NN Sep (1-21)
Sierra Leone	****	(0⋅38) Malaria	Diarrhoea	(0.58) LRI	(0.85) NN Enceph	(1·13) Congenital	NN Preterm	(1·4) Meningitis	(0-77) HIV	ТВ	NN Sep
		(67-62) Malaria	(0.87) HIV	(0.82) LRI	(1.63) Diarrhoea	(2·24) NN Enceph	(0.78) NN Preterm	(2·15) Congenital	(26·09) IHD	(0·87) <b>TB</b>	(1·36) NN Sep
Togo Eastern sub-Saharan	****	(118-87) HIV	(53·46) LRI	(0·49) Diarrhoea	(0.46) NN Enceph	(1·16) Malaria	(0·7) TB	(1·15) NN Preterm	(0.63) PEM	(0.89) Meningitis	(1·31) NN Sep
Africa		(63-36)	(0-57)	(0.6)	(1.02)	(24-89)	(1.38)	(0.54)	(1.3)	(1.5)	(1.34)
Burundi	****	Diarrhoea (0.62)	LRI (0-52)	Malaria (5·33)	TB (1.76)	NN Enceph (1.04)	PEM (1·13)	NN Preterm (0.65)	NN Sepsis (1·24)	Meningitis (0.84)	HIV (11-77
Comoros	****	LRI (0.61)	Diarrhoea (0.89)	NN Enceph (1·04)	NN Preterm (0.59)	TB (1·57)	IHD (0.46)	PEM (1·54)	NN Sepsis (1.52)	Meningitis (1.76)	STD (3.58)
Djibouti	****	LRI	HIV	PEM	NN Preterm	ТВ	Diarrhoea	NN Enceph	NN Sepsis	IHD	Mening
Eritrea	****	(0.67) Diarrhoea	(60·51) LRI	(2·33) TB	(0.71) PEM	(1.64) NN Enceph	(0.39) NN Preterm	(0.86) Meningitis	(1.68) HIV	(0.55) NN Sepsis	(1.74) Strok
		(0·7) LRI	(0·52) Diarrhoea	(2·05) TB	(1.53) NN Enceph	(0.64) IHD	(0.41) NN Sepsis	(1·51) HIV	(16-49) NN Preterm	(1·14) PEM	(0.55) Mening
Ethiopia	****	(0.34)	(0.28)	(0.99)	(0·67)	(0.61)	(0.98)	(13.01)	(0.31)	(0·6)	(0.83)

	Data quality rating	1	2	3	4	5	6	7	8	9	10
Kenya	****	HIV (73.69)	Diarrhoea (3·43)	LRI (1-0)	NN Enceph (1-27)	NN Preterm (0.6)	TB (1.65)	Malaria (112-96)	Meningitis (2·45)	NN Sepsis (1.8)	PEN (2.5
Madagascar	****	Diarrhoea (0.88)	LRI (0.68)	PEM (2·53)	NN Preterm	Stroke (1·12)	Malaria (13·12)	NN Enceph	NN Sepsis (1.46)	STD (2.63)	Menin (1.2)
Malawi	****	HIV (135-81)	LRI (0.6)	Malaria (27.08)	Diarrhoea (0.43)	NN Enceph	NN Preterm (0.66)	PEM (1·16)	Meningitis (1.48)	TB (0.91)	NN Se (1.3)
Mozambique	****	HIV (137.6)	Malaria (12·21)	LRI (0.46)	NN Enceph (0.97)	TB (1·2)	Diarrhoea (0.18)	NN Preterm	NN Sepsis (1·18)	Oth NN (0.87)	STI (1.4)
Rwanda	****	LRI (0.54)	Diarrhoea (0.4)	TB (1·29)	NN Enceph (0.84)	Malaria (20.62)	PEM (1-26)	HIV (22·05)	NN Preterm (0.42)	Meningitis (1.41)	NN Se (1.1
Somalia	****	LRI (0.63)	TB (1·72)	Diarrhoea (0.27)	PEM (1-21)	Conflict/terror	Whooping (2.03)	Malaria (2·07)	NN Enceph (0.58)	Meningitis (0.88)	(0·9
South Sudan	****	LRI (0.62)	STD (3·42)	HIV (19-26)	Diarrhoea (0.28)	PEM (0.97)	NN Enceph (0.87)	NN Preterm (0.59)	Meningitis (0.79)	TB (0.66)	Meas (0.2)
Tanzania	****	HIV (68-05)	LRI (0.78)	Diarrhoea (0.68)	Malaria (68-23)	NN Enceph (1.36)	PEM (1·92)	NN Preterm (0.56)	TB (1·17)	NN Sepsis (1.54)	Menin (1.8:
Uganda	****	HIV (71.82)	Malaria (47.09)	LRI (0.49)	NN Enceph	TB (1·79)	Diarrhoea (0.41)	NN Preterm (0.7)	Meningitis (1.86)	PEM (1.06)	NN Se (1.41
Zambia	****	HIV (137-96)	LRI (1.06)	TB (3·77)	Diarrhoea (1·24)	Malaria (128-47)	NN Enceph (1.65)	PEM (3·47)	NN Preterm	Meningitis (3·49)	NN Ser (2-14
Central sub-Saharan Africa		Malaria (115-64)	LRI (0.68)	Diarrhoea (0.79)	TB (2.68)	HIV (35.66)	PEM (2·22)	NN Preterm (0.75)	NN Enceph (1-06)	NN Sepsis (2.05)	Congei (1-0
Angola	****	Diarrhoea (1·12)	LRI (0.66)	Malaria (69.98)	HIV (34·72)	NN Preterm	TB (1.73)	PEM (1-97)	NN Sepsis (2·14)	NN Enceph (0.85)	Road (0.8
Central African Republic	****	TB (5·17)	HIV (86-31)	LRI (0.9)	Diarrhoea (0.71)	Malaria (14-85)	Measles (1.76)	PEM (1.69)	STD (3.62)	NN Preterm (0.75)	Road (1.68
Congo (Brazzaville)	****	HIV (74·05)	Malaria (739·7)	LRI (1.01)	Diarrhoea (2·31)	TB (3·41)	NN Preterm (0.92)	NN Enceph (1-28)	(J·02) IHD (0·51)	NN Sepsis (3·19)	Road (0.75
DR Congo	****	Malaria (20.61)	LRI (0.5)	TB (1.73)	Diarrhoea (0.29)	PEM (1·32)	NN Preterm (0.62)	NN Enceph (0.85)	HIV (18-43)	NN Sepsis	Congei (1-0
Equitorial Guinea	****	HIV (123.67)	Malaria (14703-01)	LRI (1.85)	NN Preterm	NN Enceph (2·57)	Road Inj (0.73)	NN Sepsis (6-93)	TB (6·41)	IHD (0.27)	Congei (1.01
Gabon	****	HIV (40.97)	Malaria (2538-23)	LRI (1.62)	NN Preterm	Diarrhoea (3.8)	Road Inj (0.88)	NN Sepsis (6-33)	IHD (0.42)	Congenital (1·11)	NN End (1.77)
Colour key	(0.0-0.54)	(0.55-0.69)	(0.7-0.84)	(0.85-0.99)	(1.0)	(1.01-1.24)	(1.25-1.66)	(1.67-2.91)	2-92+		

Figure 9: Leading 10 causes of total YLLs with the ratio of observed YLLs to YLLs expected on the basis of SDI in 2016, by location, with data quality rating Values shown in brackets represent the ratio of observed YLLs to predicted YLLs on the basis of SDI, rounded to two digits. Colour ranges were calculated to place a roughly equal number of cells into each bin. Alcohol=alcohol use disorders. Alzheimer=Alzheimer's disease and other dementias. Asthma-asthma. Breast C=breast cancer. Cirr Alc=cirrhosis and other chronic liver diseases due to hepatitis B. Cirr HepC=cirrhosis and other chronic liver diseases due to hepatitis B. Cirr HepC=cirrhosis and other chronic liver diseases due to hepatitis C. CKD=chronic kidney disease. CMP=cardiomyopathy and myocarditis. Colorect C=colon and rectum cancer. Conflict terror=conflict and terrorism. Congenital=congenital birth defects. COPD=chronic obstructive pulmonary disease. Diabetes=diabetes mellitus. Diarrhoea=diarrhoeal diseases. Disaster=exposure to forces of nature. Drown=drowning. Drugs=drug use disorders. Endocrine=endocrine, metabolic, blood, and immune disorders. F Body=foreign body. HIV=HIV/AIDS. HTN HD=hypertensive heart disease. IHD=ischaemic heart disease. Intest Inf=intestinal infectious diseases. Leukemia=leukaemia. Liver C=liver cancer. LRI=lower respiratory infections. Lung C=tracheal, bronchus, and lung cancer. Mech=exposure to mechanical forces. NN Enceph=neonatal encephalopathy due to birth asphyxia and trauma. NN Preterm=neonatal preterm birth complications. NN Sepsis=neonatal sepsis and other neonatal infections. Oth Cardio=other cardiovascular and circulatory diseases. Oesophage C=oesophageal cancer. Oth Cirr=cirrhosis and other chronic liver diseases due to other causes. Oth Inf=other infectious diseases. Oth NN=other neonatal disorders. Pancreas C=pancreatic cancer. PEM=protein=energy malnutrition. Prostate C=prostate cancer. Road Inj=road injuries. SDI=Socio-demographic Index. Self Harm=self-harm. STD=sexually transmitted diseases excluding HIV.

age-standardised YLLs for CMNN causes compared with non-communicable causes, while the least variation occurred for injuries. At a more detailed cause level, there is even greater heterogeneity in trends. Over the 37-year period analysed here, global deaths due to the HIV/AIDS epidemic rose from 4224 deaths (95% UI 2842-6274) in 1980, peaked in 2005 at 1.91 million (1.81 million to 2.01 million), and declined to 1.03 million (0.99 million to 1.08 million) in 2016. Since 2006, statistically significant increases in YLL rates occurred for opioid use, amphetamine use, and other drug use disorders in some locations—particularly at high-SDI. Globally, progress has been neither universal nor uniform. For SDI quintiles, and by GBD regions or locations, there was considerably more heterogeneity in trends-eg, 36 countries had significant increases in age-standardised YLLs across 3 or more of Level 3 causes.

## Cross cutting themes

At the global level, significant declines from 2006 to 2016 in age-standardised YLL rates occurred for the leading ten causes by number of global YLLs. The median annualised rate of change for this set of leading causes of YLLs was a decrease of 2.89%, compared with 1.59% for the remainder of causes in the hierarchy. Generally, the findings suggest that we have observed faster rates of decline for causes with larger initial YLL rates. If annualised rates of decline are compared to levels of age-standardised YLLs in 2006 rather than 2016, these observations also hold true. This phenomenon of greater progress on average for larger problems33 is also seen in each SDI quintile. The consistency of this finding suggests that it is unlikely to be due to chance alone. One alternative explanation is that through investments in research and development, national and global policy, and strategic allocation of

resources, a more concerted and sustained effort has been made to tackle the leading causes in each location. This hypothesis provides an optimistic view of society's potential to take on new challenges as they emerge; however, confirming that this is the best explanation for the pattern we observe is challenging. There are specific supporting examples such as the rise of the HIV/AIDS epidemic in some countries, followed by the development and mass rollouts of PMTCT and ART,34 with subsequent declines in YLL rates. Another example is the population-changedriven rise of malaria, followed by the emergence of drug resistance, then subsequent decline in malaria death rates traced to insecticide-treated bednet scale-up and artemisinin combination therapy. The rise and now apparent fall in alcohol-related mortality in countries in Eastern Europe might be yet another example. 35-38 Further research on the broader drivers of these patterns that transcend the details of specific causes is warranted.

Since 1980, annualised rates of decline for NCDs have been faster for high-SDI quintiles than low-SDI quintiles—a sharp contrast with the rapid reductions in CMNN diseases achieved by lower-SDI locations. This trend might reflect combinations of funding priorities, international programmes, and social determinants of health and behaviours, as well as the crucial role of access and quality of both primary and secondary personal healthcare in preventing deaths from a number of NCDs, and point to where gaps persist in providing high-quality health services to properly address these conditions. Past studies show the effect of access to high-quality personal health care on both communicable and non-communicable diseases, highlighting the importance of prioritising personal health-care access and quality for all populations across the development spectrum.39-42 Our findings here correspond with a GBD 2015 analysis of personal health care access and quality,43 wherein absolute levels of and progress on NCDs amenable to personal health care were greater among higher-SDI locations than those of lower SDI. These differences are probably driven by myriad factors, including access to effective pre-hospital care, differences in primary and secondary care services; improved diagnosis and management of many conditions; availability and staffing of specialised health units and related equipment required for more complex disease management or surgery; and financing structures. 42,44

International declarations and agreements for development and health have attracted political actions at the highest level but have also generally focused on indicators related to CMNN causes. This focus is reflected in the rapid reductions in CMNN diseases achieved by lower-SDI locations over the past four decades. However, until the 2015 adoption of the SDGs, NCDs were not strong priorities in these declarations and did not receive equivalent levels of political commitment in many locations. <sup>45-47</sup> By contrast, many high-SDI locations have national health priorities and policies that focus on NCDs, risk factors, or behavioural interventions, and have invested

in these programmes outside of the explicit support of international declarations. In addition to the role of health care, improvements to the broader social determinants of health might be less developed in low-SDI locations—eg, low-income and middle-income countries lag behind in implementing evidence-based tobacco control regulation.<sup>48</sup> Variations in age-standardised YLL rates by cause and over time might provide insight into how health care or other determinants of health evolve alongside development. We can further examine locations that have attained better health outcomes than expected on the basis of SDI to identify potential avenues for accelerating risk modification programmes, development of regulations, health-care access, or health-care quality in places lacking this success.

Seven SDG indicators are based on measures of causespecific mortality beyond the Millennium Development Goal agenda, specifically death rates due to natural disasters (SDG 1.5.1, 11.5.1, and 13.1.2); cardiovascular disease, cancer, diabetes, and chronic respiratory disease among 30-70-year-olds (SDG 3.4.1); self-harm (SDG 3.5.1); road injuries (SDG 3.6.1); unintentional poisonings (SDG 3.9.3); interpersonal violence (SDG 16.1.1); and conflict (SDG 16.1.2).17 The inclusion of several highpriority NCDs and injuries for the post-2015 agenda has been widely lauded, but critiques of current indicators and the omission of particular causes or health areas are comparably prevalent. Two causes—Alzheimer's disease and other dementias, and chronic kidney disease, ranked fourth and 11th, respectively, among the leading causes of death globally—are increasing sources of health burden, particularly for low-SDI to middle-SDI locations; however, the SDG agenda offers at best a minimal platform for drawing attention to the health care and monitoring needs of these conditions. Globally, reductions in age-standardised death rates due to hepatitis C have largely stagnated since 2010 even though a highly effective cure is available—and in the USA, total deaths from hepatitis C have now surpassed deaths from all other notifiable infectious diseases,49 yet the SDGs are focused on tracking hepatitis B incidence (SDG 3.3.4). Several SDG indicator revisions and potential additions were recently proposed to the Inter-Agency and Expert Group on Sustainable Development Goal Indicators, suggesting that an opportunity might exist to better align the sustainable development agenda with the world's most pressing causes of untimely death.4

The accelerated declines in cause-specific YLLs rates for nearly all causes is occurring despite threats to human health such as climate change, antimicrobial resistance, obesity, emerging infectious diseases, and conflict.<sup>6,50-60</sup> The debate over whether progress in human health can continue through some combination of innovation and a societal focus on leading problems despite the advent of these risks in some ways parallels an explanation for the well-known environmentalist's paradox in which human so-called well-being has continued to improve globally even as resources are depleted and many ecosystems show

signs of degradation.53 An alternative explanation is that these threats have substantial time lags so that health consequences of climate change, for example, might be major in the future even if not notable to date. The continued global increase and expansion of dengue and its four serotypes is a potential indicator of the complex changes that are underway and might be partly related to changes in climate in addition to other factors. 61 Other challenges, such as conflict and terrorism, are clearly causing reversals in some locations such as Syria and Yemen. The apparent reversal in progress in survival in the USA is a complex phenomenon whose causes and magnitude remain contested, but recent research has pointed to rising mortality among some groups, especially non-Hispanic whites, from increased deaths from drugs, alcohol, and suicide, coupled with slower progress in reducing deaths from cardiovascular disease and cancer, and rising levels of obesity and associated disease. 57,62 These threats are substantial and deserving of policy attention and response. Given the gulf between a future driven by a continuation of the trends we have observed in the last 37 years and one dominated by emerging risks, close monitoring of patterns in health outcomes will be essential. Further work to identify specific health outcomes in particular locations might be sentinel markers of the effect of these threats might also improve our capability for early detection of changes in trends in certain locations.

## Changes in GBD 2016 compared with GBD 2015

A strength of the GBD study is the re-analysis of the entire time series using continually improving methods and newly available data sources. Estimates for a given cause, location, or year are not necessarily constant between GBD iterations as new techniques or data sources improve model validity and decrease uncertainty from various sources. The magnitude of differences in estimation between GBD 2016 and GBD 2015 is presented in the appendix (2 p 26); specific method or data changes underlying several notable differences in estimation are discussed in greater detail below.

One of the most important changes in GBD 2016 was the release of the SRS VA data to the India GBD collaboration by the Government of India. These detailed ICD code data were for the period 2004 to 2013, and were disaggregated by urban and rural areas in each state. The inclusion of the detailed SRS VA data in GBD 2016 substantially changed estimates for multiple causes. In some cases, the new SRS data over a 10-year period not only changed results for India but, through changing coefficients in regression models, also modified estimates for other locations that were lower in the stars system of data quality rankings developed for GBD 2016. These data are a tremendous resource and it is a welcome development that the data have been shared with the Indian Council of Medical Research, providing the opportunity for their inclusion in GBD. Nevertheless, these data are still based on VA, which in rigorous validation tests performs well for some causes and not others.63

An important emphasis in GBD 2016 has been reporting by location-year on the extent of garbage coding on death certificates. By introducing the concept of levels of garbage coding we have focused attention on those deaths assigned to garbage codes that get redistributed across the three large cause groups in GBD or the 21 Level 2 cause groups that have the largest effect on cause of death patterns. Reporting on the fraction of deaths assigned to major garbage codes by location-year provides a tool for national statistical authorities to track progress in improving the quality of death certification. We hope that annual reporting on this quantity might encourage policies and programmes to improve the quality of death certification. Countries such as Finland, Moldova, New Zealand, Singapore, and that have less than 5% of deaths on average since 2010 assigned to major garbage codes strongly imply that high-quality certification is possible at the national level. Even in the population aged older than 80 years, these countries have kept major garbage coding less than 20%. By contrast, some systems, such as those in Egypt, Thailand, and Turkey, have more than 50% of deaths assigned to major garbage categories. Given that registration systems are recording these deaths, which requires considerable institutional development and system infrastructure, the marginal value of intervening to improve death certification quality would be great. Initiatives such as the Bloomberg Data for Health Initiative will hopefully lead to improvements in cause of death certification and coding.<sup>64</sup> At the global level, the fraction of all registered deaths assigned to major garbage codes decreased over the past 37 years, owing to ongoing improvements in data collection and recording. Because there is a strong relationship between garbage coding and age, and important demographic shifts are underway, reporting of garbage codes should perhaps in the future be age standardised.

In the interest of providing more guidance about the quality of the data used for estimating causes of death, we have introduced a scoring system for the overall quality of the time series estimates for a location ranging from 5 stars (best) to 0 stars (worst). The quality rating of the time series has been assigned on the basis of the fraction of well certified deaths. In 2010-16, we reported more countries with 4-star or 5-star ratings. The improvements in data quality in some large countries, such as Brazil, China, and India, is particularly encouraging. The goal of GBD is to generate unbiased estimates for all locations with 95% UIs that reflect sampling error, non-sampling error, and modelling error based on the available evidence. These UIs are meant to also communicate to the user the strength of the evidence supporting each cause-specific estimate. In settings with five stars, the results in future iterations of GBD are unlikely to change even if the model life tables improve or there are changes in how garbage codes are redistributed. Because of the weaker empirical basis, results for locations with lower star ratings are more subject to change in how data are processed or models estimated; however, even for locations with lower-quality data, our methods support the generation of unbiased estimates and as such we do not expect deaths in these locations to be systematically higher or lower than estimated. For GBD 2016, we have opted to develop a relatively simple system and accommodated the system to settings where only VA studies are available. In future GBD updates, we might improve on this first iteration of the quality rating system.

Updates in the data collated and improvements to the methodological approach for malaria mortality estimation in the GBD 2016 iteration have resulted in changes in estimates of both contemporary mortality and trends through time. At the global level, estimates for malaria in the most recent years are slightly higher compared with those in GBD 2015, but earlier years were estimated to be lower, including the years of peak global malaria mortality in the early 2000s. As such, the proportional decline in malaria deaths between 2006 and 2015 is now estimated to be 27.9% (95% UI 8.71-42.8), which is smaller than the WHO estimated decline of 42% (33-55).7 These changes were driven primarily by updates to estimates for sub-Saharan Africa, where the slightly slower rate of decline since 2006 reflects the inclusion of geospatial predictions of new cross-sectional household surveys in the Malaria Atlas Project, reporting higher infection prevalence or lower coverage of malaria control interventions, both of which translate into larger mortality estimates. Changes to estimates in the earlier part of the time series reflect mainly refined covariates, including access to and efficacy of antimalarial drugs. Outside sub-Saharan Africa, changes were driven mainly by (1) a modified mortality model that is informed by the newly developed Malaria Atlas Project estimates of clinical incidence through time for each country, which in turn draw upon a new assembly of routine case surveillance data; and (2) new adoption of notification data. These modifications led to different changes in different countries, but most notably overall declines in predicted malaria deaths in Myanmar and India. Changes in India were most pronounced and driven by inclusion of the much-improved SRS mortality data, which lowered estimates in all years, but particularly earlier years.

We changed the modelling strategy of tuberculosis in GBD 2016 by first modelling prevalence of disease and prevalence of latent infection, which were then used as covariates for the CODEm model. This, together with the addition of SRS data for India and changes to the mortality envelope, has not resulted in major changes to our general conclusions on the global epidemiology of tuberculosis, although the number of deaths at the global level was slightly higher than that of GBD 2015 for all years. The estimated number of deaths in several African countries have significantly increased; Nigeria and Zambia were notable with more than twice the number of estimated deaths in 2015. In addition, for the first time, we have estimated multidrug-resistant tuberculosis and extensively drug-resistant tuberculosis (8 · 8% | 95% UI 7 · 4–10 · 4| of all

tuberculosis deaths) from the global tuberculosis envelope. Due to the different composition of drug-resistant types, these numbers are lower than the  $13\cdot9\%$  of drug-resistant tuberculosis deaths (multidrug-resistant and rifampicin-resistant tuberculosis combined) among all tuberculosis deaths reported by WHO for the same year.

As in previous iterations of GBD, cancer mortality was estimated using mortality data from VR system data and VA studies, as well as cancer incidence data from cancer registries that were transformed to mortality estimates using separately modelled mortality-to-incidence ratios (MIR). GBD 2015 estimated MIRs did not capture the likely effects of worse access to treatment in lower-SDI settings; we have revised the MIR data-inclusion and modelling approach to better capture the relationship observed in high-quality registry data between MIR (and implicitly 5-year survival) and health-system access and quality of care. The changes in MIR modelling as well as the changes in data led to some shifts in cancer mortality. For example, estimates of deaths from other pharynx cancers in 2010 at the global level increased by 72.3% for men and by 73.8% for women; most of this increase comes from India. Estimates for deaths from Hodgkin's lymphoma in 2010 increased by 28.1% for men and by 16.8% for women compared with GBD 2015 at the global level. This difference comes mainly from an increase in the mortality estimates for sub-Saharan Africa, where the inclusion of more registry data for Nigeria, Uganda, and other locations changed the estimates. Deaths estimated from lip and oral cavity cancer in 2010 increased by 17.0% for both sexes compared with GBD 2015, which again was mainly caused by a large increase in deaths estimated for India due to the addition of SRS as well as an increase in the MIR estimate. Compared with in GBD 2015, estimated deaths in 2010 due to other neoplasms increased by 20.3% for men and by 5.1% for women. This increase was mainly due to a change in redistribution of myelodysplastic syndrome, which was redistributed to the leukaemia subcauses for GBD 2015, and to other neoplasms for GBD 2016.

In view of the large outbreak of Zika virus disease across the Americas, WHO's declaration of the outbreak as a Public Health Emergency of International Concern, and broad concern about the disease, we added Zika virus disease to the GBD cause list. Although Zika virus infection is primarily associated with non-fatal outcomes (eg, fever, rash, Guillain-Barré syndrome, and congenital outcomes), a small number of deaths have been reported, and these are captured within GBD 2016. The global number of Zika virus deaths was comparatively small—estimated at two (95% UI 1–5) in 2015 and 19 (4–57) in 2016. Given trends in the disease, we do not expect the number of Zika virus disease deaths to increase substantially in the coming years.

We have explored alternative data processing and modelling for neonatal causes. Even in countries with 5-star cause of death quality ratings, there is remarkable variation in neonatal cause of death patterns. Western

Europe is an example where the overall death rate due to neonatal disorders in the early neonatal period is quite similar across the region, but there is as much as a three-fold difference in death rates within Level 3 causes (eg, neonatal preterm birth complications, cardiovascular diseases). <sup>65,66</sup> There is no reason to believe that these large differences in the causes of deaths in the first month of life between countries with nearly the same SDI in the same GBD region are real; rather, we strongly suspect there is variation in medical culture in how neonatal deaths are assigned.

For example, in some locations all deaths in premature infants might be assigned to prematurity as a cause and not only those where inadequate development of organ systems is the underlying cause of death. As a concrete clinical example, particular locations might be predisposed to assign deaths following clinical events, such as intraventricular haemorrhage and necrotising enterocolitis to cardiovascular diseases and neonatal sepsis, respectively, instead of preterm birth complications or congenital birth defects. We tested alternative modelling strategies, but improvements in the assignment of neonatal deaths to specific causes might require improvements in the fundamental quality of the data, reconsideration of GBD cause classification in these age groups, or considering alternative age-specific data redistribution approaches.

### Comparison of GBD 2016 to other estimates

WHO has produced cause of death Global Health Estimates (GHE) at the country level with the most recent spanning from 2000 to 2015 for 183 countries and 176 causes of death. These estimates combined GBD 2015 estimates, International Agency for Research on Cancer (IARC) cancer estimates, UN Population Division life tables, vital registration data for 70 countries, and selected cause-specific and country-specific adjustments. Cause-specific comparisons of these estimates to GBD 2015 and GBD 2016 are provided in appendix 2 (pp 25–26). Uncertainty bounds for GHE 2015 cause-specific estimates are available from WHO online sources. The GBD study, as recognised in the GHE 2015 technical paper, remains the "only source of comprehensive uncertainty estimates for mortality by cause."

The Globocan project at IARC produces estimates of major cancer types on a periodic basis for 184 countries; IARC estimates do not currently meet GATHER guidelines. We believe that the IARC estimates of MIR in the lower three SDI quintiles are low for a number of important cancers, particularly where there is clear evidence of the impact of access and quality of care, and empirical evidence of this gradient from recent analyses employing the Healthcare Access and Quality Index. Due to the complexities of the IARC estimates, if the bias in their estimates from underestimated MIRs primarily affects their estimates of incidence or the site-specific mortality estimates is unclear. Given the push to accelerate declines in under-5 deaths, several efforts are

underway to quantify deaths by cause in children. The MCEE, WHO, and GBD each produce estimates of child deaths by age and cause. WHO uses MCEE results for the limited causes included in that analysis and supplements for other child causes using the GBD 2015 results.

#### Limitations

GBD 2016 has made a number of advances in methodology to address the unique difficulties of estimating causespecific mortality; at the same time, we recognise that limitations remain. Limitations that reflect aspects of specific causes—such as inconsistencies between cause of death and prevalence data for select causes, complexities around including mental health disorders as risks for death for many causes, efficiency in capturing the effects of differential use of ART for younger age groups or by sex, the lack of detail available for causes such as drug use disorders, or the effects of mass migrations on estimation are described in greater detail in appendix 1 (p 39). Here, we identify cross-cutting limitations applicable across many causes. First, the newly developed data quality ratings by location do not incorporate the extent of redistribution for miscoded causes of death or other sources of error that might affect the accuracy of estimation based on those data. Second, both VR data and VA data sources depend on how accurately underlying cause of death is assigned and this is complicated by multimorbidities. Through correction for under-registration and garbage code redistribution algorithms, we have made substantial efforts to enhance the comparability of results; systematic problems in selected locations might still remain and affect the estimated time trends. Third, in estimating fatal discontinuities for countries with a 3-star data quality rating or lower, we primarily relied on international organisations that collate these data, and thus our results are subject to the limitations in data coverage or representativeness of those sources; details of adjustments for known data issues are in appendix (1 p 273). Fourth, in adjusting VA studies relative to medical certification, we rely on the single available study on this comparison;68 of necessity this is a limited basis for the adjustment. Fifth, sources of VA data vary substantially in terms of the training provided and the instrument used in collecting the data, which might reduce the comparability of cause of death data between locations. Sixth, our approach to garbage code redistribution is vital to the results presented in GBD 2016—although our methods of redistribution could theoretically contribute bias, we have identified no evidence of this.3 Seventh, a low level of identified garbage coding for a given location does not necessarily indicate quality or accuracy in cause of death certification. Eighth, while some causes use negative binomial modelling approaches to improve estimation with over-dispersed data, we have not yet developed a standardised empirical approach for selecting causes to use this method. Ninth, we have not been able to systematically carry uncertainty from the statistical models used for many of the garbage code redistribution algorithms through to

our final estimates due to limitations in computational requirements and storage needed; we are exploring ways this can be accommodated in future GBD iterations. Tenth, additional sources of uncertainty might not be captured, such as for the covariates used in the models with the exception of the HIV crude death rate. Finally, GBD results are necessarily a combination of data and estimation. Due to lags in reporting, estimates for the most recent years rely more on the modelling process—evidenced by larger median UI by year between 2012 and 2016— as do estimates for locations with low levels of data completeness.

#### **Future directions**

Based on feedback from across the GBD collaboration, the Independent Advisory Committee to the GBD study, we have identified a number of areas where GBD 2017 and subsequent GBD updates can improve the estimation of causes of death. First, we would like to be able to capture uncertainty in garbage code assignment into the final UIs for our estimates. Given the computational requirements for CODEm, propagating uncertainty in the primary data used for modelling will require major changes in data storage and computational capacity or substantial changes to the CODEm model pool. Second, as spatially explicit analyses become available for more causes, such as diarrhoeal diseases, lower respiratory infections, tuberculosis, HIV, and many NTDs, these more granular assessments should affect the GBD estimates. Third, the Child Health and Mortality Prevention Surveillance study—funded by the Bill & Melinda Gates Foundation might provide important high-quality data on the underlying causes of death in a sample of deaths in low-SDI settings based on minimally invasive tissue sampling. This could change our understanding of the leading causes of death in some groups such as neonatal sepsis. Fourth, we will continue the push toward more subnational assessments in future iterations, targeting the countries with the largest populations and those that are about to surpass the 200 million population mark.

#### Conclusion

Patterns of global health are clearly changing, with more rapid declines in CMNN conditions than for other diseases and injuries. This is a laudable and welcome reflection of the intense focus of the global health community over the past several decades on improving child survival and reducing pregnancy-related risks. The impact of the mass scale-up of interventions funded through development assistance on mortality from diseases such as HIV/AIDS, malaria, and measles is best measured by comprehensive annual cause of death assessments as reported in this paper. These data also point to the much slower declines in mortality for major NCDs and injuries, suggesting that these conditions, which cause very substantial mortality in young and middle-aged adults, need to receive much greater policy priority given the compelling evidence from some countries that bold public policies to reduce avoidable

mortality from these causes are effective. Moreover, it is much less a matter of financing such policy initiatives than sustained government commitment toward them that will ensure they have the impact that is intended. The true value of timely, comprehensive, and annual mortality data in informing policy dialogue depends greatly on their diagnostic accuracy and completeness; as this study demonstrates, the majority of countries still lack good-quality vital registration systems to adequately support public policy, mandating that future global health development strategies include improvements for these systems.

#### GBD 2016 Causes of Death Collaborators

Mohsen Naghavi, Amanuel Alemu Abajobir, Cristiana Abbafati. Kaja M Abbas, Foad Abd-Allah, Semaw Ferede Abera, Victor Aboyans, Olatunji Adetokunboh, Johan Ärnlöv, Ashkan Afshin, Anurag Agrawal, Aliasghar Ahmad Kiadaliri, Alireza Ahmadi, Muktar Beshir Ahmed. Amani Nidhal Aichour, Ibtihel Aichour, Miloud Taki Eddine Aichour, Sneha Aiyar, Ayman Al-Eyadhy, Fares Alahdab, Ziyad Al-Aly, Khurshid Alam, Noore Alam, Tahiya Alam, Kefyalew Addis Alene, Syed Danish Ali, Reza Alizadeh-Navaei, Juma M Alkaabi, Ala'a Alkerwi, François Alla, Peter Allebeck, Christine Allen, Rajaa Al-Raddadi, Ubai Alsharif, Khalid A Altirkawi, Nelson Alvis-Guzman, Azmeraw T Amare, Erfan Amini, Walid Ammar, Yaw Ampem Amoako, Nahla Anber, Hjalte H Andersen, Catalina Liliana Andrei, Sofia Androudi, Hossein Ansari, Carl Abelardo T Antonio, Palwasha Anwari, Megha Arora, Al Artaman, Krishna Kumar Aryal, Hamid Asayesh, Solomon W Asgedom, Tesfay Mehari Atey, Leticia Avila-Burgos, Euripide Frinel G Arthur Avokpaho, Ashish Awasthi, Beatriz Paulina Ayala Quintanilla, Yannick Béjot, Tesleem Kayode Babalola, Umar Bacha, Kalpana Balakrishnan, Aleksandra Barac, Miguel A Barboza, Suzanne L Barker-Collo, Simon Barquera, Lars Barregard, Lope H Barrero, Bernhard T Baune, Neeraj Bedi, Ettore Beghi, Bayu Begashaw Bekele, Michelle L Bell, James R Bennett, Isabela M Bensenor, Adugnaw Berhane, Eduardo Bernabé, Balem Demtsu Betsu, Mircea Beuran, Samir Bhatt, Sibhatu Biadgilign, Kelly Bienhoff, Boris Bikbov, Donal Bisanzio, Rupert R A Bourne, Nicholas J K Breitborde, Lemma Negesa Bulto Bulto, Blair R Bumgarner, Zahid A Butt, Rosario Cárdenas, Lucero Cahuana-Hurtado, Ewan Cameron, Julio Cesar Campuzano, Josip Car, Juan Jesus Carrero, Austin Carter, Daniel C Casey, Carlos A Castañeda-Orjuela, Ferrán Catalá-López, Fiona J Charlson, Chioma Ezinne Chibueze, Odgerel Chimed-Ochir, Vesper Hichilombwe Chisumpa, Abdulaal A Chitheer, Devasahayam Jesudas Christopher, Liliana G Ciobanu, Massimo Cirillo, Aaron I Cohen Danny Colombara Cyrus Cooper Benjamin C Cowie Michael H Criqui, Lalit Dandona, Rakhi Dandona, Paul I Dargan, José das Neves, Dragos V Davitoiu, Kairat Davletov, Barbora de Courten, Louisa Degenhardt, Selina Deiparine, Kebede Deribe, Amare Deribew, Subhojit Dey, Daniel Dicker, Eric L Ding, Shirin Djalalinia, Huyen Phuc Do, David Teye Doku, Dirk Douwes-Schultz, Tim R Driscoll, Manisha Dubey, Bruce Bartholow Duncan, Michelle Echko, Ziad Ziad El-Khatib, Christian Lycke Ellingsen, Ahmadali Enayati, Holly E Erskine, Sharareh Eskandarieh, Alireza Esteghamati, Sergey P Ermakov, Kara Estep, Carla Sofia e Sa Farinha, André Faro, Farshad Farzadfar, Valery L Feigin, Seyed-Mohammad Fereshtehnejad, João C Fernandes, Alize I Ferrari, Tesfave Regassa Fevissa, Irina Filip, Samuel Finegold, Florian Fischer, Christina Fitzmaurice, Abraham D Flaxman, Nataliya Foigt, Tahvi Frank, Maya Fraser, Nancy Fullman, Thomas Fürst, Joao M Furtado, Emmanuela Gakidou, Alberto L Garcia-Basteiro, Teshome Gebre. Gebremedhin Berhe Gebregergs, Tsegaye Tewelde Gebrehiwot, Delelegn Yilma Gebremichael, Johanna M Geleijnse, Ricard Genova-Maleras, Hailay Abrha Gesesew, Peter W Gething, Richard F Gillum, Ibrahim Abdelmageem Mohamed Ginawi, Ababi Zergaw Giref, Maurice Giroud, Giorgia Giussani, William W Godwin, Audra L Gold, Ellen M Goldberg, Philimon N Gona, Sameer Vali Gopalani, Hebe N Gouda, Alessandra Carvalho Goulart, Max Griswold, Prakash C Gupta, Rajeev Gupta, Tanush Gupta,

Vipin Gupta, Juanita A Haagsma, Nima Hafezi-Nejad, Alemayehu Desalegne Hailu, Gessessew Bugssa Hailu, Randah Ribhi Hamadeh, Mitiku Teshome Hambisa, Samer Hamidi, Mouhanad Hammami, Jamie Hancock, Alexis J Handal, Graeme J Hankey, Yuantao Hao, Hilda L Harb, Habtamu Abera Hareri, Mohammad Sadegh Hassanvand, Rasmus Havmoeller, Simon I Hav. Fei He, Mohammad T Hedayati, Nathaniel J Henry, Ileana Beatriz Heredia-Pi, Claudiu Herteliu, Hans W Hoek, Masako Horino, Nobuyuki Horita, H Dean Hosgood, Sorin Hostiuc, Peter J Hotez, Damian G Hoy, Chantal Huynh, Kim Moesgaard Iburg, Chad Ikeda, Bogdan Vasile Ileanu, Asnake Ararsa Irenso, Caleb Mackay Salpeter Irvine, Mikk Jürisson, Kathryn H Jacobsen, Nader Jahanmehr, Mihajlo B Jakovljevic, Mehdi Javanbakht, Sudha P Jayaraman, Panniyammakal Jeemon, Vivekanand Jha, Denny John, Catherine O Johnson, Sarah Charlotte Johnson, Jost B Jonas, Zubair Kabir, Rajendra Kadel, Amaha Kahsay, Ritul Kamal, André Karch, Seyed M Karimi, Chante Karimkhani, Amir Kasaeian, Nigussie Assefa Kassaw, Nicholas J Kassebaum, Srinivasa Vittal Katikireddi, Norito Kawakami, Peter Njenga Keiyoro, Laura Kemmer, Chandrasekharan Nair Kesavachandran, Yousef Saleh Khader, Ejaz Ahmad Khan, Young-Ho Khang, Abdullah Tawfih Abdullah Khoja, Ardeshir Khosravi, Mohammad Hossein Khosravi, Jagdish Khubchandani, Christian Kieling, Daniel Kievlan, Daniel Kim, Yun Jin Kim, Ruth W Kimokoti, Yohannes Kinfu, Niranjan Kissoon, Mika Kivimaki, Ann Kristin Knudsen, Jacek A Kopec, Soewarta Kosen, Parvaiz A Koul, Ai Koyanagi, Barthelemy Kuate Defo, Xie Rachel Kulikoff, G Anil Kumar, Pushpendra Kumar, Michael Kutz, Hmwe H Kyu, Dharmesh Kumar Lal, Ratilal Lalloo, Tea Lallukka Nkurunziza Lambert, Qing Lan, Van C Lansingh, Anders Larsson, Paul H Lee, James Leigh, Janni Leung, Miriam Levi, Yongmei Li, Darya Li Kappe, Xiaofeng Liang, Misgan Legesse Liben, Stephen S Lim, Angela Liu, Patrick Y Liu, Yang Liu, Rakesh Lodha, Giancarlo Logroscino, Stefan Lorkowski, Paulo A Lotufo, Rafael Lozano, Timothy C D Lucas, Stefan Ma, Erlyn Rachelle King Macarayan, Emilie R Maddison, Mohammed Magdy Abd El Razek, Marek Majdan, Reza Majdzadeh, Azeem Majeed, Reza Malekzadeh, Rajesh Malhotra, Deborah Carvalho Malta, Helena Manguerra, Tsegahun Manyazewal, Chabila C Mapoma, Laurie B Marczak, Desalegn Markos, Jose Martinez-Raga, Francisco Rogerlândio Martins-Melo, Ira Martopullo, Colm McAlinden, Madeline McGaughey, John J McGrath, Suresh Mehata, Toni Meier, Kidanu Gebremariam Meles, Peter Memiah, Ziad A Memish, Melkamu Merid Mengesha, Desalegn Tadese Mengistu, Bereket Gebremichael Menota, George A Mensah, Atte Meretoja, Tuomo J Meretoja, Anoushka Millear, Ted R Miller, Shawn Minnig, Mojde Mirarefin, Erkin M Mirrakhimov, Awoke Misganaw, Shiva Raj Mishra, Karzan Abdulmuhsin Mohammad, Alireza Mohammadi, Shafiu Mohammed, Ali H Mokdad, Glen Liddell D Mola, Sarah K Mollenkopf, Mariam Molokhia, Lorenzo Monasta, Julio C Montañez Hernandez, Marcella Montico, Meghan D. Mooney, Maziar Moradi-Lakeh, Paula Moraga, Lidia Morawska, Shane D Morrison, Chloe Morozoff, Cliff Mountjoy-Venning, Kalayu Birhane Mruts, Kate Muller, Gudlavalleti Venkata Satyanarayana Murthy, Kamarul Imran Musa, Jean B Nachega, Aliya Naheed, Luigi Naldi, Vinay Nangia, Bruno Ramos Nascimento, Jamal T Nasher, Gopalakrishnan Natarajan, Ionut Negoi, Josephine Wanjiku Ngunjiri, Cuong Tat Nguyen, Grant Nguyen, Minh Nguyen, Quyen Le Nguyen, Trang Huyen Nguyen, Emma Nichols, Dina Nur Anggraini Ningrum, Vuong Minh Nong, Jean Jacques N Noubiap, Felix Akpojene Ogbo, In-Hwan Oh, Anselm Okoro, Andrew Toyin Olagunju, Helen E Olsen, Bolajoko Olubukunola Olusanya, Jacob Olusegun Olusanya, Kanyin Ong, John Nelson Opio, Eyal Oren, Alberto Ortiz, Majdi Osman, Erika Ota, Mahesh PA, Rosana E Pacella, Smita Pakhale, Adrian Pana, Basant Kumar Panda, Songhomitra Panda-Jonas, Christina Papachristou, Eun-Kee Park, Scott B Patten, George C Patton, Deepak Paudel, Katherine Paulson, David M Pereira, Fernando Perez-Ruiz, Norberto Perico, Aslam Pervaiz, Max Petzold, Michael Robert Phillips, David M Pigott, Christine Pinho, Dietrich Plass, Martin A Pletcher, Suzanne Polinder, Maarten J Postma, Farshad Pourmalek, Caroline Purcell, Mostafa Qorbani, Amir Radfar, Anwar Rafay, Vafa Rahimi-Movaghar, Mahfuzar Rahman, Mohammad Hifz Ur Rahman, Rajesh Kumar Rai, Chhabi Lal Ranabhat, Zane Rankin, Puja C Rao, Goura Kishor Rath, Salman Rawaf, Sarah E Ray,

Jürgen Rehm, Robert C Reiner, Marissa B Reitsma, Giuseppe Remuzzi, Satar Rezaei, Mohammad Sadegh Rezai, Mohammad Bagher Rokni, Luca Ronfani, Gholamreza Roshandel, Gregory A Roth, Dietrich Rothenbacher, George Mugambage Ruhago, Rizwan S A, Soheil Saadat, Perminder S Sachdev, Nafis Sadat, Mahdi Safdarian, Sare Safi, Saeid Safiri, Rajesh Sagar, Ramesh Sahathevan, Joseph Salama, Payman Salamati, Joshua A Salomon, Abdallah M Samy, Juan Ramon Sanabria, Maria Dolores Sanchez-Niño, Damian Santomauro, Itamar S Santos, Milena M Santric Milicevic, Benn Sartorius, Maheswar Satpathy, Saeid Shahraz, Maria Inês Schmidt, Ione J C Schneider, Sam Schulhofer-Wohl, Aletta E Schutte, David C Schwebel, Falk Schwendicke, Sadaf G Sepanlou, Edson E Servan-Mori, Katya Anne Shackelford, Masood Ali Shaikh, Mansour Shamsipour, Morteza Shamsizadeh, Sheikh Mohammed Shariful Islam, Jayendra Sharma, Rajesh Sharma, Jun She, Sara Sheikhbahaei, Muki Shey, Peilin Shi, Chloe Shields, Mika Shigematsu, Rahman Shiri, Shreya Shirude, Ivy Shiue, Haitham Shoman, Mark G Shrime, Inga Dora Sigfusdottir, Naris Silpakit, João Pedro Silva, Abhishek Singh, Jasvinder A Singh, Eirini Skiadaresi, Amber Sligar, Alison Smith, David L Smith, Mari Smith, Badr H A Sobaih, Samir Soneji, Reed J D Sorensen, Joan B Soriano, Chandrashekhar T Sreeramareddy, Vinay Srinivasan, Jeffrey D Stanaway, Vasiliki Stathopoulou, Nicholas Steel, Dan J Stein, Caitlyn Steiner, Sabine Steinke, Mark Andrew Stokes, Mark Strong, Bryan Strub, Michelle Subart, Muawiyyah Babale Sufiyan, Bruno F Sunguya, Patrick J Sur, Soumya Swaminathan, Bryan L Sykes, Rafael Tabarés-Seisdedos, Santosh Kumar Tadakamadla, Ken Takahashi, Jukka S Takala, Roberto Tchio Talongwa, Mohammed Rasoul Tarawneh, Mohammad Tavakkoli, Nuno Taveira, Teketo Kassaw Tegegne, Arash Tehrani-Banihashemi, Mohamad-Hani Temsah, Abdullah Sulieman Terkawi, J S Thakur, Ornwipa Thamsuwan, Kavumpurathu Raman Thankappan, Katie E Thomas, Alex H Thompson, Alan J Thomson, Amanda G Thrift, Ruoyan Tobe-Gai, Roman Topor-Madry, Anna Torre, Miguel Tortajada, Jeffrey Allen Towbin, Bach Xuan Tran, Christopher Troeger, Thomas Truelsen, Derrick Tsoi, Emin Murat Tuzcu, Stefanos Tyrovolas, Kingsley N Ukwaja, Eduardo A Undurraga, Rachel Updike, Olalekan A Uthman, Benjamin S Chudi Uzochukwu, Job F M van Boven, Tommi Vasankari, Narayanaswamy Venketasubramanian, Francesco S Violante, Vasiliy Victorovich Vlassov, Stein Emil Vollset, Theo Vos, Tolassa Wakayo, Mitchell T Wallin, Yuan-Pang Wang, Elisabete Weiderpass, Robert G Weintraub, Daniel J Weiss, Andrea Werdecker, Ronny Westerman, Brian Whetter, Harvey A Whiteford, Tissa Wijeratne, Charles Shey Wiysonge, Belete Getahun Woldeyes, Charles D A Wolfe, Rachel Woodbrook, Abdulhalik Workicho, Denis Xavier, Qingyang Xiao, Gelin Xu, Mohsen Yaghoubi, Bereket Yakob, Yuichiro Yano, Mehdi Yaseri, Hassen Hamid Yimam, Naohiro Yonemoto, Seok-Jun Yoon, Marcel Yotebieng, Mustafa Z Younis, Zoubida Zaidi, Maysaa El Sayed Zaki, Elias Asfaw Zegeye, Zerihun Menlkalew Zenebe, Taddese Alemu Zerfu, Anthony Lin Zhang, Xueying Zhang, Ben Zipkin, Sanjay Zodpey, Alan D Lopez, Christopher J L Murray.

#### Affiliations

Institute for Health Metrics and Evaluation (Prof M Naghavi PhD, A Afshin ScD, S Aiyar, T Alam MPH, C Allen BA, M Arora BSA, J R Bennett BA, K Bienhoff MA, B R Bumgarner MBA, A Carter BS, D C Casey BA, F J Charlson PhD, A J Cohen DSc, D Colombara PhD, Prof L Dandona MD, R Dandona PhD, S Deiparine, D Dicker BS, D Douwes-Schultz BS, M Echko BSc, H E Erskine PhD, K Estep MPA, A J Ferrari PhD, S Finegold BA, C Fitzmaurice MD, A D Flaxman PhD, T Frank BS, M Fraser BA, N Fullman MPH, Prof E Gakidou PhD, Prof E Gakidou PhD, W W Godwin BS, A Gold MSc, E M Goldberg BS, M Griswold MA, J Hancock MLS, Prof S I Hay DSc, F He PhD, N J Henry BS/BA, C Huynh BA, C Ikeda BS, C M S Irvine BA, C Johnson PhD, S C Johnson MSc, N J Kassebaum MD, L Kemmer PhD, X R Kulikoff BA, M Kutz BS, H H Kyu PhD, D Li Kappe MBA Prof S S Lim PhD, A Liu BS, P Liu BA, R Lozano PhD, E R Maddison BS, H Manguerra BS, L B Marczak PhD, I Martopullo MPH, M McGaughey MPH, A Millear BA, S Minnig MS, M Mirarefin MPH, A Misganaw PhD, S K Mollenkopf MPH, M D Mooney BS, C Morozoff MPH, C Mountjoy-Venning BA, K Muller MPH, G Nguyen MPH, M Nguyen BS, E Nichols BA, H E Olsen MA, K Ong PhD, K Paulson BS, D M Pigott DPhil, C Pinho BA, M A Pletcher BS, C Purcell BS, Z Rankin BA/BS, P C Rao MPH, S E Ray BS, R C Reiner PhD, M B Reitsma BS, G A Roth MD, N Sadat MA, J Salama MSc, D Santomauro PhD, K A Shackelford BA, C Shields BS, S Shirude MPH, N Silpakit BS, A Sligar MPH, A Smith BS, Prof D L Smith PhD, M Smith MPA, R J D Sorensen MPH, V Srinivasan BA, J D Stanaway PhD, C Steiner MPH, B Strub BS, M Subart BA, P J Sur BA, O Thamsuwan PhD, K E Thomas PhD, A H Thompson BS, A Torre BS, C Troeger MPH, D Tsoi BS, R Updike AB, Prof S E Vollset DrPH, Prof T Vos PhD, B Whetter MA, Prof H A Whiteford PhD, R Woodbrook MLIS, B Zipkin BS, Prof C J L Murray DPhil), Division of Hematology, Department of Medicine (C Fitzmaurice MD), Center for Health Trends and Forecasts, Institute for Health Metrics and Evaluation (Prof M B Jakovljevic PhD), University of Washington, Seattle, WA, USA (D Kievlan MD, J Leung PhD, S D Morrison MD): School of Health and Social Studies, Dalarna University, Falun, Sweden (Prof J Ärnlöv PhD); School of Public Health (A A Abajobir MPH, F J Charlson PhD, H E Erskine PhD, A J Ferrari PhD, J Leung PhD, D Santomauro PhD, Prof H A Whiteford PhD), School of Dentistry (Prof R Lalloo PhD), University of Queensland, Brisbane, QLD, Australia (H N Gouda PhD, S R Mishra MPH); La Sapienza University, Rome, Italy (C Abbafati PhD); Virginia Tech, Blacksburg, VA, USA (Prof K M Abbas PhD); Department of Neurology, Cairo University, Cairo, Egypt (Prof F Abd-Allah MD); School of Public Health Sciences (S F Abera MSc, G B Gebregergs MPH, K G Meles MPH), College of Health (D T Mengistu MS), Mekelle University, Mekelle, Ethiopia (S W Asgedom MS, T M Atey MS, B D Betsu MS, G B Hailu MSc, A Kahsay MPH, Z M Zenebe MS); Food Security and Institute for Biological Chemistry and Nutrition, University of Hohenheim, Stuttgart, Germany (S F Abera MSc); Dupuytren University Hospital, Limoges, France (Prof V Aboyans PhD); Stellenbosch University, Cape Town, South Africa (O Adetokunboh MD, Prof J B Nachega PhD, Prof C S Wiysonge PhD); CSIR - Institute of Genomics and Integrative Biology, Delhi, India (A Agrawal PhD); Department of Internal Medicine (A Agrawal PhD), Baylor College of Medicine, Houston, TX, USA (P J Hotez PhD); Department of Clinical Sciences Lund, Orthopedics, Clinical Epidemiology Unit, Lund University, Lund, Sweden (A Ahmad Kiadaliri PhD); Research Center for Environmental Determinants of Health, School of Public Health (S Rezaei PhD), Kermanshah University of Medical Sciences, Kermanshah, Iran (A Ahmadi PhD); Department of Neurobiology, Care Sciences and Society, Division of Family Medicine and Primary Care (Prof J Ärnlöv PhD), Department of Public Health Sciences (P Allebeck PhD, Z Z El-Khatib PhD), Department of Medical Epidemiology and Biostatistics (Prof J J Carrero PhD, E Weiderpass PhD), Department of Neurobiology, Care Sciences and Society (NVS) (S Fereshtehnejad PhD), Karolinska Institutet, Stockholm, Sweden (A Ahmadi PhD, R Havmoeller PhD); Department of Epidemiology, College of Health Sciences (M B Ahmed MPH), Jimma University, Jimma, Ethiopia (TT Gebrehiwot MPH, HA Gesesew MPH, TWakayo MS, A Workicho MPH); University Ferhat Abbas of Setif, Setif, Algeria (A N Aichour BS); National Institute of Nursing Education, Setif, Algeria (I Aichour MS); High National School of Veterinary Medicine, Algiers, Algeria (M T Aichour MD); King Saud University, Riyadh, Saudi Arabia (A Al-Eyadhy MD, K A Altirkawi MD, B H A Sobaih MD); King Faisal Specialist Hospital & Research Center, Riyadh, Saudi Arabia (A Al-Eyadhy MD); Mayo Clinic Foundation for Medical Education and Research, Rochester, MN, USA (F Alahdab MD); Syrian American Medical Society, Washington, DC, USA (F Alahdab MD); Washington University in St Louis, St Louis, MO, USA (Z Al-Aly MD); Murdoch Childrens Research Institute (K Alam PhD), University of Melbourne, Footscray, VIC, Australia (Prof T Wijeratne MD); University of Melbourne, Melbourne, VIC, Australia (K Alam PhD); Sydney School of Public Health (Prof T R Driscoll PhD), University of Sydney, Sydney, NSW, Australia (K Alam PhD, J Leigh PhD); Department of Health, Queensland, Brisbane, QLD, Australia (N Alam MAppEpid); Department of Epidemiology and Biostatistics, Institute of Public Health (K A Alene MPH), College of Medical and Health Sciences (B B Bekele PhD), University of Gondar, Gondar, Ethiopia; Department of Global Health, Research School of Population Health, Australian National University, Canberra, ACT, Australia (K A Alene MPH); University of London, London, UK (S D Ali BA); SIR Management Consultants, Oxford, UK (S D Ali BA); Institute and Faculty of

Center (R Alizadeh-Navaei PhD), Department of Medical Mycology and Parasitology, School of Medicine (Prof M T Hedayati PhD), Mazandaran University of Medical Sciences, Sari, Iran (M S Rezai MD); College of Medicine and Health Sciences, United Arab Emirates University, Al-Lain City, United Arab Emirates (J M Alkaabi MD); Luxembourg Institute of Health, Strassen, Luxembourg (A Alkerwi PhD); School of Public Health, University of Lorraine, Nancy, France (Prof F Alla PhD); Joint Program of Family and Community Medicine, Jeddah, Saudi Arabia (R Al-Raddadi PhD); Charité Universitätsmedizin, Berlin, Germany (U Alsharif MPH, C Papachristou PhD); Universidad de Cartagena, Cartagena de Indias, Colombia (Prof N Alvis-Guzman PhD); School of Medicine (A T Amare MPH, Prof B T Baune PhD, L G Ciobanu MS), University of Adelaide, Adelaide, SA, Australia (A T Olagunju MS); College of Medicine and Health Sciences, Bahir Dar University, Bahir Dar, Ethiopia (A T Amare MPH); Uro-Oncology Research Center (E Amini MD), Endocrinology and Metabolism Research Center (Prof A Esteghamati MD, N Hafezi-Nejad MD, A J Kasaeian PhD, S Sheikhbahaei MD), Non-Communicable Diseases Research Center (E Amini MD, F Farzadfar MD, A Khosravi PhD), Center for Air Pollution Research, Institute for Environmental Research (M S Hassanvand PhD, M Shamsipour PhD), Hematology-Oncology and Stem Cell Transplantation Research Center (A Kasaeian PhD), Knowledge Utilization Research Center and Community Based Participatory Research Center (Prof R Majdzadeh PhD), Digestive Diseases Research Institute (Prof R Malekzadeh MD, G Roshandel PhD, S G Sepanlou PhD), Sina Trauma and Surgery Research Center (Prof V Rahimi-Movaghar MD, S Saadat PhD, M Safdarian MD, Prof P Salamati MD), Tehran University of Medical Sciences, Tehran, Iran (Prof M B Rokni PhD, M Yaseri PhD); Ministry of Public Health, Beirut, Lebanon (W Ammar PhD, H L Harb MPH); Department of Medicine, Komfo Anokye Teaching Hospital, Kumasi, Ghana (Y A Amoako MD); Faculty of Medicine (Prof M E Zaki PhD), Mansoura University, Mansoura, Egypt (N Anber PhD); Center for Sensory-Motor Interaction, Department of Health Science and Technology, Faculty of Medicine, Aalborg University, Aalborg, Denmark (H H Andersen MSc); Carol Davila University of Medicine and Pharmacy, Bucharest, Romania (C L Andrei PhD, Prof M Beuran PhD, D V Davitoiu PhD, S Hostiuc PhD, I Negoi PhD); University of Thessaly, Larissa, Greece (Prof S Androudi MD); Health Promotion Research Center, Department of Epidemiology and Biostatistics, Zahedan University of Medical Sciences, Zahedan, Iran (H Ansari PhD); Department of Health Policy and Administration, College of Public Health, University of the Philippines Manila, Manila, Philippines (C A T Antonio MD); Self-employed, Kabul, Afghanistan (P Anwari MS); University of Manitoba, Winnipeg, MB, Canada (A Artaman PhD); Nepal Health Research Council, Kathmandu, Nepal (K K Aryal MPH); University of Oslo, Oslo, Norway (K K Aryal MPH); Department of Medical Emergency, School of Paramedic, Qom University of Medical Sciences, Oom, Iran (H Asayesh MS); National Institute of Public Health, Cuernavaca, Mexico (L Avila-Burgos PhD, S Barquera PhD, L Cahuana-Hurtado PhD, J C Campuzano PhD, I B Heredia-Pi PhD, R Lozano PhD, J C Montañez Hernandez MSc, Prof E E Servan-Mori MSc); Institut de Recherche Clinique du Bénin (IRCB), Cotonou, Benin (E F G A Avokpaho MPH); Laboratoire d'Etudes et de Recherche-Action en Santé (LERAS Afrique), Parakou, Benin (E F G A Avokpaho MPH); Saniay Gandhi Postgraduate Institute of Medical Sciences, Lucknow, India (A Awasthi PhD); The Judith Lumley Centre for Mother, Infant and Family Health Research, La Trobe University, Melbourne, VIC, Australia (B P Ayala Quintanilla PhD); Peruvian National Institute of Health, Lima, Peru (B P Ayala Quintanilla PhD); University Hospital and Medical School of Dijon, University of Burgundy, Dijon, France (Prof Y Béjot PhD); Department of Community Health and Primary Care (T K Babalola MS), University of Lagos, Lagos, Nigeria (AT Olagunju MS); School of Health Sciences, University of Management and Technology, Lahore, Pakistan (U Bacha PhD); Department of Environmental Health Engineering, Sri Ramachandra University, Chennai, India (K Balakrishnan PhD); Institute of Social Medicine and Centre School of Public Health and Health Management (M M Santric Milicevic PhD), Faculty of Medicine (A Barac PhD), University of Belgrade, Belgrade, Serbia; Hospital Dr Rafael A Calderón Guardia, CCSS, San Jose, Costa Rica (M A Barboza MD); Universidad de Costa Rica, San Pedro, Costa Rica (M A Barboza MD); School of Psychology, University of Auckland, Auckland, New Zealand (S L Barker-Collo PhD); Department of

Actuaries, Oxford, UK (S D Ali BA); Gastrointestinal Cancer Research

Occupational and Environmental Medicine, Sahlgrenska Academy, University of Gothenburg, Gothenburg, Sweden (Prof L Barregard MD); Department of Industrial Engineering, School of Engineering, Pontificia Universidad Javeriana, Bogota, Colombia (L H Barrero ScD); College of Public Health and Tropical Medicine, Jazan, Saudi Arabia (N Bedi MD); IRCCS - Istituto di Ricerche Farmacologiche Mario Negri, Milan, Italy (E Beghi MD, G Giussani BiolD); Mizan Tepi University, Mizan Aman, Ethiopia (B B Bekele PhD); Yale University, New Haven, CT, USA (Prof M L Bell PhD); Center for Clinical and Epidemiological Research, Hospital Universitario (A C Goulart PhD), Internal Medicine Department (Prof I S Santos PhD), University of São Paulo, São Paulo, Brazil (I M Bensenor PhD, Prof P A Lotufo DrPH); College of Health Sciences (A Berhane PhD), Public Health Department, College of Health (K B Mruts MPH), Debre Berhan University, Debre Berhan, Ethiopia; Division of Health and Social Care Research (Prof C D Wolfe MD), King's College London, London, UK (E Bernabé PhD, M Molokhia PhD); Emergency Hospital of Bucharest, Bucharest, Romania (Prof M Beuran PhD, I Negoi PhD); Department of Infectious Disease Epidemiology (S Bhatt DPhil, T Fürst PhD), Department of Primary Care & Public Health (Prof A Majeed MD), Imperial College London, London, UK (J Car PhD, Prof S Rawaf MD, H Shoman MPH); Independent Public Health Consultants, Addis Ababa, Ethiopia (S Biadgilign MPH); IRCCS-Istituto di Ricerche Farmacologiche Mario Negri, Bergamo, Italy (B Bikbov MD, N Perico MD, Prof G Remuzzi MD); Oxford Big Data Institute, Li Ka Shing Centre for Health Information and Discovery (E Cameron PhD, Prof S I Hay DSc, T C D Lucas PhD), NIHR Musculoskeletal Biomedical Research Centre (Prof C Cooper FMedSci), Nuffield Department of Medicine (D Bisanzio PhD, A Deribew PhD), Department of Zoology (P W Gething PhD), University of Oxford, Oxford, UK (Prof V Jha DM, D J Weiss PhD); Vision & Eye Research Unit, Anglia Ruskin University, Cambridge, UK (Prof R R A Bourne MD); The Ohio State University, Columbus, OH, USA (Prof N J K Breitborde PhD, M Yotebieng PhD); College of Health and Medical Sciences (M T Hambisa MPH, M M Mengesha MPH), Haramaya University, Harar, Ethiopia (L N B Bulto MS, A A Irenso MPH); Al Shifa Trust Eye Hospital, Rawalpindi, Pakistan (Z A Butt PhD); Nanyang Technological University, Singapore, Singapore (J Car PhD); Metropolitan Autonomous University, Mexico City, Mexico (R Cárdenas ScD); Colombian National Health Observatory, Instituto Nacional de Salud, Bogota, Colombia (C A Castañeda-Orjuela MSc); Epidemiology and Public Health Evaluation Group, Public Health Department, Universidad Nacional de Colombia, Bogota, Colombia (C A Castañeda-Orjuela MSc); Department of Medicine, University of Valencia/INCLIVA Health Research Institute and CIBERSAM, Valencia, Spain (F Catalá-López PhD, Prof R Tabarés-Seisdedos PhD); Clinical Epidemiology Program, Ottawa Hospital Research Institute, Ottawa, ON, Canada (F Catalá-López PhD); Queensland Centre for Mental Health Research, Brisbane, QLD, Australia (F J Charlson PhD, H E Erskine PhD, A J Ferrari PhD, D Santomauro PhD, Prof H A Whiteford PhD); National Center for Child Health and Development, Setagaya ku, Japan (C E Chibueze PhD); Department of Environmental Epidemiology, University of Occupational and Environmental Health, Kitakyushu, Japan (O Chimed-Ochir MPH); University of Zambia, Lusaka, Zambia (V H Chisumpa MPhil, C C Mapoma PhD); University of Witwatersrand, Johannesburg, South Africa (V H Chisumpa MPhil); Ministry of Health, Baghdad, Iraq (A A Chitheer MD); Christian Medical College, Vellore, India (Prof D J Christopher MD); University of Salerno, Baronissi, Italy (Prof M Cirillo MD); Health Effects Institute, Boston, MA, USA (A J Cohen DSc); MRC Lifecourse Epidemiology Unit, University of Southampton, Southampton, UK (Prof C Cooper FMedSci); NIHR Biomedical Research Centre, University of Southampton and University Hospital Southampton NHS Foundation Trust, Southampton, UK (Prof C Cooper FMedSci); WHO Collaborating Centre for Viral Hepatitis, Victorian Infectious Diseases Reference Laboratory, Melbourne, VIC, Australia (Prof B C Cowie PhD); The Peter Doherty Institute for Infection and Immunity (Prof B C Cowie PhD), Melbourne School of Population and Global Health (Prof A D Lopez PhD), Department of Medicine (A Meretoja PhD), Murdoch Childrens Research Institute (R G Weintraub MBBS), Department of Paediatrics (Prof G C Patton MD), University of Melbourne, Melbourne, VIC, Australia (Prof T Wijeratne MD, R G Weintraub MBBS); University of California, San Diego, La Jolla, CA, USA (M H Criqui MD); Indian Institute of Public Health (S Dev PhD,

Prof G V S Murthy MD); Centre for Control of Chronic Conditions (P Jeemon PhD), Public Health Foundation of India, Gurugram, India (Prof L Dandona MD, R Dandona PhD, G A Kumar PhD, D K Lal MD, S Zodpey PhD); Guy's and St. Thomas' NHS Foundation Trust, London, UK (P I Dargan MBBS); i3S—Instituto de Investigação e Inovação em Saúde (J das Neves PhD), INEB—Instituto de Engenharia Biomédica (J das Neves PhD), REQUIMTE/LAQV, Laboratório de Farmacognosia, Departamento de Química, Faculdade de Farmácia (Prof D M Pereira PhD), UCIBIO@REQUIMTE, Toxicology Group, Faculty of Pharmacy (J P Silva PhD), University of Porto, Porto, Portugal; Republican Institute of Cardiology and Internal Diseases, Almaty, Kazakhstan (K Davletov PhD); School of Public Health, Kazakh National Medical University, Almaty, Kazakhstan (K Davletov PhD); Department of Medicine, School of Clinical Sciences at Monash Health (Prof A G Thrift PhD), Monash University, Melbourne, VIC, Australia (Prof B de Courten PhD); National Drug and Alcohol Research Centre (Prof L Degenhardt PhD), University of New South Wales, Sydney, NSW, Australia (Prof P S Sachdev MD); Brighton and Sussex Medical School, Brighton, UK (K Deribe MPH); School of Public Health (K Deribe MPH, A D Hailu MPH), Addis Ababa University, Addis Ababa, Ethiopia (A Z Giref PhD, H A Hareri MS, N A Kassaw MPH, B G Menota MS, B G Woldeyes MPH, T A Zerfu PhD); KEMRI-Wellcome Trust Research Programme, Kilifi, Kenya (A Deribew PhD); Department of Global Health and Population (J A Salomon PhD), Harvard T H Chan School of Public Health (E L Ding ScD), Harvard Medical School (M Osman MD), Harvard University, Boston, MA, USA; Undersecretary for Research & Technology, Ministry of Health & Medical Education, Tehran, Iran (S Djalalinia PhD); Institute for Global Health Innovations, Duy Tan University, Da Nang, Vietnam (H P Do MSc, CT Nguyen MSc, Q L Nguyen MD, T H Nguyen MSc, V M Nong MSc); University of Cape Coast, Cape Coast, Ghana (DT Doku PhD); University of Tampere, Tampere, Finland (D T Doku PhD); International Institute for Population Sciences, Mumbai, India (M Dubey MPhil, P Kumar MPhil, B K Panda MPhil, M H U Rahman MPhil, A Singh PhD); Federal University of Rio Grande do Sul, Porto Alegre, Brazil (B B Duncan PhD, C Kieling MD, Prof M I Schmidt MD); University of North Carolina, Chapel Hill, NC, USA (B B Duncan PhD); Department of Global Health and Social Medicine, Harvard Medical School, Kigali, Rwanda (Z Z El-Khatib PhD); Center for Disease Burden (A K Knudsen PhD, Prof S E Vollset DrPH), Norwegian Institute of Public Health, Oslo, Norway (C L Ellingsen MD); School of Public Health and Health Sciences Research Center, Sari, Iran (Prof A Enayati PhD); The Institute of Social and Economic Studies of Population, Russian Academy of Sciences, Moscow, Russia (Prof S P Ermakov DSc); Federal Research Institute for Health Organization and Informatics, Ministry of Health of the Russian Federation, Moscow, Russia (Prof S P Ermakov DSc); MS Research Center, Tehran, Iran (S Eskandarieh PhD); Department of Epidemiology and Public Health, Swiss Tropical and Public Health Institute, Basel, Switzerland (T Fürst PhD); University of Basel, Basel, Switzerland (T Fürst PhD); DGS Directorate General of Health, Lisbon, Portugal (C S E S Farinha MSc); Universidade Aberta, Lisbon, Portugal (C S E S Farinha MSc); Federal University of Sergipe, Aracaju, Brazil (Prof A Faro PhD); National Institute for Stroke and Applied Neurosciences, Auckland University of Technology, Auckland, New Zealand (V L Feigin PhD); CBQF-Center for Biotechnology and Fine Chemistry—Associate Laboratory, Faculty of Biotechnology, Catholic University of Portugal, Porto, Portugal (J C Fernandes PhD); Wollega University, Nekemte, Ethiopia (T R Feyissa MPH); Kaiser Permanente, Fontana, CA, USA (I Filip MD); School of Public Health, Bielefeld University, Bielefeld, Germany (F Fischer PhD); Fred Hutchinson Cancer Research Center, Seattle, WA, USA (C Fitzmaurice MD); Institute of Gerontology, Academy of Medical Science, Kyiv, Ukraine (N Foigt PhD); Faculdade de Medicina de Ribeirão Preto (J M Furtado MD), University of São Paulo, São Paulo, Brazil (I M Bensenor PhD, Prof P A Lotufo DrPH); Manhiça Health Research Center, Manhiça, Mozambique (A L Garcia-Basteiro MSEpidemiology); Barcelona Institute for Global Health, Barcelona, Spain (A L Garcia-Basteiro MSEpidemiology); The Task Force for Global Health, Decatur, GA, USA (T Gebre PhD); Ambo University, Ambo, Ethiopia (D Y Gebremichael MPH); Division of Human Nutrition, Wageningen University, Wageningen, Netherlands (J M Geleijnse PhD); Directorate General for Public Health, Regional Health Council, Madrid, Spain (R Genova-Maleras MS); National School of Public Health, Madrid, Spain (R Genova-Maleras MS); Flinders University, Adelaide, SA, Australia

(H A Gesesew MPH); Howard University, Washington, DC, USA (R F Gillum MD): College of Medicine, University of Hail, Hail, Saudi Arabia (I A Ginawi MD); University Hospital of Dijon, Dijon, France (Prof M Giroud MD); University of Massachusetts Boston, Boston, MA, USA (Prof P N Gona PhD); Department of Health and Social Affairs, Government of the Federated States of Micronesia, Palikir, Federated States of Micronesia (S V Gopalani MPH); Center of Check of Hospital Sirio Libanes, São Paulo, Brazil (A C Goulart PhD); Healis - Sekhsaria Institute for Public Health, Navi Mumbai, India (P C Gupta DSc); Eternal Heart Care Centre and Research Institute, Jaipur, India (R Gupta PhD); Montefiore Medical Center, Bronx, NY, USA (T Gupta MD); Albert Einstein College of Medicine, Bronx, NY, USA (T Gupta MD, Prof H D Hosgood PhD); Department of Anthropology, University of Delhi, Delhi, India (V Gupta PhD); Department of Public Health, Erasmus MC, University Medical Center Rotterdam, Rotterdam, Netherlands (J A Haagsma PhD, S Polinder PhD); Department of Psychosocial Science (A K Knudsen PhD), Department of Global Public Health and Primary Care (Prof S E Vollset DrPH), University of Bergen, Bergen, Norway (A D Hailu MPH); Kilte Awlaelo Health and Demographic Surveillance System, Mekelle, Ethiopia (G B Hailu MSc); Arabian Gulf University, Manama, Bahrain (Prof R R Hamadeh DPhil); Hamdan Bin Mohammed Smart University, Dubai, United Arab Emirates (S Hamidi DrPH); Wayne County Department of Health and Human Services, Detroit, MI, USA (M Hammami MD); University of New Mexico, Albuquerque, NM, USA (A J Handal PhD); School of Medicine and Pharmacology, University of Western Australia, Perth, WA, Australia (Prof G J Hankey MD); Harry Perkins Institute of Medical Research, Nedlands, WA, Australia (Prof G J Hankey MD); Western Australian Neuroscience Research Institute, Nedlands, WA, Australia (Prof G J Hankey MD); School of Public Health, Sun Yat-sen University, Guangzhou, China (Prof Y Hao PhD); Department of Statistics and Econometrics (Prof C Herteliu PhD), Bucharest University of Economic Studies, Bucharest, Romania (B V Ileanu PhD, A Pana MPH); Department of Psychiatry, University Medical Center Groningen (Prof H W Hoek MD), University of Groningen, Groningen, Netherlands (J F M van Boven PhD); Department of Epidemiology, Mailman School of Public Health, Columbia University, New York, NY, USA (Prof H W Hoek MD); Bureau of Child, Family & Community Wellness, Nevada Division of Public and Behavioral Health, Carson City, NV, USA (M Horino MPH); Department of Pulmonology, Yokohama City University Graduate School of Medicine, Yokohama, Japan (N Horita MD); Public Health Division, The Pacific Community, Noumea, New Caledonia (D G Hoy PhD); National Centre for Register-Based Research, Aarhus School of Business and Social Sciences (Prof J J McGrath PhD), Aarhus University, Aarhus, Denmark (K M Iburg PhD); Institute of Family Medicine and Public Health, University of Tartu, Tartu, Estonia (M Jürisson MD); Department of Global and Community Health, George Mason University, Fairfax, VA, USA (K H Jacobsen PhD); School of Public Health (N Jahanmehr PhD), Ophthalmic Epidemiology Research Center (S Safi MS), Ophthalmic Research Center (M Yaseri PhD), Shahid Beheshti University of Medical Sciences, Tehran, Iran; Faculty of Medical Sciences, University of Kragujevac, Kragujevac, Serbia (Prof M B Jakovljevic PhD); University of Aberdeen, Aberdeen, UK (M Javanbakht PhD); Department of Surgery, Virginia Commonwealth University, Richmond, VA, USA (S P Javaraman MD): Centre for Chronic Disease Control, New Delhi, India (P Jeemon PhD); George Institute for Global Health, New Delhi, India (Prof V Jha DM); International Center for Research on Women, New Delhi, India (D John MPH); Department of Ophthalmology, Medical Faculty Mannheim, Ruprecht-Karls-University Heidelberg, Mannheim, Germany (Prof J B Jonas MD); University College Cork, Cork, Ireland (Z Kabir PhD); London School of Economics and Political Science, London, UK (R Kadel MPH); CSIR - Indian Institute of Toxicology Research, Lucknow, India (R Kamal MSc, C N Kesavachandran PhD); Epidemiological and Statistical Methods Research Group, Helmholtz Centre for Infection Research, Braunschweig, Germany (A Karch MD); Hannover-Braunschweig Site, German Center for Infection Research, Braunschweig, Germany (A Karch MD); University of Washington Tacoma, Tacoma, WA, USA (S M Karimi PhD); Case Western University Hospitals, Cleveland, OH, USA (C Karimkhani MD); Department of Anesthesiology & Pain Medicine, Seattle Children's Hospital, Seattle, WA, USA (N J Kassebaum MD); MRC/CSO Social & Public Health Sciences Unit, University of Glasgow, Glasgow, UK (S V Katikireddi PhD); School of

Institute of Tropical and Infectious Diseases, Nairobi, Kenya (P N Keiyoro PhD); School of Continuing and Distance Education, Nairobi, Kenya (P N Keiyoro PhD); Department of Community Medicine, Public Health and Family Medicine, Jordan University of Science and Technology, Irbid, Jordan (Prof Y S Khader ScD); Health Services Academy, Islamabad, Pakistan (E A Khan MD); Department of Health Policy and Management, Seoul National University College of Medicine, Seoul, South Korea (Prof Y Khang MD); Institute of Health Policy and Management, Seoul National University Medical Center, Seoul, South Korea (Prof Y Khang MD); Department of Public Health and Department of Family Medicine, College of Medicine, Mohammed Ibn Saudi University, Riyadh, Saudi Arabia (ATA Khoja MD); Johns Hopkins Bloomberg School of Public Health, Baltimore, MD, USA (ATA Khoja MD, Prof J B Nachega PhD); Iranian Ministry of Health and Medical Education, Tehran, Iran (A Khosravi PhD); Neuroscience Research Center (A Mohammadi PhD), Baqiyatallah University of Medical Sciences, Tehran, Iran (M H Khosravi MD); International Otorhinolaryngology Research Association (IORA), Universal Scientific Education and Research Network (USERN), Tehran, Iran (M H Khosravi MD); Department of Nutrition and Health Science, Ball State University, Muncie, IN, USA (J Khubchandani PhD); Hospital de Clinicas de Porto Alegre, Porto Alegre, Brazil (C Kieling MD); Department of Health Sciences, Northeastern University, Boston, MA, USA (Prof D Kim DrPH); School of Medicine, Xiamen University Malaysia Campus, Sepang, Malaysia (Y J Kim PhD); Simmons College, Boston, MA, USA (R W Kimokoti MD); Centre for Research and Action in Public Health, University of Canberra, Canberra, ACT, Australia (Y Kinfu PhD); University of British Columbia, Vancouver, BC, Canada (Prof N Kissoon MD, J A Kopec PhD, F Pourmalek PhD); Department of Epidemiology and Public Health, University College London, London, UK (Prof M Kivimaki PhD); Clinicum, Faculty of Medicine (Prof M Kivimaki PhD), University of Helsinki, Helsinki, Finland (T J Meretoja PhD); Center for Community Empowerment, Health Policy and Humanities, National Institute of Health Research & Development, Jakarta, Indonesia (S Kosen MD); Sher-i-Kashmir Institute of Medical Sciences, Srinagar, India (Prof P A Koul MD); Research and Development Unit, Parc Sanitari Sant Joan de Deu (CIBERSAM), Barcelona, Spain (A Koyanagi MD); Department of Social and Preventive Medicine, School of Public Health, and Department of Demography and Public Health Research Institute, University of Montreal, Montreal, QC, Canada (Prof B Kuate Defo PhD); Ministry of Public Health and Fight Against AIDS, Mukaza, Burundi (N Lambert MD); National Cancer Institute, Rockville, MD, USA (Q Lan PhD); Help Me See, Inc, New York, NY, USA (V C Lansingh PhD); Instituo Mexicano de Oftalmologia, Queretaro, Mexico (V C Lansingh PhD); Department of Medical Sciences, Uppsala University, Uppsala, Sweden (Prof A Larsson PhD); Hong Kong Polytechnic University, Hong Kong, China (P H Lee PhD); Tuscany Regional Centre for Occupational Injuries and Diseases, Florence, Italy (M Levi PhD); San Francisco VA Medical Center, San Francisco, CA, USA (Y Li PhD); Chinese Center for Disease Control and Provention, Beijing, China (X Liang MD); Samara University, Samara, Ethiopia (M L Liben MPH); Emory University, Atlanta, GA, USA (Prof Y Liu PhD, Prof M R Phillips MD, Q Xiao MPH); All India Institute of Medical Sciences, New Delhi, India (R Lodha MD, Prof R Malhotra MS, G K Rath MD, R Sagar MD); University of Bari, Bari, Italy (Prof G Logroscino PhD): Institute of Nutrition, Friedrich Schiller University Jena, Jena, Germany (Prof S Lorkowski PhD); Competence Cluster for Nutrition and Cardiovascular Health (nutriCARD) Halle-Jena-Leipzig, Jena, Germany (Prof S Lorkowski PhD); Ministry of Health Singapore, Singapore (S Ma PhD); Saw Swee Hock School of Public Health, National University of Singapore, Singapore (S Ma PhD); Ariadne Labs, Harvard T H Chan School of Public Health, Boston, MA, USA (E R K Macarayan PhD); Ateneo de Manila University, Manila, Philippines (E R K Macarayan PhD); Aswan University Hospital, Aswan Faculty of Medicine, Aswan, Egypt (M Magdy Abd El Razek MBBCh); Faculty of Health Sciences and Social Work, Department of Public Health, Trnava University, Trnava, Slovakia (M Majdan PhD); National Institute of Health Research, Tehran, Iran (Prof R Majdzadeh PhD); Ethiopian Public Health Association, Addis Ababa, Ethiopia (T Manyazewal PhD); Madda Walabu University, Robe, Ethiopia (Prof D Markos MS); Hospital Universitario Doctor Peset, Valencia, Spain (J Martinez-Raga PhD, M Tortajada PhD); CEU Cardinal Herrera University, Moncada, Spain (J Martinez-Raga PhD); Federal Institute of Education, Science and Technology of Ceará, Caucaia,

Public Health, University of Tokyo, Tokyo, Japan (Prof N Kawakami MD);

Brazil (F R Martins-Melo PhD); University Hospitals Bristol NHS Foundation Trust, Bristol, UK (C McAlinden PhD); Public Health Wales, Swansea, UK (C McAlinden PhD); Queensland Centre for Mental Health Research, The Park Centre for Mental Health, Wacol, QLD, Australia (Prof J J McGrath PhD); Queensland Brain Institute (Prof J J McGrath PhD), University of Queensland, Brisbane, QLD, Australia (H N Gouda PhD, S R Mishra MPH); Ipas Nepal, Kathmandu, Nepal (S Mehata PhD); Martin Luther University Halle-Wittenberg, Halle (Saale), Germany (T Meier PhD); University of West Florida, Pensacola, FL, USA (P Memiah PhD); Saudi Ministry of Health, Riyadh, Saudi Arabia (Prof Z A Memish MD); College of Medicine, Alfaisal University, Riyadh, Saudi Arabia (Prof Z A Memish MD); Center for Translation Research and Implementation Science, National Heart, Lung, and Blood Institute. National Institutes of Health, Bethesda, MD, USA (G A Mensah MD); Department of Neurology (A Meretoja PhD), Comprehensive Cancer Center, Breast Surgery Unit (T J Meretoja PhD), Helsinki University Hospital, Helsinki, Finland; Pacific Institute for Research & Evaluation, Calverton, MD, USA (T R Miller PhD); Centre for Population Health, Curtin University, Perth, WA, Australia (T R Miller PhD); Hunger Action Los Angeles, Los Angeles, CA, USA (M Mirarefin MPH); Kyrgyz State Medical Academy, Bishkek, Kyrgyzstan (Prof E M Mirrakhimov PhD); National Center of Cardiology and Internal Disease, Bishkek, Kyrgyzstan (Prof E M Mirrakhimov PhD); Nepal Development Society, Chitwan, Nepal (S R Mishra MPH); University of Salahaddin, Erbil, Iraq (K A Mohammad PhD); ISHIK University, Erbil, Iraq (K A Mohammad PhD); Health Systems and Policy Research Unit (S Mohammed PhD), Ahmadu Bello University, Zaria, Nigeria (M B Sufiyan MBA); Institute of Public Health, Heidelberg University, Heidelberg, Germany (S Mohammed PhD); Reproductive Health and ObGyn School of Medicine and Health Sciences, University of Papua New Guinea, Boroko, Papua New Guinea (Prof G L D Mola DPH); Institute for Maternal and Child Health, IRCCS Burlo Garofolo, Trieste, Italy (L Monasta DSc, M Montico MSc, L Ronfani PhD); Department of Community Medicine, Preventive Medicine and Public Health Research Center (A Tehrani-Banihashemi PhD), Gastrointestinal and Liver Disease Research Center (GILDRC) (M Moradi-Lakeh MD), School of Public Health, Iran University of Medical Sciences, Tehran, Iran (M Yaghoubi MSc); Lancaster Medical School, Lancaster University, Lancaster, UK (P Moraga PhD); International Laboratory for Air Quality and Health, Queensland University of Technology, Brisbane, QLD, Australia (L Morawska PhD); London School of Hygiene & Tropical Medicine, London, UK (Prof G V S Murthy MD); School of Medical Sciences, University of Science Malaysia, Kubang Kerian, Malaysia (K I Musa MD); Graduate School of Public Health, University of Pittsburgh, Pittsburgh, PA, USA (Prof J B Nachega PhD); International Centre for Diarrhoeal Disease Research, Bangladesh (icddr,b), Dhaka, Bangladesh (A Naheed PhD, S M Shariful Islam PhD); Azienda Ospedaliera Papa Giovanni XXIII, Bergamo, Italy (Prof L Naldi MD); Suraj Eye Institute, Nagpur, India (V Nangia MD); Hospital das Clínicas da Universidade Federal de Minas Gerais, Belo Horizonte, Brazil (Prof B R Nascimento PhD); Hospital Universitário Ciências Médicas, Belo Horizonte, Brazil (Prof B R Nascimento PhD); Ministry of Public Health and Population, Sana'a, Yemen (J T Nasher MSc); Madras Medical College, Chennai, India (Prof G Natarajan DM); Universidade Federal de Minas Gerais, Belo Horizonte, Brazil (D C Malta PhD); University of Nairobi, Nairobi, Kenya (J W Ngunjiri PhD); Department of Public Health, Semarang State University, Semarang City, Indonesia (D N A Ningrum MPH); Graduate Institute of Biomedical Informatics, College of Medical Science and Technology, Taipei Medical University, Taipei City, Taiwan (D N A Ningrum MPH); Department of Psychiatry (Prof D J Stein PhD), University of Cape Town, Cape Town, South Africa (J J N Noubiap MD, M Shey PhD); Medical Diagnostic Centre, Yaounde, Cameroon (J J N Noubiap MD); Centre for Health Research, Western Sydney University, Sydney, NSW, Australia (F A Ogbo MPH); Department of Preventive Medicine, School of Medicine, Kyung Hee University, Seoul, South Korea (Prof I Oh PhD); Society for Family Health, Abuja, Nigeria (A Okoro MPH); Center for Healthy Start Initiative, Lagos, Nigeria (B O Olusanya PhD, J O Olusanya MBA); Lira District Local Government, Lira Municipal Council, Uganda (J N Opio MPH); University of Arizona, Tucson, AZ, USA (Prof E Oren PhD); IIS-Fundacion Jimenez Diaz-UAM, Madrid, Spain (Prof A Ortiz PhD); YBank, Cambridge, MA, USA (M Osman MD); St Luke's International University, Tokyo, Japan

(E Ota PhD); JSS Medical College, JSS University, Mysore, India (Prof M PA DNB); Institute of Health and Biomedical Innovation, Queensland University of Technology, Brisbane, QLD, Australia (R E Pacella PhD); The Ottawa Hospital Research Institute, Ottawa, ON, Canada (S Pakhale MD); The Ottawa Hospital, Ottawa, ON, Canada (S Pakhale MD); Department of Ophthalmology, Medical Faculty Mannheim, University of Heidelberg, Mannheim, Germany (S Panda-Jonas MD); Department of Medical Humanities and Social Medicine, College of Medicine, Kosin University, Busan, South Korea (E Park PhD); Department of Community Health Sciences, University of Calgary, Calgary, AB, Canada (Prof S B Patten PhD); UK Department for International Development, Lalitpur, Nepal (D Paudel PhD); Hopsital Universitario Cruces, OSI EE-Cruces, Baracaldo, Spain (F Perez-Ruiz PhD); Biocruces Health Research Institute, Baracaldo, Spain (F Perez-Ruiz PhD); Postgraduate Medical Institute, Lahore, Pakistan (A Pervaiz MHA); Health Metrics Unit, University of Gothenburg, Gothenburg, Sweden (Prof M Petzold PhD); University of the Witwatersrand, Johannesburg, South Africa (Prof M Petzold PhD); Shanghai Jiao Tong University School of Medicine, Shanghai, China (Prof M R Phillips MD); Exposure Assessment and Environmental Health Indicators, German Environment Agency, Berlin, Germany (D Plass DrPH); University Medical Center Groningen, Groningen, Netherlands (Prof M J Postma PhD); Non-Communicable Diseases Research Center, Alborz University of Medical Sciences, Karaj, Iran (M Qorbani PhD); A T Still University, Kirksville, MO, USA (A Radfar MD); Contech International Health Consultants, Lahore, Pakistan (A Rafay MS); Contech School of Public Health, Lahore, Pakistan (A Rafay MS); Research and Evaluation Division, BRAC, Dhaka, Bangladesh (M Rahman PhD); Society for Health and Demographic Surveillance, Suri, India (R K Rai MPH); Department of Preventive Medicine, Wonju College of Medicine, Yonsei University, Wonju, South Korea (C L Ranabhat PhD); Health Science Foundation and Study Center, Kathmandu, Nepal (C L Ranabhat PhD); Centre for Addiction and Mental Health, Toronto, ON, Canada (Prof J Rehm PhD); Dalla Lana School of Public Health, University of Toronto, Toronto, ON, Canada (Prof J Rehm PhD); Azienda Socio-Sanitaria Territoriale, Papa Giovanni XXIII, Bergamo, Italy (Prof G Remuzzi MD); Department of Biomedical and Clinical Sciences L Sacco, University of Milan, Milan, Italy (Prof G Remuzzi MD); Golestan Research Center of Gastroenterology and Hepatology, Golestan University of Medical Sciences, Gorgan, Iran (G Roshandel PhD); Institute of Epidemiology and Medical Biometry, Ulm University, Ulm, Germany (Prof D Rothenbacher MD); Muhimbili University of Health and Allied Sciences, Dar es Salaam, Tanzania (G M Ruhago PhD, B F Sunguya PhD); Prince of Wales Hospital, Randwick, NSW, Australia (Prof P S Sachdev); Managerial Epidemiology Research Center, Department of Public Health, School of Nursing and Midwifery, Maragheh University of Medical Sciences, Maragheh, Iran (S Safiri PhD); Universiti Kebangsaan Malaysia Medical Centre, Kuala Lumpur, Malaysia (R Sahathevan PhD); Ballarat Health Service, Ballarat, VIC, Australia (R Sahathevan PhD); Ain Shams University, Cairo, Egypt (A M Samy PhD); University of Kansas, Lawrence, KS, USA (A M Samy PhD); J Edwards School of Medicine, Marshall University, Huntington, WV, USA (I R Sanabria MD); Case Western Reserve University, Cleveland, OH, USA (J R Sanabria MD); IIS-Fundacion Jimenez Diaz, Madrid, Spain (M D Sanchez-Niño PhD); Public Health Medicine, School of Nursing and Public Health (Prof B Sartorius PhD), Discipline of Public Health Medicine, School of Nursing and Public Health (B Yakob PhD), University of KwaZulu-Natal, Durban, South Africa (E A Zegeye MS); UKZN Gastrointestinal Cancer Research Centre (Prof B Sartorius PhD), South African Medical Research Council, Potchefstroom, South Africa (Prof A E Schutte PhD); Centre of Advanced Study in Psychology, Utkal University, Bhubaneswar, India (M Satpathy PhD); Federal University of Santa Catarina, Florianópolis, Brazil (I J C Schneider PhD); Federal Reserve Bank of Chicago, Chicago, IL, USA (S Schulhofer-Wohl PhD); Hypertension in Africa Research Team (HART), North-West University, Potchefstroom, South Africa (Prof A E Schutte PhD); University of Alabama at Birmingham, Birmingham, AL, USA (D C Schwebel PhD, J A Singh MD); Charité Berlin, Berlin, Germany (F Schwendicke PhD); Independent Consultant, Karachi, Pakistan (M A Shaikh MD); Tufts Medical Center, Boston, MA, USA (S Shahraz PhD); Department of Medical Surgical Nursing, School of Nursing and Midwifery, Hamadan University of Medical Sciences, Hamadan, Iran (M Shamsizadeh MPH); The George Institute for Global

Health, Sydney, NSW, Australia (S M Shariful Islam PhD); Ministry of Health, Thimphu, Bhutan (J Sharma MPH); Indian Institute of Technology Ropar, Rupnagar, India (R Sharma MA); Department of Pulmonary Medicine, Zhongshan Hospital, Fudan University, Shanghai, China (J She MD); Tufts University, Boston, MA, USA (P Shi PhD); National Institute of Infectious Diseases, Tokyo, Japan (M Shigematsu PhD); Sandia National Laboratories, Albuquerque, NM, USA (M Shigematsu PhD); Faculty of Health and Life Sciences, Northumbria University, Newcastle upon Tyne, UK (I Shiue PhD); Alzheimer Scotland Dementia Research Centre, University of Edinburgh, Edinburgh, UK (I Shiue PhD); Harvard Medical School, Boston, MA, USA (M G Shrime MD); Reykjavik University, Reykjavik, Iceland (I D Sigfusdottir PhD); Hywel Dda University Health Board, Carmarthen, UK (E Skiadaresi MD); Bristol Eye Hospital, Bristol, UK (E Skiadaresi MD); King Khalid University Hospital, Riyadh, Saudi Arabia (B H A Sobaih MD); Dartmouth College, Hanover, NH, USA (S Soneji PhD); Instituto de Investigación Hospital Universitario de la Princesa (IISP), Madrid, Spain (Prof J B Soriano MD); Universidad Autónoma de Madrid, Madrid, Spain (Prof J B Soriano MD); Department of Community Medicine, International Medical University, Kuala Lumpur, Malaysia (CT Sreeramareddy MD); Attikon University Hospital, Athens, Greece (V Stathopoulou PhD); University of East Anglia, Norwich, UK (Prof N Steel PhD); Public Health England, London, UK (Prof N Steel PhD); South African Medical Research Council Unit on Anxiety & Stress Disorders, Cape Town, South Africa (Prof D J Stein PhD); Department of Dermatology, University Hospital Muenster, Muenster, Germany (S Steinke DrMed); Deakin University, Burwood, VIC, Australia (Prof M A Stokes PhD); School of Health and Related Research, University of Sheffield, Sheffield, UK (M Strong PhD); Ministry of Health, Kingdom of Saudi Arabia, Riyadh, Saudi Arabia (R A Suliankatchi MD); Indian Council of Medical Research, Chennai, India (S Swaminathan MD); Departments of Criminology, Law & Society, Sociology, and Public Health, University of California, Irvine, Irvine, CA, USA (Prof B L Sykes PhD); Griffith University, Gold Coast, QLD, Australia (S K Tadakamadla PhD); Asbestos Diseases Research Institute, Concord Clinical School (Prof K Takahashi MD), University of Sydney, Sydney, NSW, Australia (K Alam PhD, J Leigh PhD); WSH Institute, Ministry of Manpower, Singapore, Singapore (J S Takala DSc); Tampere University of Technology, Tampere, Finland (J S Takala DSc); Ministry of Health, MINSANTE, Yaounde, Cameroon (R T Talongwa MD); Ministry of Health, Amman, Jordan (M R Tarawneh MPH); New York Medical Center, Valhalla, NY, USA (M Tayakkoli MD); Instituto Superior de Ciências da Saúde Egas Moniz, Almada, Portugal (Prof N Taveira PhD); Faculty of Pharmacy, Universidade de Lisboa, Lisboa, Portugal (Prof N Taveira PhD); Debre Markos University, Debre Markos, Ethiopia (T K Tegegne MPH); Department of Anesthesiology, University of Virginia, Charlottesville, VA, USA (A S Terkawi MD); Department of Anesthesiology, King Fahad Medical City, Riyadh, Saudi Arabia (A S Terkawi MD); Outcomes Research Consortium (A S Terkawi MD), Cleveland Clinic, Cleveland, OH, USA (Prof E M Tuzcu MD); School of Public Health, Post Graduate Institute of Medical Education and Research, Chandigarh, India (Prof J Thakur MD); Sree Chitra Tirunal Institute for Medical Sciences and Technology, Trivandrum, Thiruvananthapuram, India (Prof K R Thankappan MD); Adaptive Knowledge Management, Victoria, BC, Canada (A J Thomson PhD); National Center for Child Health and Development, Tokyo, Japan (R Tobe-Gai PhD); Institute of Public Health, Faculty of Health Sciences, Jagiellonian University Medical College, Kraków, Poland (R Topor-Madry PhD); Faculty of Health Sciences, Wroclaw Medical University, Wroclaw, Poland (R Topor-Madry PhD); School of Medicine, University of Valencia, Valencia, Spain (M Tortajada PhD); Le Bonheur Children's Hospital, Memphis, TN, USA (Prof J A Towbin MD); University of Tennessee Health Science Center, Memphis, TN, USA (Prof J A Towbin MD); St Jude Children's Research Hospital, Memphis, TN, USA (Prof J A Towbin MD); Johns Hopkins University, Baltimore, MD, USA (B X Tran PhD); Hanoi Medical University, Hanoi, Vietnam (B X Tran PhD); Department of Neurology, Rigshospitalet, University of Copenhagen, Copenhagen, Denmark (T Truelsen DMSc); Parc Sanitari Sant Joan de Déu, Fundació Sant Joan de Déu, Universitat de Barcelona, CIBERSAM, Barcelona, Spain (S Tyrovolas PhD); Department of Internal Medicine, Federal Teaching Hospital, Abakaliki, Nigeria (K N Ukwaja MD); School of Government, Pontificia Universidad Catolica de Chile, Santiago, Chile (E A Undurraga PhD); Warwick Medical School, University of Warwick, Coventry, UK (O A Uthman PhD); University of Nigeria, Nsukka,

Enugu Campus, Enugu, Nigeria (Prof B S C Uzochukwu FWACP); UKK Institute for Health Promotion Research, Tampere, Finland (Prof T Vasankari PhD); Raffles Neuroscience Centre, Raffles Hospital, Singapore, Singapore (N Venketasubramanian MBBS); University of Bologna, Bologna, Italy (Prof F S Violante MD); National Research University Higher School of Economics, Moscow, Russia (Prof V V Vlassov MD); VA Medical Center, Washington, DC, USA (M T Wallin MD); Neurology Department, Georgetown University, Washington, DC, USA (M T Wallin MD); University of São Paulo Medical School, São Paulo, Brazil (Y Wang PhD); Department of Research, Cancer Registry of Norway, Institute of Population-Based Cancer Research, Oslo, Norway (E Weiderpass PhD); Department of Community Medicine, Faculty of Health Sciences, University of Tromsø, The Arctic University of Norway, Tromsø, Norway (E Weiderpass PhD); Genetic Epidemiology Group, Folkhälsan Research Center, Helsinki, Finland (E Weiderpass PhD); Royal Children's Hospital, Melbourne, VIC, Australia (R G Weintraub MBBS); Competence Center Mortality-Follow-Up of the German National Cohort (A Werdecker PhD), Federal Institute for Population Research, Wiesbaden, Germany (R Westerman PhD); German National Cohort Consortium, Heidelberg, Germany (R Westerman PhD); Western Health, Footscray, VIC, Australia (Prof T Wijeratne MD); South African Medical Research Council, Cochrane South Africa, Cape Town, South Africa (Prof C S Wiysonge PhD); National Institute for Health Research Comprehensive Biomedical Research Centre, Guy's & St Thomas' NHS Foundation Trust and King's College London, London, UK (Prof C D Wolfe MD); Ghent University, Ghent, Belgium (A Workicho MPH); St John's Medical College and Research Institute, Bangalore, India (Prof D Xavier MD); Department of Neurology, Jinling Hospital, Nanjing University School of Medicine, Nanjing, China (Prof G Xu PhD); University of Saskatchewan, Saskatoon, SK, Canada (M Yaghoubi MA); Department of Preventive Medicine, Northwestern University, Chicago, IL, USA (Y Yano MD) Mizan Tepi University, Mizan Teferi, Ethiopia (H H Yimam MPH); Department of Biostatistics, School of Public Health, Kyoto University, Kyoto, Japan (N Yonemoto MPH); Department of Preventive Medicine, College of Medicine, Korea University, Seoul, South Korea (S Yoon PhD); School of Public Health, University of Kinshasa, Kinshasa, Democratic Republic of the Congo (M Yotebieng PhD); Jackson State University, Jackson, MS, USA (Prof M Z Younis DrPH); University Hospital of Setif, Setif, Algeria (Prof Z Zaidi DSc); Ethiopian Public Health Institute, Addis Ababa, Ethiopia (E A Zegeye MS); College of Health Sciences, Dilla University, Dilla, Ethiopia (T A Zerfu PhD); School of Health and Biomedical Sciences, RMIT University, Bundoora, VIC, Australia (Prof A L Zhang PhD); University of Texas School of Public Health, Houston, TX, USA (X Zhang MS); and MD Anderson Cancer Center, Houston, TX, USA (X Zhang MS)

## Contributors

Please see appendix 1 for more detailed information about individual authors' contributions to the research, divided into the following categories: managing the estimation process; writing the first draft of the manuscript; providing data or critical feedback on data sources; developing methods or computational machinery; applying analytical methods to produce estimates; providing critical feedback on methods or results; drafting the work or revising it critically for important intellectual content; extracting, cleaning, or cataloging data; designing or coding figures and tables; and managing the overall research enterprise.

## Declaration of interests

BC acknowledges funding support from the Royal Melbourne Hospital Research Funding Program, and the Health Surveillance Fund, Australian Government Department of Health. DK was supported by NIH NHLBI T32HL007820. PJ reports clinical and public health intermediate fellowship from the Wellcome Trust and Department of Biotechnology, India Alliance (2015-2020). BBB would like to acknowledge University of Gondar. AK's work was supported by the Miguel Servet contract financed by the CP13/00150 and P115/00862 projects, integrated into the National R + D + I and funded by the ISCIII —General Branch Evaluation and Promotion of Health Research—and the European Regional Development Fund (ERDF-FEDER). MPA was support by Indian Council of Medical Research for financial support [ICMR Grant No. 5/8/44 (Env)/2003-NCD-I]. AO is supported by the Spanish Government (Intensificacion and RETIC REDINREN FEDER funds RD16/0009/0001). AMa and Imperial College London are grateful for support from the NW London NIHR Collaboration

for Leadership in Applied Health Research & Care. MS would like to acknowledge: GE Foundation, Kletjian Foundation, and Damon Runyon Cancer Research Foundation. SVK receives funds from an NHS Research Scotland Senior Clinical Fellowship (SCAF/15/02), the UK Medical Research Council (MC\_UU\_12017/13 & MC\_UU\_12017/15) and Scottish Government Chief Scientist Office (SPHSU13 & SPHSU15). AA would like to acknowledge the Wellcome Trust DBT India Alliance. BdeC is supported by a National Heart Foundation Future Leader Fellowship (100864). JM received a John Cade Fellowship APP1056929 from the National Health and Medical Research Council, and a Niels Bohr Professorship from the Danish National Research Foundation. JFMvB's work on this manuscript was funded by the Department of Clinical Pharmacy & Pharmacology, University Medical Center Groningen, University of Groningen, The Netherlands. JR acknowledged additional funding from WHO as part of the WHO Collaborating Centre. FP-R acknowledges the Asociación de Reumatólogos de Cruces. AB reported that she received funding from the project III45005 Ministry of Education, Science and Technological Development, Serbia. JdN was supported in his contribution to this work by a Fellowship from Fundação para a Ciência e a Tecnologia, Portugal (SFRH/BPD/92934/2013). KD is funded by a Wellcome Trust Intermediate Fellowship in Public Health and Tropical Medicine (grant number 201900). MJ would like to express his gratitude to the Ministry of Science and Education of the Republic of Serbia for Grant number 175014, out of which research projects laying grounds for his contribution were partially financed. BB has received funding from the European Union's Horizon 2020 research and innovation programme under Marie Sklodowska-Curie grant agreement number 703226 and acknowledges that work related to this paper has been done on the behalf of the GBD Genitourinary Disease Expert Group supported by the International Society of Nephrology (ISN). SI received postdoctorate research fellowship from the George Institute for Global Health and career development funds from the High Blood Pressure Research Foundation Australia. JC would like to acknowledge Stockholm County Council and Swedish Heart and Lung Foundation. MM's research was supported by the National Institute for Health Research (NIHR) Biomedical Research Centre at Guy's and St Thomas' NHS Foundation Trust and King's College London. The views expressed are those of the author(s) and not necessarily those of the NHS, the NIHR or the Department of Health. AES is supported by the South African Department of Science and Technology (SARChI programme) and the South African Medical Research Council. MDS-N was supported by Instituto de Salud Carlos III FIS PI15/00298 and Miguel Servet CP14/00133. AA received financial support from DST, Governtment of India, through INSPIRE Faculty program. NP would like to acknowledge that his contribution to this paper has been as a follow-up of the activites of the GBD 2010 Genitourinary Diseases Expert Group. RT-S was supported in part by grant PROMETEOII/2015/021 from Generalitat Valenciana and the national grand PIE14/00031 from ISCIII-FEDER. ST's work was supported by the Foundation for Education and European Culture (IPEP), the Sara Borrell postdoctoral programme (reference number CD15/00019 from the Instituto de Salud Carlos III [ISCIII - Spain] and the Fondos Europeo de Desarrollo Regional [FEDER]). MY is partially supported by the NICHD R01HD087993 and the NIAID U01AI096299. CK has received support from Brazilian governmental research funding agencies Conselho Nacional de Desenvolvimento Científico e Tecnológico (CNPq), Coordenação de Aperfeiçoamento de Pessoal de Nível Superior (CAPES), and Fundação de Amparo à Pesquisa do Estado do Rio Grande do Sul (Fapergs). FRM-M would like to acknowledge Coordenação de Aperfeiçoamento de Pessoal de Nível Superior/Coordination for the Improvement of Higher Education Personnel (CAPES) (Brazilian public agency). JCF receives funding support from FCT - Fundação para a Ciência e a Tecnologia through project UID/Multi/50016/2013. RB would like to acknowledge the Brien Holden Vision Institute. The views expressed herein are those of the authors and not necessarily those of the Federal Reserve Bank of Chicago or the Federal Reserve System. All other authors declare no competing interests.

#### Acknowledgments

Research reported in this publication was supported by the Bill & Melinda Gates Foundation, the National Institute on Aging of the National Institutes of Health (award P30AG047845), and the National Institute of Mental Health of the National Institutes of Health (award R01MH110163). The content is solely the responsibility of the authors and does not necessarily represent the official views of the Bill & Melinda Gates Foundation or the National Institutes of Health. Collection of these data was made possible by

the U.S. Agency for International Development (USAID) under the terms of cooperative agreement GPO-A-00-08-000\_D3-00. The opinions expressed are those of the authors and do not necessarily reflect the views of USAID or the United States government. Data for this research was provided by MEASURE Evaluation, funded by the United States Agency for International Development (USAID). Views expressed do not necessarily reflect those of USAID, the US government, or MEASURE Evaluation. This manuscript is based on data collected and shared by the International Vaccine Institute (IVI). This manuscript was not prepared in collaboration with investigators of IVI and does not necessarily reflect the opinions or views of IVI.

#### References

- Dybul M, Piot P, Frenk J. Reshaping global health. Policy Rev 2012; 173: 3–18.
- 2 Jamison DT, Summers LH, Alleyne G, et al. Global health 2035: a world converging within a generation. *Lancet* 2013; 382: 1898–1955.
- 3 Wang H, Naghavi M, Allen C, et al. Global, regional, and national life expectancy, all-cause mortality, and cause-specific mortality for 249 causes of death, 1980–2015: a systematic analysis for the Global Burden of Disease Study 2015. *Lancet* 2016; 388: 1459–1544.
- 4 Alkema L, Chou D, Hogan D, et al. Global, regional, and national levels and trends in maternal mortality between 1990 and 2015, with scenario-based projections to 2030: a systematic analysis by the UN Maternal Mortality Estimation Inter-Agency Group. *Lancet* 2016; 387: 462-74
- 5 WHO. Global tuberculosis report 2015. Geneva: World Health Organization. 2017.
- 6 WHO. Global tuberculosis report 2016. Geneva: World Health Organization, 2016.
- 7 WHO. World malaria report 2016. Geneva: World Health Organization, 2016.
- 8 WHO. Global status report on road safety 2015. Geneva: World Health Organization, 2015.
- 9 United Nations Office on Drugs and Crime. World drug report 2016. Vienna: United Nations Office on Drugs and Crime, 2016.
- 10 WHO. Global status report on violence prevention 2014. Geneva: World Health Organization, 2014. http://www.who.int/violence\_injury\_ prevention/violence/status\_report/2014/en/ (accessed March 13, 2017).
- WHO. Global health estimates 2015: deaths by cause, age, sex, by country and by region, 2000–2015. Geneva: World Health Organization, 2017. http://www.who.int/healthinfo/global\_burden\_disease/estimates/en/index1.html (accessed March 14, 2017).
- 12 UNAIDS. 2016 Progress reports submitted by countries. UNAIDS, 2016. http://www.unaids.org/en/dataanalysis/knowyourresponse/ countryprogressreports/2016countries (accessed March 13, 2017).
- 13 Levine MM, Kotloff KL. Global Enteric Multicenter Study (GEMS). http://www.medschool.umaryland.edu/GEMS/ (accessed March 13, 2017).
- Department of Peace and Conflict Research. Uppsala Conflict Data Program. Uppsala University, Uppsala, Sweden. 2017; published online March 13. http://ucdp.uu.se/#/exploratory (accessed March 13, 2017).
- 15 International Agency for Research on Cancer. Globocan 2012: estimated cancer incidence, mortality, and prevlance worldwide in 2012. Geneva: World Health Organization, 2017. http://globocan.iarc.fr/Default.aspx (accessed March 14, 2017).
- 16 INDEPTH Network. Better Health Information for Better Health Policy. http://www.indepth-network.org/ (accessed March 13, 2017).
- 17 United Nations Economic and Social Council. Report of the Inter-Agency and Expert Group on the Sustainable Development Goal Indicators. New York: United Nations, 2016. https://unstats.un.org/sdgs/report/2016/ (accessed March 14, 2017).
- 18 CHERG. Child Health Epidemiology Reference Group. http://cherg.org/main.html (accessed March 13, 2017).
- 19 WHO. WHO methods and data sources for country-level causes of death 2000-2015. Geneva: World Health Organization, 2016.
- 20 Gupta M, Rao C, Lakshmi PVM, Prinja S, Kumar R. Estimating mortality using data from civil registration: a cross-sectional study in India. *Bull World Health Organ* 2016; 94: 10–21.
- 21 GBD 2016 Mortality Collaborators. Global, regional, and national under-5 mortality, adult mortality, age-specific mortality, and life expectancy, 1970–2016: a systematic analysis for the Global Burden of Disease Study 2016. *Lancet* 2017; 390: 1084–1150.

- Naghavi M, Makela S, Foreman K, O'Brien J, Pourmalek F, Lozano R. Algorithms for enhancing public health utility of national causes-of-death data. *Popul Health Metr* 2010; 8: 9.
- 23 Hernández B, Ramírez-Villalobos D, Romero M, Gómez S, Atkinson C, Lozano R. Assessing quality of medical death certification: Concordance between gold standard diagnosis and underlying cause of death in selected Mexican hospitals. *Popul Health Metr* 2011; 9: 38.
- 24 Wang H, Wolock TM, Carter A, et al. Estimates of global, regional, and national incidence, prevalence, and mortality of HIV, 1980–2015: the Global Burden of Disease Study 2015. *Lancet HIV* 2016; 3: e361–87
- 25 Lozano R, Naghavi M, Foreman K, et al. Global and regional mortality from 235 causes of death for 20 age groups in 1990 and 2010: a systematic analysis for the Global Burden of Disease Study 2010. Lancet 2012; 380: 2095–128.
- 26 GBD 2013 Mortality and Causes of Death Collaborators. Global, regional, and national age—sex specific all-cause and cause-specific mortality for 240 causes of death, 1990–2013: a systematic analysis for the Global Burden of Disease Study 2013. *Lancet* 2015; 385: 117–71.
- 27 Vos T, Allen C, Arora M, et al. Global, regional, and national incidence, prevalence, and years lived with disability for 310 diseases and injuries, 1990–2015: a systematic analysis for the Global Burden of Disease Study 2015. *Lancet* 2016; 388: 1545–602.
- 28 Gething PW, Casey DC, Weiss DJ, et al. Mapping Plasmodium falciparum mortality in Africa between 1990 and 2015. N Engl J Med 2016; 375: 2435–45.
- 29 Flaxman AD, Vos T, Murray CJL. An Integrative Metaregression Framework for Descriptive Epidemiology, 1st edn. Seattle: University of Washington Press, 2015.
- 30 Tudor Hart J. The inverse care law. Lancet 1971; 297: 405-12.
- 31 Coovadia H, Moodley D. Using PMTCT to raise overall health and development. *Lancet HIV* 2016; 3: e192–93.
- 32 Neufeld M, Rehm J. Alcohol consumption and mortality in Russia since 2000: are there any changes following the alcohol policy changes starting in 2006? Alcohol Alcohol 2013; 48: 222–30.
- 33 Leon DA, Saburova L, Tomkins S, et al. Hazardous alcohol drinking and premature mortality in Russia: a population based case-control study. *Lancet* 2007; 369: 2001–09.
- 34 Pridemore WA, Chamlin MB, Kaylen MT, Andreev E. The effects of the 2006 Russian Alcohol Policy on alcohol-related mortality: an interrupted time series analysis. Alcohol Clin Exp Res 2014; 38: 257–66.
- 35 Jakovljevic M, Riegler A, Jovanovic M, et al. Serbian and Austrian alcohol-dependent patients: a comparison of two samples regarding therapeutically relevant clinical features. Alcohol Alcohol Oxf Oxfs 2013; 48: 505–08.
- 36 Nolte E, McKee M. Variations in amenable mortality—trends in 16 high-income nations. Health Policy 2011; 103: 47–52.
- 37 Nolte E, McKee CM. Measuring the health of nations: updating an earlier analysis. Health Aff (Millwood) 2008; 27: 58–71.
- 38 Nolte E, McKee M. Measuring the health of nations: analysis of mortality amenable to health care. J Epidemiol Community Health 2004; 58: 326.
- 39 Nolte E, McKee M. Does health care save lives? Avoidable mortality revisited. The Nuffield Trust, 2004. http://researchonline.lshtm.ac. uk/15535/ (accessed Jan 12, 2017).
- 40 Barber RM, Fullman N, Sorensen RJD, et al. Healthcare Access and Quality Index based on mortality from causes amenable to personal health care in 195 countries and territories, 1990–2015: a novel analysis from the Global Burden of Disease Study 2015. *Lancet* 2017; published online May 18. DOI:10.1016/S0140-6736(17)30818-8.
- 41 Ford ES, Ajani UA, Croft JB, et al. Explaining the decrease in U.S. deaths from coronary disease, 1980–2000. N Engl J Med 2007; 356: 2388–98.
- 42 Tunstall-Pedoe H, Kuulasmaa K, Mähönen M, Tolonen H, Ruokokoski E. Contribution of trends in survival and coronary-event rates to changes in coronary heart disease mortality: 10-year results from 37 WHO MONICA Project populations. *Lancet* 1999; 353: 1547–57.
- 43 Dieleman JL, Schneider MT, Haakenstad A, et al. Development assistance for health: past trends, associations, and the future of international financial flows for health. *Lancet* 2016; 387: 2536–44.
- 44 Haakenstad A, Birger M, Singh L, et al. Vaccine assistance to low- and middle-income countries increased to \$3.6 billion in 2014. Health Aff (Millwood) 2016; 35: 242–49.

- 45 Bollyky TJ, Templin T, Andridge C, Dieleman JL. Understanding the relationships between noncommunicable diseases, unhealthy lifestyles, and country wealth. *Health Aff (Millwood)* 2015; 34: 1464–71.
- 46 Anderson CL, Becher H, Winkler V. Tobacco control progress in low and middle income countries in comparison to high income countries. *Int J Environ Res Public Health* 2016; 13: pii: E1039. DOI:10.3390/ijerph13101039.
- 47 Ly KN, Hughes EM, Jiles RB, Holmberg SD. Rising mortality associated with hepatitis C virus in the United States, 2003–2013. Clin Infect Dis 2016; 62: 1287–88.
- 48 Patz JA, Campbell-Lendrum D, Holloway T, Foley JA. Impact of regional climate change on human health. *Nature* 2005; 438: 310–17.
- 49 McMichael AJ, Woodruff RE, Hales S. Climate change and human health: present and future risks. *Lancet* 2006; 367: 859–69.
- 50 Bhatt S, Weiss DJ, Cameron E, et al. The effect of malaria control on Plasmodium falciparum in Africa between 2000 and 2015. Nature 2015; 526: 207–11.
- 51 Whitmee S, Haines A, Beyrer C, et al. Safeguarding human health in the Anthropocene epoch: report of The Rockefeller Foundation–Lancet Commission on planetary health. *Lancet* 2015; 386: 1973–2028.
- 52 Shallcross LJ, Howard SJ, Fowler T, Davies SC. Tackling the threat of antimicrobial resistance: from policy to sustainable action. Philos Trans R Soc Lond B Biol Sci 2015; 370: 20140082.
- 53 Spellberg B, Bartlett JG, Gilbert DN. The future of antibiotics and resistance. N Engl J Med 2013; 368: 299–302.
- 54 Ramsey R, Giskes K, Turrell G, Gallegos D. Food insecurity among adults residing in disadvantaged urban areas: potential health and dietary consequences. Public Health Nutr 2012; 15: 227–37.
- 55 Gregg EW, Li Y, Wang J, et al. Changes in diabetes-related complications in the United States, 1990–2010. N Engl J Med 2014; 370: 1514–23.
- 56 Shah AD, Langenberg C, Rapsomaniki E, et al. Type 2 diabetes and incidence of cardiovascular diseases: a cohort study in 1.9 million people. Lancet Diabetes Endocrinol 2015; 3: 105–13.
- Tapp C, Burkle FM, Wilson K, et al. Iraq War mortality estimates: a systematic review. Confl Health 2008; 2: 1.
- 58 Burnham G, Roberts L. A debate over Iraqi death estimates. Science 2006; 314: 1241.
- 59 Burnham G, Lafta R, Doocy S, Roberts L. Mortality after the 2003 invasion of Iraq: a cross-sectional cluster sample survey. *Lancet* 2006: 368: 1421–28.
- 60 Burnham G, Doocy S, Dzeng E, Lafta R, Roberts L. The Human Cost of the War in Iraq. A Mortality Study, 2002–2006. Baltimore, MD; Baghdad, Iraq; Cambridge, MA: Bloomberg School of Public Health, Johns Hopkins University; School of Medicine, Al Mustansiriya University; Center for International Studies, Massachusetts Institute of Technology, 2016.
- 61 Messina JP, Brady OJ, Scott TW, et al. Global spread of dengue virus types: mapping the 70 year history. Trends Microbiol 2014; 22: 138–46.
- 62 Case A, Deaton A. Mortality and morbidity in the 21st century. Brook Pap Econ Act 2017. https://www.brookings.edu/wp-content/ uploads/2017/03/6\_casedeaton.pdf (accessed Sept 1, 2017). 23–24. https://www.brookings.edu/wp-content/uploads/2017/03/6\_ casedeaton.pd
- 63 Murray CJ, Lopez AD, Black R, et al. Population Health Metrics Research Consortium gold standard verbal autopsy validation study: design, implementation, and development of analysis datasets. Popul Health Metr 2011; 9: 27.
- 64 Lopez AD, Setel PW. Better health intelligence: a new era for civil registration and vital statistics? BMC Med 2015; 13: 73.
- Delnord M, Hindori-Mohangoo A, Smith L, et al. Variations in very preterm birth rates in 30 high-income countries: are valid international comparisons possible using routine data? BJOG 2017; 124: 785–94.
- 66 Roth GA, Johnson C, Abajobir A, et al. Global, Regional, and National Burden of Cardiovascular Diseases for 10 Causes, 1990 to 2015. J Am Coll Cardiol 2017; 70: 1–25.
- 67 Golding N, Burstein R, Longbottom J, et al. Mapping under-5 and neonatal mortality in Africa, 2000–15: a baseline analysis for the Sustainable Development Goals. *Lancet* 2017; DOI:S0140-6736(17)31758-0 (in press).
- 68 Lozano R, Lopez AD, Atkinson C, Naghavi M, Flaxman AD, Murray CJ. Performance of physician-certified verbal autopsies: multisite validation study using clinical diagnostic gold standards. Popul Health Metr 2011; 9: 32.